Half yearly Compliance report of Enviro...



↓ Download





Half yearly Compliance report of Environment and CRZ Clearance for Phase III of Adani Pet

OY

Om Prakash Yadav

Wed 11/25/2020 2:22 PM

To: rowz.bpl-mef@nic.in

Cc: bharuchgpcb@yahoo.com; westzonecpcb@yahoo.com; chairman-gpcb@gujarat.gov.in; gpcb-bha@gujarat.gov.in; me

EC & CRZ Compliance Report...

7 MB



Logistics

Letter No.: APPPL-EHS/MOEF RO/EC Comp (III)

Date: 25.11.2020

The Deputy Director General of Forests (C),

Ministry of Environment, Forest and Climate Change,

Regional Office (WZ),

E-5, Kendriya Paryavaran Bhawan, E-5 Arera Colony, Link Road-3,

Ravishankar Nagar, Bhopal - 462016 (M.P.)

Email rowz bpl-mef@nic.in

Dear Sir,

Sub.:- Six Monthly Compliance Report of Environment and CRZ Clearance for the period from April, 2020 to

Ref.:- 1) Environmental and CRZ Clearances granted to M/s. Adam Petronet (Dahej) Port Pvt Ltd for Phase-III vide letter dated 14/1c/2016 bearing F. No.: 11-37/2007-IA-III.

2) CRZ Clearance / Recommendation issued by Department of Environment & Forest, GoG for Phase-III vide letter dated 14/03/2016 bearing No.: ENV-10-2015-171-E.

Please find enclosed herewith point wise compliance report of conditions stipulated in the above referred letters.

¢.

Thanking you,

Yours Faithfully,

For M/s Adani Petronet (Dahej) Port Pvt. Ltd.

pleume ((Authorized Signatory)

Copy to:

1. The Director (Monitoring-IA Division), Ministry of Environment, Forest & Climate Change, Indira Paryavaran Bhawan, Jor Bagh Road, New Delhi-110 003.

The Director, Forest and Environment Department, Block-14, 8th Floor, Sachivalaya, Gandhinagar, Gujarat-

The Zonal Officer, Central Pollution Control Board, Zonal Office Vadodra, Parivesh Bhawan, Opposite VMC Ward office No. 10, Subhanpura, Vadodra-390 023

The Chairman, Gujarat Polution Control Board, Parvayaran Bhawan, Sector-20A, Gandhinagar-382010

Integrated Regional Office, Gandhinagar, Gujarat

एकीकृत क्षेत्रीय कार्यालय The Regional Officer, Gujarat Pollution Control Board, Bharuch (Gujarat) Ended Regional Office

पर्यावरणः वन एवं जलवाय पास्त्रीम् मन्यालयः, Ministry of Environment orest & Change, ्रभारत सरकार, भोपाल

Adeni Petronet (Dahej) Port Pvt Ltd Ar & PO Lashigani Tatuka Vagra, Via Dehei Bhanuch 392 130 C/N: U630129J2003PTC041919

7el +91 2641 285002 +91 2641 285019 info@adani.com www.adaniports.com



Ports and Logistics

Letter No.: APPPL-EHS/MOEF RO/EC Comp (III)

Date: 25.11.2020

To

The Deputy Director General of Forests (C),
Ministry of Environment, Forest and Climate Change,
Regional Office (WZ),
E-5, Kendriya Paryavaran Bhawan, E-5 Arera Colony, Link Road-3,
Ravishankar Nagar, Bhopal – 462016 (M.P.)
Email: rowz.bpl-mef@nic.in

Dear Sir,

Sub.:- Six Monthly Compliance Report of Environment and CRZ Clearance for the period from **April, 2020 to**September, 2020

Ref.:- 1) Environmental and CRZ Clearances granted to M/s. Adani Petronet (Dahej) Port Pvt Ltd for Phase-III vide letter dated 14/10/2016 bearing F. No.: 11-37/2007-IA-III.

2) CRZ Clearance / Recommendation issued by Department of Environment & Forest, GoG for **Phase-III** vide letter dated 14/03/2016 bearing No.: ENV-10-2015-171-E.

Please find enclosed herewith point wise compliance report of conditions stipulated in the above referred letters.

Thanking you,

Yours Faithfully,

Decemb

For M/s Adani Petronet (Dahej) Port Pvt. Ltd.

(Authorized Signatory)

Copy to:

- 1. The Director (Monitoring-IA Division), Ministry of Environment, Forest & Climate Change, Indira Paryavaran Bhawan, Jor Bagh Road, New Delhi-110 003.
- 2. The Director, Forest and Environment Department, Block-14, 8th Floor, Sachivalaya, Gandhinagar, Gujarat-382 010.
- 3. The Zonal Officer, Central Pollution Control Board, Zonal Office Vadodra, Parivesh Bhawan, Opposite VMC Ward office No. 10, Subhanpura, Vadodra-390 023.
- 4. The Chairman, Gujarat Pollution Control Board, Parvayaran Bhawan, Sector-10A, Gandhinagar-382010 (Gujarat).
- 5. Integrated Regional Office, Gandhinagar, Gujarat
- 6. The Regional Officer, Gujarat Pollution Control Board, Bharuch (Gujarat).

Adani Petronet (Dahej) Port Pvt Ltd At & PO Lakhigam Taluka Vagra, Via Dahej Bharuch 392 130 Gujarat, India CIN: U63012GJ2003PTC041919

Tel +91 2641 285002 +91 2641 285019 info@adani.com www.adaniports.com

Adani Petronet (Dahej) Port Private Limited

From: April, 2020 To : Sept., 2020

SIX MONTHLY COMPLIANCE REPORT OF ENVIRONMENT & CRZ CLEARANCE PHASE – III

FOR

DEVELOPMENT OF SOLID CARGO PORT TERMINAL

AT

DAHEJ, DISTRICT: BHARUCH, GUJARAT

(FOR THE PERIOD: APRIL, 2020 TO SEPTEMBER, 2020)

BY

M/s. Adani Petronet (Dahej) Port Private Limited Village Lakhigam, Taluk Vagra, Bharuch District, Pin Code 392130, Gujarat



Adani Petronet (Dahej) Port Private Limited

From: April, 2020 To : Sept., 2020

LIST OF APPENDIXES

S. No	Details
1	Environmental and CRZ Clearances for Phase-III issue by MOEF&CC vide letter
	dated 14/10/2016 bearing F. No.: 11-37/2007-IA-III
2	CRZ Clearance / Recommendation issued by Department of Environment &
	Forest, GoG for Phase-III vide letter dated 14/03/2016 bearing No.: ENV-10-
	2015-171-E



Adani Petronet (Dahej) Port Private Limited

From: April, 2020 To : Sept., 2020

Sr. no.	rgo Port Terminal Phase – III Conditions	Status/Action taken
(i)	'Consent for Establish' shall be obtained from State Pollution Control Board under the Air (Prevention and Control of Pollution) Act, 1981 and the Water (Prevention and Control of Pollution) Act, 1974.	Complied. Consent for establish was obtained from Gujarat Pollution Control Board vide no 71696 dated 08.09.2015, valid up to 07.07.2020. Copy of Consent to Establish was submitted along with half-yearly compliance report vide letter no. APPPL-EHS/MOEF RO/EC Comp (III), dated 28.11.2017. Application for Validity extension of Consent to establish has been submitted to GPCB, application No. 183932 same is under process at present.
(ii)	Construction activity shall be carried out strictly according to the provisions of CRZ Notification, 2011. No construction work other than those permitted in Coastal Regulation Zone Notification shall be carried out in Coastal Regulation Zone area.	 Complied. All the construction activities are being carried out as per the provisions of CRZ notification 2011 and EIA notification 2006. No construction work other than those permitted in Coastal Regulation Zone Notification has been carried out in Coastal Regulation Zone area.
(iii)	The Project proponent shall ensure that there shall be no damage to the existing mangroves patches near site and also ensure the free flow of water to avoid damage to the mangroves.	Being Complied There is no damage to Mangrove due to project activity. Free flow to the mangroves near the project area is maintained.
(iv)	The Project proponent shall ensure that no creeks or rivers are blocked due to any activities at the project site and free flow of water is maintained.	Complied. No creeks are blocked due to project activity.
(v)	Shoreline should not be disturbed due to dumping. Periodical study on shore line changes shall be conducted and mitigation carried out, if necessary. The details shall be submitted along with the six monthly monitoring reports.	 Complying with. Reclamation of the area is being done as per the approval received. There is no dumping of any material outside the project area towards the shore. National Institute of Ocean Technology, Chennai has carried out study on shoreline changes in the vicinity of Dahej Port. The results of shoreline change analysis using high resolution satellite images since 2011 deposition along the northern sector, erosion along southern sector and almost stable along the southeastern sector. The seasonal and yearly shoreline changes

Sr. no.	Conditions	Status/Action taken
		 indicates the dynamic nature of the coastline. Report of shoreline change analysis was submitted along with half yearly compliance report vide letter no. APPPLEHS/MOEF RO/EC Comp (III) dated 23.11.2019. No marine construction activities are carried out on marine front after September, 2019.
(vi)	The commitments made during the Public Hearing and recorded in the Minutes shall be complied with letter and spirit. A hard copy of the action taken shall be submitted to the Ministry.	Complied. All the commitments made during the public hearing have been complied with. An action taken report is enclosed as Annexure 1 .
(vii)	All the conditions stipulated in the earlier Clearance including the recommendations of Environment Management Plan, Disaster management Plan shall be strictly complied with.	 Being Complied All conditions stipulated in the EC and CRZ clearances are being complied with. A separate six monthly compliance report is being submitted to MoEF&CC and other authorities. All the recommendations and suggestions given by NIO, M/s Cholamandalam in the EIA are being complied. Copy of the status of EMP recommendations is enclosed as Annexure 4. APDPPL has a well-defined DMP and regular mock drills are being conducted. DMP is also reviewed at regular interval. Last Mock drill was conducted on 29.09.2020. Last revision in the DMP was done on 01.05.2020.
(viii)	The material for reclamation shall be sourced only through Government approved quarry. The quarried material shall be free from all kinds of contamination and high organic carbon contents. The same should be tested prior to reclamation.	Being Complied All the material for reclamation is procured through approved agency. It has been ensured that Material used for reclamation is free from high organic carbon contents.
(ix)	The coal shall be stored only in designated stock yard with dust control measures viz. wind screen of height at least 2 m above the coal stock, made of fabric/HDPE, water sprinkler arrangement, green belt of at least three layers of suitable trees and	Being Complied Coal being stored at designated stock yard with dust control measures viz. wind screen made of steel of height at least 2 m above the coal stock, water sprinkler arrangement, green belt of suitable trees and scrubs.

Sr. no.	Conditions	Status/Action taken
	scrubs.	
(x)	The coal from the ships shall be conveyed through closed conveyor to the coal stock yard. The conveyor shall be seamless without joints/transfer points.	Noted for Compliance. Mechanization of South Berth is yet to be implemented. After project completion coal will be transported through closed conveyor to the coal stock yard. The alignment of the conveyer will be based on the engineering requirement to meet the objectives.
(xi)	The dust from the roads shall be periodically cleaned and dust suppression by water spray be carried out.	Being Complied Regular cleaning of roads is being carried out with the help of two high vacuum road sweeping machine. Regular water sprinkling is carried out by two mobile water tankers.
(xii)	The mangrove plantation of 50 ha shall be under taken in consultation with Gujarat Ecology Commission / State Forest Department.	Complied. The mangrove plantation of 50 ha has been completed at Village Devjagan, Jambusar taluka in consultation with M/s. Saline Area Vitalization Enterprise Limited (SAVE). Report of 50 ha Mangrove Plantation was submitted along with half yearly compliance report vide letter no. APPPL-EHS/MOEF RO/EC Comp (III) dated 29/05/2019.
(xiii)	Cargo shall be unloaded directly into hopper from the ship and transported to the stack yards through closed conveyor system only. Inbuilt dust suppression systems shall be provided at hoppers and all the transfer points / storage yards. Cargo shall not be unloaded directly onto the berth. Water meters shall be provided at different locations to record the consumption of water used for dust suppression and daily log shall be maintained.	 At mechanized berth of APDPPL, cargo is handled through conveyor system. Material handling system is equipped with Dry Fog Dust Suppression System. Coal storage yard is equipped with dust suppression system. After mechanization of south berth, desired pollution control measures shall made as a part of material handling system.
(xiv)	Disposal sites for excavated material should be so designed that the revised land use after dumping and changes in the land use pattern do not interfere with the natural drainage	Being Complied All the construction activities are as per the approval received under CRZ notification 2011 and EIA notification 2006. During Project (Phase III) implementation, it will be ensured that there shall not be any interference with the natural drainage of the area.
(XV)	The ground water shall not be tapped within the CRZ areas by the PP to meet with the water requirement in any case.	Complied. Ground water is not tapped in CRZ area for the project. Water requirement is being met through GIDC water supply.
(xvi)	Necessary arrangements for the treatment	Complied.

Sr. no.	argo Port Terminal Phase – III Conditions	Status/Action taken
	of the effluents and solid wastes must be made and it must be ensured that they conform to the standards laid down by the competent authorities including the Central or State Pollution Control Board and under the Environment (Protection) Act, 1986.	 Domestic effluent is being treated in STPs. The treated water confirming to the norms is being used for horticulture purpose. The monitoring results of the treated wastewater from STP for the period from April, 2020 to September, 2020 are enclosed as Annexure –3F. APDPPL regularly submits report to State Pollution Control Board.
(xvii)	All the operational areas will be connected with the network of liquid waste collection corridor comprising of storm water, oily waste and sewage collection pipelines.	Complied. There is no liquid effluent generation during construction and operation of project. Separate storm water drain network have been provided. Domestic effluent is being transported from generation point to STP in close type Gully Men vehicle. Dedicated Hazardous waste storage area has provided for collection and storage of Hazardous waste.
(xviii)	Marine ecology shall be monitored regularly also in terms of sea weeds, sea grasses, mudflats, sand dunes, fisheries, echinoderms, shrimps, turtles, corals, coastal vegetation, mangroves and other marine biodiversity components as part of the management plan.	Complied. Marine ecology is being monitored through NABL accredited & MoEF&CC recognized laboratory M/s Pollucon Laboratories, Surat. Reports show that there are no significant changes in the marine ecology indicators. Reports for the period of April, 2020 to September, 2020 are enclosed as Annexure 3C and 3D.
(xix)	The marine ecology management plan being drawn up with regards to the environmental impacts of natural disasters, oil spills and other wastes, dredging and dumping on marine ecology (all micro, macro and mega biotic components) shall be scrupulously implemented. It shall be ensured that the marine ecology in the area of influence is not adversely affected.	 Being Complied No waste or dredged material is dumped so as to disturb the marine ecology Marine ecology is being monitored through NABL accredited & MoEF&CC recognized laboratory M/s Pollucon Laboratories, Surat. Reports show that there are no significant changes in the marine ecology indicators. Reports for the period of April, 2020 to September, 2020 are enclosed as Annexure 3C and 3D.
(xx)	Marine ecology shall be monitored regularly also in terms of all micro, macro and mega floral and faunal components of marine biodiversity.	Complied. Marine ecology is being monitored through M/s Pollucon Laboratories, a NABL accredited and MoEF&CC recognised laboratory. Reports show that there are no significant changes in the marine ecology indicators. Reports for the period of April, 2020 to September, 2020 are enclosed as Annexure 3C and 3D.

Sr. no.	rgo Port Terminal Phase – III Conditions	Status/Action taken
(xxi)	Measures should be taken to contain, control and recover the accidental spills of fuel and cargo handle.	 Complied. APDPPL is having well established Oil Spill Contingency Plan. There is no Oil spill reported during the period of April, 2020 to September, 2020 Periodic Mock drills are conducted. Latest mock drill was conducted on 29.09.2020.
(xxii)	All the mitigation measures submitted in the EIA report shall be prepared in a matrix format and the compliance for each mitigation plan shall be submitted to the RO, MoEF&CC along with half yearly compliance report.	Being Complied All the recommendations and suggestions given by NIO, M/s Cholamandalam in the EIA are being complied. Copy of the status of EMP recommendations is enclosed as Annexure 4.
(xxiii)	Ships/barges/vessels shall not be allowed to release any oily bilge waste or ballast water in the sea. Any effluents from the Jetty which have leachable characteristics shall be segregated and recycled/ disposed as per SPCB guidelines. Ships/vessels calling at the jetty shall not dump waste/bilge water during the berthing period.	Being Complied There is no discharge of oily bilge waste or ballast water in the sea within port limit. APDPPL is not accepting any kind of Hazardous Waste from ships/vessels.
(xxiv)	Location of DG sets and other emission generating equipment shall be decided keeping in view the predominant wind direction so that emissions do not effect nearby residential areas. Installation and operation of DG sets shall comply with the guidelines of CPCB.	 Complied. DG sets are installed as per the approval. Periodic Monitoring of DG set Stack emission & noise is being carried out M/s Pollucon Laboratories, a NABL accredited and MoEF&CC recognised laboratory. Test reports of emission from DG sets are enclosed as Annexure 3H.
(xxv)	All the mechanized handling systems and other associated equipment's such as hoppers, belt conveyors, stacker cum reclaimers shall have integrated dust suppression systems. Dust suppression systems shall be provided at all transfer point.	 Being Complied At APDPPL, on mechanize berth cargo is handled through conveyor system. Material handling system is equipped with Dry Fog Dust Suppression System. Coal storage yard is equipped with dust suppression system. After mechanization of south berth, desired pollution control measures shall be made as a part of material handling system.
(xxvi)	No product other than permitted under the CRZ Notification, 2011 shall be stored in the CRZ area.	Complied. APDPPL is handling dry cargo mainly coal and other bulk cargos at designated storage areas

Sr. no.	rgo Port Terminal Phase – III Conditions	Status/Action taken
31.110.	Conditions	as per approval & CRZ notification 2011.
(xxvii)	The quality of treated effluents, solid wastes, emissions and noise levels and the like, from the project area must conform to the standards laid down by the competent authorities including the Central or State Pollution Control Board and under the Environment (Protection) Act, 1986.	Complied. The quality of treated effluents, solid wastes, emissions and noise levels is being monitored through M/s Pollucon Laboratories, a NABL accredited and MoEF recognised laboratory. Monitoring Reports for the period of April, 2020 to September, 2020 is enclosed as Annexure 3. Disruption in monthly environment monitoring due to COVID-19 in month of April, 2020 to May, 2020. Same was informed to MoEF&CC vide letter No. APDPPL dated 23.04.2020. Copy of Intimation mail attached as Annexure-11
(xxviii)	All the mitigation measures suggested in the EIA report and the marine environment study of CWPRS, Pune shall be implemented. The compliance for each of these measures shall be submitted to concerned SPCB and R.O. of this Ministry along with six monthly compliance reports.	Being Complied All the recommendations and suggestions given by NIO, M/s Cholamandalam in the EIA are being complied. Copy of the status of EMP recommendations is enclosed as Annexure 4
(xxix)	It shall be ensured by the Project Proponent that the activities does not cause disturbance to the fishing activity, movements of fishing boats and destruction to mangroves during the construction and operation phase.	Complied. There is no commercial fishing in the area. Free access to the "Pagadiya" fishermen is available. There is no impact on fishermen livelihood due to project activity.
(xxx)	The Project Proponent shall take up and earmark adequate fund for socio-economic development and welfare measures as proposed under the CSR Programme. This shall be taken up on priority.	Complied. The CSR activities are executed at group level by Adani Foundation. Adani Foundation is taking care of Social-economic establishment activities and details of the same for the period of April, 2020 to September, 2020 is attached as Annexure – 2.
(xxxi)	The project proponent shall set up separate environmental management cell for effective implementation of the stipulated environmental safeguards under the supervision of a Senior Executive.	Complied. APDPPL has a well structured Environment Management Cell, staffed with qualified manpower for implementation of the Environment Management Plan. Detail of the Environment cell is enclosed as Annexure – 7.

Conditions	Status/Action taken
management plan shall be included in the budget and this shall not be diverted for any other purposes.	Separate budget is allocated for Environmental Management. Key components of environment budget are environmental Monitoring, STP's (Operations and Maintenance), Closed Conveyor System Maintenance etc. The allocation of budget for the FY 2020-21 was approx. Rs. 365.24lacs. Details of the environmental budget and expenditure during compliance period from April, 2020 to -September, 2020 is enclosed as Annexure – 6.
The proponent shall abide by all the commitments and recommendations made in the EIA/EMP report so also during their presentation to the EAC.	Being Complied All the recommendations and suggestions given by NIO, M/s Cholamandalam in the EIA are being complied. Copy of the status of EMP recommendations is enclosed as Annexure – 4.
Company shall prepare operating manual in respect of all activities. It shall cover all safety & environment related issues and system, measures to be taken for protection. One set of environmental manual shall be made available at the project site. Awareness shall be created at each level of the management. All the schedules and results of environmental monitoring shall be available at the project site office.	 APDPPL has prepared operating manual for all activities and is certified for ISO 14001: 2015, ISO 9001: 2015 and ISO 45001:2018. Copy of certificate of ISO is enclosed as Annexure-9 Complete set of operating manual is available at site. Regular awareness sessions are organized for each level of employee as per the training need identification (TNI) done by HR department. All the schedules and results of environmental monitoring are available at EHS department at project site.
Corporate Social Responsibility: a. The Company shall have a well laid down Environment Policy approved by the Board of Directors. b. The Environment Policy shall prescribe for standard operating process/procedures to bring into focus any infringements/ deviation/violation of the environmental or forest norms/ conditions. c. The hierarchical system or	 Being Complied Company has an Environment Policy. All the requirements mention in the condition are being met through Environment Management System (ISO 14001:2015). The hierarchical system or Administrative Order of the company to deal with environmental issues and for ensuring compliance with the environmental clearance conditions (Environment Cell Organogram) is
	management plan shall be included in the budget and this shall not be diverted for any other purposes. The proponent shall abide by all the commitments and recommendations made in the EIA/EMP report so also during their presentation to the EAC. Company shall prepare operating manual in respect of all activities. It shall cover all safety & environment related issues and system, measures to be taken for protection. One set of environmental manual shall be made available at the project site. Awareness shall be created at each level of the management. All the schedules and results of environmental monitoring shall be available at the project site office. Corporate Social Responsibility: a. The Company shall have a well laid down Environment Policy approved by the Board of Directors. b. The Environment Policy shall prescribe for standard operating process/procedures to bring into focus any infringements/ deviation/violation of the environmental or forest norms/ conditions.

Multi Ca	rgo Port Terminal Phase – III	ent and CRZ Clearance for the development of
Sr. no.	Conditions	Status/Action taken
	 environmental clearance conditions shall be furnished. d. To have proper checks and balances, the company shall have a well laid down system of reporting of noncompliances/ violations of environmental norms to the Board of Directors of the company and/or shareholders or stakeholders at large. 	committee-comprising of various heads of departments and chaired by site head. This review committee meets once in six month to review and monitor EHS performance of the site. All action items are being recorded and implemented.
B. G	eneral Conditions.	
İ	Appropriate measures must be taken while undertaking digging activities to avoid any likely degradation of water quality.	Being Complied No digging activities carried out during the compliance period. Digging activities were done only for piling and foundation works of structures. Appropriate measures are being taken during such activities. Two Piezometers have been installed at different locations inside port. Regular monitoring of ground water level & quality is being done through M/s Pollucon Laboratories, a NABL accredited and MoEF&CC recognised laboratory. Copies of reports are enclosed as Annexure 3B. Disruption in monthly environment monitoring due to COVID-19 in month of April, 2020 to May, 2020. Same was informed to MoEF&CC vide letter No. APDPPL dated 23.04.2020. Copy of Intimation mail attached as Annexure-11
ii	Full support shall be extended to the officers of this Ministry/ Regional Office at Bhopal by the project proponent during inspection of the project for monitoring purposes by furnishing full details and action plan including action taken reports in respect of mitigation measures and other environmental protection activities.	 APDPPL is regularly submitting six monthly compliance reports which comprises of Compliance to the conditions stipulated in Environment and CRZ clearance, environment monitoring reports etc. Whenever any authorities such as MoEF&CC, GPCB and GMB etc. visit the APDPPL full support is extended and APDPPL provides all additional information seek by them during the inspection. Latest visit of Gujarat Pollution Control Board was on 08.10.2020.
iii	A six-Monthly monitoring report shall need to be submitted by the project proponents to the Regional Office of this Ministry at	Noted and Complied. APDPPL is regularly submitting six monthly

Sr. no.	Conditions	Status/Action taken
	Bhopal regarding the implementation of the stipulated conditions.	compliance reports which comprises of compliance to the conditions stipulated in Environment and CRZ clearance, environment monitoring reports and EMP Status etc. and Last submission was on done vide letter No. APPPL-EHS/MOEF RO/EC Comp (III) dated 20.05.2020.
iv	Ministry of Environment, Forest and Climate Change or any other competent authority may stipulate any additional conditions or modify the existing ones, if necessary in the interest of environment and the same shall be complied with	Noted and Agreed.
V	The Ministry reserves the right to revoke this clearance if any of the conditions stipulated are not complied with the satisfaction of the Ministry.	Noted & Agreed.
Vİ	In the event of a change in project profile or change in the implementation agency, a fresh reference shall be made to the Ministry of Environment, Forest and Climate Change.	Complied There is no change in the implementation of project profile/agency.
vii	The project proponents shall inform the Regional Office as well as the Ministry, the date of financial closure and final approval of the project by the concerned authorities and the date of start of land development work.	 Financial closure date for the project is 29/10/2014. Consent to Establish from Gujarat Pollution Control Board is obtained on 08/09/2015, valid up to 07.07.2020. Applied for Validity extension of Consent to establish application No. 183932 under process. Start of land development (23 Ha. reclamation) work 17.10.2017.
viii	A copy of the clearance letter shall be marked to concerned Panchayat/local NGO, if any, from whom any suggestion/ representation has been made received while processing the proposal.	Complied Copy of the clearance letter is submitted to concern Panchayat/ local NGO by hand and by register speed post. Copy of the acknowledgement and receipt of speed post were submitted along with half-yearly compliance report vide letter no. APPPL-EHS/MOEF RO/EC Comp (III), dated 28.11.2017.
ix	A copy of the environmental clearance letter shall also be displayed on the website of the concerned State Pollution	Complied This condition does not belong the project proponent, however, APDPPL has submitted

Sr. no.	rgo Port Terminal Phase – III Conditions	Status/Action taken
11	Control Board. The EC letter shall also be displayed at the Regional Office, District Industries centre and Collector's Office/ Tehsildar's office for 30 days These stipulations would be enforced	request letter along with a copy of environment clearance letter for display to Gujarat Pollution Control Board, District Industries Centre and Collector's Office vide letter dated 27.10.2016. Noted & Agreed
	among others under the provisions of Water (Prevention and Control of Pollution) Act 1974, the Air (Prevention and Control of Pollution) Act 1981, the Environment (Protection) Act, 1986, the Public Liability (Insurance) Act, 1991 and EIA Notification 1994, including the amendments and rules made thereafter.	
12	All other statutory clearances such as the approvals for storage of diesel from Chief Controller of Explosives, Fire Department, Civil Aviation Department, Forest Conservation Act, 1980 and Wildlife (Protection) Act, 1972 etc. shall be obtained, as applicable by project proponents from the respective competent authorities.	 For storage of HSD approval has been taken from PESO vide letter no P/WC/GJ/14/3668(P221616) and valid up to 31.12.2022. Copy of HSD license enclosed as Annexure-10 Forest clearance has been taken for 38 ha of land (Phase II) vide letter no A-1006(10-9)SF-76-K dated 1st July 2008 from DOEF. Clarence from MOEF was obtained vide letter no 6-GJC060/2006-BHO/1508 dated 16th June 2008. Fire NOC: Not Applicable. Civil Aviation: Not Applicable. Permission under Wildlife (Protection) Act, 1972: Not Applicable.
13	The project proponent shall advertise in at least two local Newspapers widely circulated in the region, one of which shall be in the vernacular language informing that the project has been accorded Environmental and CRZ Clearance and copies of clearance letters are available with the State Pollution Control Board and may also be seen on the website of the Ministry of Environment, Forest and Climate Change at http://www.envfor.nic.in. The advertisement should be made within Seven days from the date of receipt of the Clearance letter and a copy of the same should be forwarded to the Regional office	 Environment clearance letter is publish in "Indian Express" and "Gujarat Guardian" newspapers on dated 25th October 2016 which is within 7 days of from the date of the receipt of clearance letter. Copy of advertisement has been submitted to Regional Office MOEF on 28th October 2016 vide letter no APDPPL/MOEF-RO/01/2016. Copy of the same was submitted along with half-yearly compliance report vide letter no. APPPL-EHS/MOEF RO/EC Comp (III), dated 28.11.2017.

Sr. no.	Conditions	Status/Action taken
	of this Ministry at Bhopal.	
14	This Clearance is subject to final order of the Hon'ble Supreme Court of India in the matter of Goa Foundation Vs Union of India in Writ Petition (Civil) No.460 of 2004 as may be applicable to this project.	Noted.
15	Status of compliance to the various stipulated environmental conditions and environmental safeguards will be uploaded by the project proponent in its website.	Complied. The status of environment clearance conditions is available on company website that i.e. www.adaniports.com/ports-downloads
16	Any appeal against this Clearance shall lie with the National 18 Tribunal, if preferred, within a period of 30 days as prescribed under Section 16 of The National Green Tribunal, Act, 2010.	Noted.
17	A copy of the clearance letter shall be sent by the proponent to concerned Panchayat, Zilla Parisad/Municipal Corporation, Urban Local Body and the Local NGO, if any, from whom suggestions/representations, if any, were received while processing the proposal. The clearance letter shall also be put on the website of the company by the proponent.	Complied Copy of the clearance letter is submitted to concerned Panchayat, Zila Parisad, local body and the local NGO by hand and registers speed post. Copy of the acknowledgement and receipt of speed post was submitted along with half-yearly compliance report vide letter no. APPPL-EHS/MOEF RO/EC Comp (III), dated 28.11.2017.Copy of environment clearance is also available on company website i.e. www.adaniports.com/ports-downloads
18	The proponent shall upload the status of compliance of the stipulated EC conditions, including results of monitored data on their website and shall update the same periodically. It shall simultaneously be sent to the Regional Office of MoEFCC, the respective Zonal Office of CPCB and the SPCB.	
19	The environmental statement for each financial year ending 31st March in Form-V as is mandated to be submitted by the project proponent to the concerned State Pollution Control Board as prescribed under the Environment (Protection) Rules, 1986, as amended subsequently, shall also be put on the website of the	 Environment statement regularly being submitted to Gujarat Pollution Control Board. Last report was submitted dated 26.05.2020. Copy of report is also available on company website i.e. www.adaniports.com/ports-downloads Same has been sent by email to RO, GPCB,

	Part A: Six monthly Compliance report for Environment and CRZ Clearance for the development of Multi Cargo Port Terminal Phase – III					
Sr. no.	Conditions	Status/Action taken				
	company along with the status of compliance of EC conditions and shall also be sent to the respective Regional Offices of MoEFCC by email.	Bharuch, MS, GPCB(Gandhinagar) Regional office, Bhopal, MoEF & CC on 20.05.2020.				



Adani Petronet (Dahej) Port Private Limited

From: April, 2020 To : Sept., 2020

Sr. no.	Conditions	Status/Action taken
1	The provisions of the CRZ Notification of 2011 shall be strictly adhered to by M/s APDPPL. No activity in contradiction to the provisions of the CRZ Notification shall be carried out by M/s APDPPL	 Complied. All the construction activities are being carried out as per the provisions of CRZ notification 2011 and EIA notification 2006. No activity or work other than those permitted in Coastal Regulation Zone Notification has been carried out in Coastal Regulation Zone area.
2	The APDPPL shall ensure that there shall not be any blockage of creek and free flow of water is maintained	Complied. No creeks are blocked due to project activity.
3	The APDPPL shall have to comply with the agreement made by them with GACL regarding re-routing of the pipeline of GACL and M/s APDPPL shall have to borne the cost as per agreement.	Complied. Re-routing of the pipeline of GACL has been completed and all expenditure has been borne by APDPPL.
4	The APDPPL shall not construct any storage facilities for material/chemicals in the CRZ area except for those permissible as per Annexure – II of the CRZ Notification -2011. Also for other Hazardous chemical, outside CRZ areas, the APDPPL shall have to consult SDMA for Disaster Management Plan.	 APDPPL is handling dry cargo mainly coal and other bulk cargos at designated storage areas as per approval & CRZ notification 2011. APDPPL has a well-defined DMP and regular mock drills are being conducted. DMP is also reviewed at regular interval Last Mock drill was conducted on 23.04.2020. Last revision in the DMP was done on 01.05.2020.
5	All necessary permission from different Government Departments / agencies shall be obtained by M/s APDPPL before commencing the activities.	 Complied Consent to establish has already been obtained vide GPCB/BRCH-B/CCA-06(6)/ID 31664/326835 dated 08/09/2015.valid up to 07.07.2020. Applied for Validity extension of Consent to establish application No. 183932 under process. For storage of HSD approval has been taken from PESO vide letter no P/WC/GJ/14/3668(P221616) and valid up to 31.12.2022. Clarence from MOEF was obtained vide letter no 6-GJC060/2006-BHO/1508 dated 16th June 2008.
6	The APDPPL shall ensure that there shall be no damage to the existing mangrove patches near the site and also ensure the free flow of water to avoid damage to the mangrove.	Complied There is no damage to Mangrove due to project activity. Free flow to the mangroves near the jetty approach is maintained.

Sr. no.	ort Terminal Phase – III Conditions	Status/Action taken
7	All the recommendation and suggestions given by Cholamanadalam MS Risk Services Limited, Chennai in their Environment Impact Assessment reports for conservation / protection and betterment of environment shall be implemented strictly by M/s APDPPL.	Being Compiled All the recommendations and suggestions given by NIO, M/s Cholamandalam in the EIA are being complied. Copy of the status of EMP recommendations is enclosed as Annexure 4.
8	The construction and operational shall be carried out in such a way that there is no negative impact on mangroves, if any, and other important coastal/ marine habitats. The construction activities shall be carried out only under the guidance / supervision of the reputed institute/ organization.	 Being Complied Construction and operation activities are being done in such a way that there is no impact on the mangroves. Free access to the "Pagadiya" fishermen is available. There is no impact on fishermen livelihood due to project activity. Gujarat Marine Board is regularly monitoring the project progress.
9	The construction debris and/or any other type of waste shall not be disposed of into the sea, creek or in the CRZ areas. The debris shall be removed from the construction site immediately after the construction is over.	 Complied No debris or other construction waste is being disposed into the sea, creek or in CRZ areas. Reclamation of the area is being done as per the approval received.
10	The construction camps shall be located outside the CRZ area and the construction labour shall be provided with the necessary amenities, including sanitation, water supply and fuel and it shall be ensured that the environmental conditions are not deteriorated by the construction labours.	Complied No labour camps are located in Coastal Regulation Zone area. Labours are managed through contractors and they are from surrounding villages and have been provided residential facilities in the surrounding villages.
11	M/s APDPPL shall prepare and regularly update the local oil spill contingency and Disaster Management Plan in consonance with the National Oil Spill and Disaster Contingency plan and shall submit the same to this Department after having it vetted through the Indian Coast Guard.	 Oil Spill Contingency Plan is submitted to Coast Guard, Gandhinagar for verification vide letter dated. 10/10/2012. APDPPL has a well-defined DMP and regular mock drills are being conducted. DMP is also reviewed at regular interval Last Mock drill was conducted on 26.10.2020. Last revision in the DMP was done on 01.05.2020.
12	M/s APDPPL shall bear the cost of the external agency that may be appointed by this Department for supervision /monitoring of proposed activities and the impact of the proposed activities.	Noted and shall be complied.
13	The jetty and most of the approach would be supported on piles allowing adequate flow of	Complied. Jetty approach is already operational. No new

Sr. no.	Conditions	Status/Action taken
	water without significant obstruction	jetty is proposed under the phase III development except the widening of rubble bund.
14	The ground water shall not be tapped within the CRZ areas by the APDPPL to meet the water requirement in any case.	Complied. Ground water is not tapped in CRZ area for the project. Water requirement is been met through GIDC water supply.
15	M/s APDPPL shall take up massive greenbelt development activities in consultation with Forest Department / GEER Foundation / Gujarat Ecology commission. A comprehensive plan for this purpose has to be submitted to the Forests and Environment Department.	Complying with. Green belt is being developed in an area of 19.40 ha including periphery of the project boundary. Detailed plan of the green belt development plan is enclosed as Annexure - 5 .
16	Mangrove plantation in 50 Ha. Shall be carried out in consultation with the Gujarat Ecology Commission/ Forest Department by M/s APDPPL within a period of two years from the date of issuance of the CRZ clearance by the MoEF&CC, GOI and an action plan in this regard shall be submitted to this Department along with satellite images and GPS readings with Latitudes and Longitudes.	Complied. The mangrove plantation of 50 ha has completed at Devjagan, Jambusar taluka in consultation with M/s. Saline Area Vitalization Enterprise Limited (SAVE). Report of 50 ha Mangrove Plantation was submitted along with half yearly compliance report vide letter no. APPPLEHS/MOEF RO/EC Comp (III) dated 29/05/2019.
17	The APDPPL shall have to take up bioshielding development programme in consultation with the Forests Department/ PCCF and an action plan in this regard shall have to be submitted to the MoEF&CC – GOI and this department.	Area identification for Bio shield project is done at Malpur and Isanpur village, Jambusar Taluka, Bharuch district is completed. M/s. Saline Area Vitalization Enterprise Limited (SAVE) is carrying out Bio Shield development programme in collaboration with local villagers. Some highlights of project are as below; Area to be developed: 20ha Width: 200, 200 mt. Longth: 1,000 mt.
		 Width: 200 – 300 mt. Length: 1,000 mt. (01 Km) Plants: Mangroves, Pilu (Salvadora, Unt Morad and local grass species Completion Period: 36 Months A mangrove nursery having 35150 saplings has been developed by SAVE in association with village women, these women will be executing the process of Bio shield right from plantation to gap filling and maintenance.

Sr. no.	Conditions	Status/Action taken
		 In the period from December- January, the sapling counting of the Nursery was done and is was found that 27110 Plants are living, which is around 77% survival In the period from June – July,2020 mangrove plants counting work done and it was found that 7430 plants are living Nursery formation completed and Pilu/Untmorad plantation work under process during compliance period. Final report will be submitted along with compliance on completion of Bio Shield development Programme
18	M/s APDPPL shall have to contribute	development Programme. Complied.
	financially for taking up the socio-economic upliftment activities in this region in consultation with the Forests and Environment Department and the District Collector / District Development Officer.	The CSR activities are executed at group level by Adani Foundation. Adani Foundation is taking care of Social-economic establishment activities and details of the same for the period of April, 2020 to September, 2020 is attached as Annexure – 2.
19	A separate budget shall be earmarked for environmental management and socio-economic activities including the green belt /mangrove plantation and details thereof shall be furnished to this department as well as the MoEF&CC, GOI. The details with respect to the expenditure from this budget head shall also be furnished alongwith the compliance report.	Complied. Separate budget is allocated for Environmental Management. Key components of environment budget are environmental Monitoring, STP's (Operations and Maintenance), Closed Conveyor System Maintenance and etc. The allocation of revenue budget for Environment Cell for the FY 2020-21 was approx. Rs. 365.24lacs. Details of the environmental budget and expenditure during compliance period from April, 2020 to September, 2020 is enclosed as Annexure – 6 .
20	A separate Environment Management Cell with qualified personnel shall be created for environmental monitoring and management during construction and operational phases of the project	Complied. APDPPL has a well structured Environment Management Cell, staffed with qualified manpower for implementation of the Environment Management Plan. Detail of the Environment cell is enclosed as Annexure – 7.
21	Environmental Audit report indicating the changes, if any, with respect to the baseline environment quality in the coastal and marine environment shall be submitted every year by M/s APDPPL to this Department as well as to the MoEF&CC, GOI.	 Being Complied The quality of ambient air, treated wastewater from STP, sea water and sediment, ground water and noise levels is being monitored through M/s Pollucon Laboratories, a NABL accredited agency. Monitoring Reports for the period of April, 2020 to September, 2020 is enclosed

Sr. no.	ort Terminal Phase – III Conditions	Status/Action taken
		 as Annexure 3. Report confirms that there is no significant change in the quality in comparison to base line (wherever available)
22	A six monthly report on compliance of the conditions mentioned in this letter shall have to be furnished by M/s APDPPL on a regular basis to this Department as well as to the Ministry of Environment, Forest and Climate Change, Government of India.	 Complying with. APDPPL is regularly submitting six monthly compliance reports which comprises of compliance to the conditions stipulated in Environment and CRZ clearance, environment monitoring reports, status of EMP etc. Last submission was done on vide letter No. APPPL-EHS/MOEF RO/EC Comp (III) Dated 20.05.2020.
23	Any other condition that may be stipulated by this Department / Ministry of Environment, Forest and Climate Change, Government of India from time to time for environmental protection / management purpose shall also have to be complied with by M/s APDPPL.	Noted and agreed to comply with Any other condition that may be stipulated by this Department / Ministry of Environment, Forest and Climate Change, Government of India from time to time for environmental protection.

<u>Annexure – 1</u> <u>Action taken on PH commitments</u>

Status of the action item of public consultation points

Sr. No.	Name of representative and address	Points Represented during Public Hearing	Answer given by representative of project proponent	Remark	Status of action Item as on 30/09/2020
1.	Shri Manaharbhai Gohil, President Jilla Panchayat Village: Lakhigam, Taluka: Vagra, District: Bharuch	 Participating the public hearing he said that, he has studied the EIA report which is misleading. Five notices have been issued to the unit by GPCB but the data presented in the presentation are really shocking. There is increase in noise pollution due to company. All the improvements made by the unit are only during last three months. Tyre washing of Vehicle is not carried out. Equipment's purchased for maintaining cleanliness is not used regularly and there is no proper implementation of instructions given by GPCB through the notices. Further he made following observations /suggestions: Company has not taken permission from village panchayat for installation of conveyor belt passing thorough the road. Transportation of coal through trucks should be stopped. Precautions should be taken to avoid fire in coal storage area. "Court Commission" should be appointed for evaluation of current 		After completing his representation, he immediately left the venue.	Reply sent on 18th March 2015 as he immediately left the venue. No further action is required. Copy already submitted to MoEF as a part of EIA Annexure -16.

Sr. No.	Name of representative and address	Points Represented during Public Hearing	Answer given by representative of project proponent	Remark	Status of action Item as on 30/09/2020
		environmental condition of the company. • Finally, he told that he does not agree with the report of the company and raised strong objection against the expansion project of the company. He also pointed out that in the past three people already died due cargo vehicles of the company.			
2.	Shri Pushkarsinh Rana, Village Dahej	He raised objection for selection of location for conducting Public Hearing and asked GPCB why Public Hearing is organized in Luvara village instead of Project site or Lakhigam itself and requested to appraise the site criteria for Public Hearing	 Project Proponent informed that the decision rights for selection of location for the Public Hearing are with GPCB and normally PH location is decided based on the Notification of EC of MoEF. 	Regional Officer, GPCB clarified that w.r.t. selection of location for public hearing, the words used in the EIA notification are "at the project site or in close proximity" with this	No further action required.
		He asked that how many pages are used in EIA report and in comparison how many pages are used in Executive summary.	 Representative of Project Proponent replied that EIA report is in three parts. EIA report included 268 pages, Annexures include 378 pages and appendix includes 264 pages making total report of 858 pages. Executive summary includes 25 pages. 	consideration as well as the availability of large ground area suitable for parking and accommodating as many people as possible, the Luvara village is selected as preferred location for public hearing as the same is 2 km away from the project site.	No further action required.
		He told that Executive Summary is of only 25 pages and that are very less as compared to pages of EIA report and it shows that company has hidden many	 Executive Summary is prepared as per the guidelines under EIA Notification. The more pages are due to various annexures. 	Dist. Collector has informed to Project Proponent to communicate the changes	After obtaining CRZ recommendatio ns from GCZMA vide their letter

Sr. No.	Name of representative and address	Points Represented during Public Hearing	Answer given by representative of project proponent	Remark	Status of action Item as on 30/09/2020
		information which is not acceptable to us. He also informed that this is a draft report only but the proponent never informing us whether clarifications are included in final EIA report or not? He asked the clarification whether project location is on land or in sea. Whether the land is allotted or not and who is owner of land?	 Project proponent informed that our port is functional and we have shown different components of the project in map. Two jetties in sea a trestle, rubble bund and back up area are already developed. Also, there is a railway yard for transportation of cargo. The expansion proposed for carrying out reclamation is falling in intertidal area and therefore that land do not have any survey number. We have asked for permission and reclamation will be carried out after permission from MOEF. 	made in the draft EIA while finalizing the EIA to the concern representative.	14th March 2016, we have informed the concerned person about final EIA report for the proposed project and the source of availability on the MoEF website vide letter dated 17.03.2016 . No further action is required.
		What is meaning of MOEF?	The Project Proponent replied that MOEF stands for Ministry of Forest and Environment, Government of India		No further action required.
		As per Sr. No.6 table no.1.1 of Executive habitation in the villages or big town in expansion area. What is the location of Summary there is no expansion project	The project proponent replied that there is no habitation in the inter tidal land, proposed for reclamation		It is verified. No changes done.

Sr. No.	Name of representative and address	Points Represented during Public Hearing	Answer given by representative of project proponent	Remark	Status of action Item as on 30/09/2020
		 As per Sr. No.14 of table no.1.2 of Executive Summary, it is shown that Birla Copper is located at a distance of two km in North direction and Hindalco is located at a distance of 5.1 km in the North East direction. So two different locations are shown which is one location only He pointed out that in your report Sabarmati pond is shown and asked where it is located and from where this information you have gathered? He further aggressively clarified that people 	 verification will be done for Hindalco and Birla Copper and necessary changes will be made if, any. The Project Proponent has shown Map prepared and published by Survey of India in 2007 which shows Sabarmati pond. As per the instruction of Dist. 	Dist. Collector informed the villagers to make to the point representation and also drew their attention that if, they make proper representation then and then only their concern will reach to the appropriate authorities and we are here for the	No further action required.
		are living in these villages since many years and there is no Sabarmati Pond in existence in this area.	Collector same is shown to Shri Pushkarsinh Rana	same purpose.	No further action required.
		 Executive Summary includes widening of the Road and he asked which roads are to be widened. The proposed expansion is for the increase of capacity from 11.7 MMTP against the current actual handling which is less than 11.7 MMTP. So how pollution will be controlled for this expansion of capacity? 	proposed expansion is for increasing the handling capacity from 11.7 MMTPA to 23 MMTPA and by doing this there will be reduction in pollution. We are having two jetties one in North		No further action required.
			direction and another in South direction. North Jetty is mechanized		

Sr. No.	Name of representative and address	Points Represented during Public Hearing	Answer given by representative of project proponent	Remark	Status of action Item as on 30/09/2020
		 The road starting from port up to Reliance is full of coal dust. Cleaning is going on since last 5 days only. High level of pollution is created in this area. This matter should come in writing. Equipment for cleaning of dust on the road is not used regularly. It is requested to show the details of equipment used in cleaning. The same is also informed to GIDC and GPCB but complaints have remained on papers only. Is there any role of GIDC in this matter? To whom we should approach when GIDC is allotting land to industries. This is the only platform where we can make the representation. 	whereas In South jetty transportation of coal up to storage yard is being carried out through trucks. The proposed expansion includes mechanization of south jetty and transportation of coal through conveyor. Therefore, minimal transportation will be done through tucks. Therefore, there will be overall reduction in pollution due to 75% reduction of truck movement. • The Project Proponent informed that equipment for cleaning of road is used since last 1.5 years. In addition the company has purchased second equipment and same is also functional.	Regarding the role of GIDC and GPCB, Dist. Collector clarified that Govt. is working for the people only.	No further action required. No further action required. No further action required.
		Will there be any increase of capacity of railway loading silo and related infrastructure?	The Project Proponent replied that Belt conveyor capacity is adequate and silo will be developed at the same place		No further

Sr. No.	Name of representative and address	Points Represented during Public Hearing	Answer given by representative of project proponent	Remark	Status of action Item as on 30/09/2020
		 No employment is given to land looser of railway yard. Company should give Assurance for employment to land 	where one silo already exists. There is no requirement of new land for this purpose. • Shri. Amish Trivedi, Representative of the project proponent replied that GIDC has allotted land on ROU basis and land for S&S yard given on lease basis. The Land acquisition is done as per agreement between land owner and GIDC.		action required. No further action required. No further
		 The responsible officers of GIDC should also be required to remain present during Public Hearing. 	 Company representative Mr. P. N. Roy chowdhury replied that there is no employment policy for land looser of ROU land. Only GIDC can answer on this issue. 		action required. No further action required.
		I am unable to understand data shown in 3.1 w.r.t. ambient air quality therefore, I request to explain He pointed out that as per Executive	India, norms of ambient air quality are already decided and parameters like PM10, PM2.5, SO ₂ NO _x etc are measured to decide the quality of ambient air. These parameters are decided by CPCB. If, these parameters are below the standards then they are acceptable. The results found during the study are within the acceptable limit, during study.		No further action required.

Sr. No.	Name of representative and address	Points Represented during Public Hearing	Answer given by representative of project proponent	Remark	Status of action Item as on 30/09/2020
		Summary 3.7.1 there is no fisheries and requested to inform the reason behind it. Fisherman have no option left and they have become unemployed for which companies are only responsible and therefore companies should provide employment to fishermen also. • As per Executive summary it is mentioned that tyre washing of vehicles is done but same is not being carried out.	per the data of Gujarat, fisheries contribution of Bharuch is only 1% which is very less. Kutch is contributing 17%. Fisheries are of two types (i) Fisheries in sea and (ii) Fisheries of Jinga and other types in inland water. Adani company is not responsible for reduction in fisheries which is also evident from the following data (Gujarat State) Presence of Adani Company is since 2011. In 2004 when Adani was not presence the fisheries production was 7489 MT, in 2005-06 it was 8743 MT, in 2009-10 it was 14810 MT and in 2011-12 It was 12914 MT. • Project proponent replied that in proposed expansion project, for air pollution control, dust suppression system will be installed during construction activities, regular water		Tyre washing facility is in place and other measures will be taken during construction and operation phase.
			sprinkling will be carried out on roads, tyre washing facilities to be provided to avoid carry forward of dust through tyres. The tyre washing facility will become functional from 1st June, 2015. • Project proponent replied that we welcome your suggestions. Necessary		No change in the route is required.
		Company is doing transportation of coal through rail and truck. Dahej – IPCL road used for transportation of coal is passing	survey will be done and appropriate steps will be taken.		

Sr. No.	Name of representative and address	Points Represented during Public Hearing	Answer given by representative of project proponent	Remark	Status of action Item as on 30/09/2020
		through Vadia village which is residential area and hotels are also located on that road. Instead of this, it is requested to use bypass road passing near GACL for the same. I wish good luck to company with hope to do better work for environment.	Project proponent conveyed thanks for his encouraging words.		No further action required.
3.	Shri Jayatibhai Ahir Village - Luvara	I am Sarpanch of Luvara village. All companies are conducting public hearing and concerns of villages are considered. Our representations during public hearing of ONGC on the issues of storm water management of village are also to be considered. ONGC has helped villages in providing disposal system of rain water from village. Adani company has also helped for renovation of houses of Adivasis. Fishing nets are provided to fishermen. Adani company has	The project proponent has expressed thanks for appreciation.		No further action required.

Sr. No.	Name of representative and address	Points Represented during Public Hearing	Answer given by representative of project proponent	Remark	Status of action Item as on 30/09/2020
		sanctioned to build 55 houses out of which 11 houses are already constructed. There is reduction in air pollution after installation of belt conveyor belt by Adani company. It is also true that regular cleaning of roads are carried out by company.			
4.	Dahyabhai Ghanabhai Patel Village – Jageshwar	I do agree representation made by Manhabhai and Pushkarsinh. Conveyor belt should not be allowed through Jageshwar village. I hereby submit by representation in writing.	The project proponent replied that they have already replied earlier to similar question.	Written representation made by Shri Dahya bhai is accepted.	No further action required.
5.	Mayurdhvajsinh Village - Dahej	Officers of Adani Company are fooling villagers.			
6.	Shri Nareshbhai Village - Lakhigam	 This is expansion proposal for phase III. I request all to stay in Lakhigam and decide about pollution control. There is high level of pollution exists. What is the reason for 46 deaths in last 4-6 months? As shown in the report, monitoring is done at which locations in the village. 	Project proponent replied that with respect to ambient air parameters same are as shown in the table no. 3.1 of Executive summary. Monitoring equipment were placed at the (1) residence of Shri Dilipbhai in Luvara village, (2) residence of Shri Chhotubhai in Jageshwar village, (3) Residence of Shri Ganpatgiri in Ambetha village, (4) P J Chheda High School in Dahej and (5)		

Sr. No.	Name of representative and address	Points Represented during Public Hearing	Answer given by representative of project proponent	Remark	Status of action Item as on 30/09/2020
		Pollution reaches to our houses and dust can be seen on the utensils for drinking water. Adani has manipulated with official record.	Primary School in Lakhigam. This is false allegation and not acceptable to us.		No further action required.
		 There are issues for land loosers and they do not get employment. We have to protest. All these expenses are also on the head on farmers. It is requested that company should provide employment to us on their own. Company should think about high pollution levels. 	 In existing project, out of 20 land loosers 10 have been already given employment and for remaining 10 we have requested the families to give their nomination which we have not received from their side. The project proponent replied that they have already replied earlier to similar 		At present no action is pending No further
7	Shri Kalidas Rayjibhai Patel Sarpanch, Village - Jageshwar	In this region people are speaking wrong things. I would like to inform Dist. collector that poor people are exploited. Since 35 years people of Navinagari were not able to sleep peacefully and there was no repairing work was done for their houses but Adani foundation helped in renovation of 120 houses and also supported for food arrangement to masons while constructing houses.	question. • The project proponent has expressed thanks for appreciation.		action required. No further action required.
		Nobody came for help from Taluka and District level. The plaster was falling in primary school classes, which was repaired by Adani Company. Camera system is also installed in High School	The project proponent has expressed thanks for appreciation.		No further action required.

Sr. No.	Name of representative and address	Points Represented during Public Hearing	Answer given by representative of project proponent	Remark	Status of action Item as on 30/09/2020
		Training programs for beauty parlor were organized by Adani. So in general we are getting good support from the company. Pollution is of many types and local people are aware about that. It is requested to Dist. Collector to pay attention for pressured being created on local people by sarpanch for the work which is not done by them. Adani has provided fishing nets to fishermen. Adivasi's are cutting trees for their survival needs so they should be given some work.	The project proponent has expressed thanks for appreciation.		No further action required.
8	Shri Bhagwanbhai Gohil, Village Paniyadara	 At which locations EIA reports should be made available EIA report is published on GPCB website is in English. Why it is not published in Gujarati. It should be also given in villages. What will happen If, concentration of PM10 in ambient air will increase from its limit of 100 mg/cum? Who will be responsible if, health of people will deteriorate. How much pollution will increase if, handling capacity increase from 11.7 MMTPA to 23 MMTPA. 	per guidelines EIA report is prepared in English and executive summary is prepared in English as well as in Gujarati. The project proponent replied that they have already replied earlier to similar question.	Regional officer of GPCB replied that EIA report is made available at following offices 1. District collector office, Bharuch 2. District Development office, Bharuch 3. District Industries Centre, Bharuch 4. Taluka Development office, Tal. VagraDist.Bharuch 5. Chief Conservator of Forest, Bhopal 6. Regional officer, GPCB, Bharuch	No further action required. No further action required. No further action required. APDPPL is committed to give priority to

ddress		Answer given by representative of project proponent		Status of action Item as on 30/09/2020
	employment will be given to 1000-1300 people. We request that 85% of employment should be given to locals.	 The project proponent replied that any project includes various phases like construction, transportation of goods etc. during construction phase employment will be given to 1000-1300 people. As per data of earlier two phase of development as of date 2/3 people are employed for transportation of goods are from Gujarat. Suitable action will be initiated on receipt of order for 85% employment of locals. The project proponent replied that EIA report included tourism places as per records of Gujarat Govt. Lakhabava temple is not a declared tourism place as per published list of places hence not included. However, we respect the religious importance of the place. 		No further action required.
	of coal dust in Lakahbava temple should be controlled • As per Sr.10 page No.53 of EIA report, it is	 The project proponent replied that we are having sympathy with your feelings. We have already taken maximum measures for Lakahbava temple as well as carried plantations of trees and cleaning activities in that area. We accept your suggestion. The project proponent replied that we have collected these data from fisheries department. 		All the suggested measures are already taken and frequent cleaning will be done as and when needed. No further action required.
		 It is shown in the presentation that employment will be given to 1000-1300 people. We request that 85% of employment should be given to locals. As per page No.53 of EIA report it is mentioned that there is no tourism place in this area. Whereas, Lakhabava temple is already exist than why it is not shown in report? It is requested to announce that problem of coal dust in Lakahbava temple should 	It is shown in the presentation that employment will be given to 1000-1300 people. We request that 85% of employment should be given to locals. We request that 85% of employment should be given to locals. It is shown in the presentation that employment will be given to 1000-1300 people. We request that 85% of employment should be given to locals. As per page No.53 of EIA report it is mentioned that there is no tourism place in this area. Whereas, Lakhabava temple is already exist than why it is not shown in report? It is requested to announce that problem of coal dust in Lakahbava temple should be controlled It is requested to announce that problem of coal dust in Lakahbava temple should be controlled As per Sr.10 page No.53 of EIA report, it is As per Sr.10 page No.53 of EIA report, it is	 It is shown in the presentation that employment will be given to 1000-1300 people. We request that 85% of employment should be given to locals. The project proponent replied that any project includes various phases like construction, transportation of goods etc. during construction phase employment will be given to 1000-1300 people. As per data of earlier two phase of development as of date 2/3 people are employed for transportation of goods are from Gujarat. Suitable action will be initiated on receipt of order for 85% employment of locals. The project proponent replied that EIA report in its mentioned that there is no tourism place in this area. Whereas, Lakhabava temple is already exist than why it is not shown in report? It is requested to announce that problem of coal dust in Lakahbava temple should be controlled The project proponent replied that we are having sympathy with your feelings. We have already taken maximum measures for Lakahbava temple as well as carried plantations of trees and cleaning activities in that area. We accept your suggestion. The project proponent replied that we have collected these data from fisheries department.

Sr. No.	Name of representative and address	Points Represented during Public Hearing	Answer given by representative of project proponent	Remark	Status of action Item as on 30/09/2020
		are in Jageshwar village but fishermen are exist in all villages. Govt. records are false and it is their negligence which is misused. Companies are getting information five days in advance regarding visit of GPCB.			
9	Shri Ramanbhai Patel, Village: Luvara	Whose development is this? Only companies are growing. It is told to youth that they are locals. Even educated people are not getting employment. 50 students of Luvara village has completed course of ITI under GOLS in 2010-11 organized by GIDC but this certificate is not accepted to companies in Dahej region. It is requested to close this GOLS ITI program because it is not recognized.	The project proponent replied that they have already replied earlier to similar question.	Dist. Collector noted the matter and informed that he will take up the matter at right level.	No action required from company.
10	Shri Dipakbhai Patel Village: Jageshwar	I am working in a company where candidates with ITI course completed thru GIDC are not eligible for Apprenticeship. Youth of village is not having employment.		Dist. Collector noted the matter and informed that he will take up the matter at right level.	No action required from company.
11	Shri Niteshbhai Patel Village: Luvara	There are issues related to employment to land losers in this area and representation was made to previous collector madam but till date we have not received proper response.		Dist. Collector has informed that he has come across this issue but as this is not related to this public hearing and It will be taken separately. Even instructions have also come from CMO in this regard. Regarding bogus ITI necessary actions will be taken from Dist. Collectrate Office.	No action required from company.

Sr. No.	Name of representative and address	Points Represented during Public Hearing	Answer given by representative of project proponent	Remark	Status of action Item as on 30/09/2020
12	Shri Sanjaybhai Gohil Village: Lakhigam	Officers of various companies provides medical van if, they have expansion project (i.e. when such public hearing to be faced) but if, anybody died near their gate they do not provide any ambulance. Companies are working like Britishers. There are incidences of two deaths on account of brain haemorrhage. Who will be responsible for ill health of children of villages			No action required from company.
13	Shri Yogeshbhai Patel Village: Lakhigam	Can an arrangement for measurement of noise pollution in presence of village people be made? Conveyor belt is located near school which may impact due to high level of noise.	Standards are defined for Noise pollution and measurements are also within the limits, GPCB may also do necessary inquiry.	Collector has informed that GPCB will arrange for measurement of noise in presence of village people	No action required from company.
14	Shri Shankarbhai Rathod Village: Lakhigam NaviNagri	Adani foundation has provided support for raising the level of our houses and also constructed anganwadi	The project proponent has expressed thanks for appreciation.		No further action required
		Due to construction of jetty approach rock bund waters by Adani Company and Birla there is difference observed in currents of Sea which is impacting fishing activities. What will be the impact on fish due to proposed project.	There will not be any impact on fish due to this proposed expansion		No further action required
15	Shri Kishorbhai Rana Village: Dahej	Fishermen of this area are uneducated. It does not make any difference to them that who is running central government. They are in need of the survival of livelihood. I have uploaded the video on you tube for pollution created by Adani Company which you can see. Within the premises of Birla Copper around 100000	 Project proponent replied that your representation is right but Ports are necessary for the development of country. We have not created any hindrances or restricted access for fishing. They can continue the fishing activities. 		There is no commercial fishing in the area. Free access to the "Pagadiya" fishermen is available. There

Sr. No.	Name of representative and address	Points Represented during Public Hearing	Answer given by representative of project proponent	Remark	Status of action Item as on 30/09/2020
		Neem tries are planted where foot prints of coal dust is being observed while going to temple. • GIDC maps are getting revised as per the needs of the companies and village people are getting answer that again maps cannot be revised. It is requested to GPCB to provide contact numbers of the concern officer who can remain present at Dahej and may inspect the site on request through phone call while accident occur.			is no impact on fishermen livelihood due to project activity. No action required from company.
16	Shri Pradeepbhai Thaker Member of Noise Pollution Environment Committee	I do agree the points raised by Shri Manhar Gohil and Shri Pushkar Rana. Company is not able to control the pollution in the present handling capacity than how permission can be given for increase in capacity, Company should be instructed for the improvement in six month and thereafter public hearing should be organized Company is carrying out the transportation of coal by over loading of	 The project proponent replied that issue is pertaining to Railway authority and the importer client. You may make representation before railway authority. 		No further action required

Sr. No.	Name of representative and address	Points Represented during Public Hearing	Answer given by representative of project proponent	Remark	Status of action Item as on 30/09/2020
		 impact is occurring to their health. Previously during the time of flood even after the request from Collector to provide support for "Chuno" no company has given any help so how their CSR activities can be considered. How much plantation is done? Source of Water and Power is not shown. Nobody had taken care for sprinkling of water during the incident of major fire occurred before two years. As per our suggestions, problems of ambient air quality have been reduced in one of the company in Ankleshwar. We are with the project but being Gujarati businessman you should take care of Gujarat The path for Narmada Parikrama is one km away from here and many people are coming from different regions. No officers from Dahej Industries Association is present in today's public hearing File of project for producing pure water from sea water is lying on table of officer 			
		of GIDC since last two years for which even grant is approved by Government			

Sr. No.	Name of representative and address	Points Represented during Public Hearing	Answer given by representative of project proponent	Remark	Status of action Item as on 30/09/2020
		 Since, the time of IPCL request for the development of Hospital is made but till date it is on the paper No additional quantity of drinking water is given to village people by GIDC but at the same time industries are provided more water 			
		There is opposing of administration done by GIDC. The file has been put up to carry out plantation at local level but till date there is no clearance in this regard	 The project proponent requested the representative to mention the village to which he belongs. 	Regional Officer of GPCB informed that Mr. Pradip Thaker is from Ankleshwar area but without clarifying his location in beginning he started representation.	No actions required from company.
17	Shri Dimpalben Varmora Moverix Culture and Codes foundation Village: Luvara, Dahej, Lakhigam	We are running sports projects with support of Adani foundation. Using this sports platform we have done many good activities and some of the children have been taken to national level for sports competition. People have also expected same level of support from Adani Group.	The project proponent expressed thanks for her appreciation		Adani foundation is continuing CSR activities in the region. Details are being regularly submitted to MoEF with compliance report and also

Sr. No.	Name of representative and address	Points Represented during Public Hearing	Answer given by representative of project proponent	Remark	Status of action Item as on 30/09/2020
					are part of the presentation given to EAC during the meeting.
18	Shri Rakesh Gohil Village: Lahigam	Who has prepared the EIA report and who has certified it	The project proponent replied that EIA report is prepared by M S Cholamandalam, Chennai which is QCI and NABET accredited agency. They have valid certificates. Base line survey, marine quality, government records and permissions as well as environment management plan are studied, reviewed and accordingly report is prepared		No further action required
		 No physical survey is carried out and during visit permission from Sarpanch should be taken How the mistake like mentioning the name of companies Hindalco and Birla Copper? I am not aware about their visit for physical survey With the issue of passing of Conveyor belt and w.r.t. the issue of land loser the company representative Mr. Trivedi always replies that we are making communication with GIDC but do not provide clarity. 	 There is adequate information covered in the report and survey is done as per the required procedure. The project proponent replied that they have already replied earlier to similar question. The project proponent replied that they have already replied earlier to similar question. 	Collector replied that for the issue of 200 land losers we will meet separately to resolve the issue.	

Sr. No.	Name of representative and address	Points Represented during Public Hearing	Answer given by representative of project proponent	Remark	Status of action Item as on 30/09/2020
19	Shri Rekhaben Village: Jageshwar	We are thankful to Adani Company for providing us the training on beauty parlour.			No further action required

Corporate Social Responsibility Report

(FOR THE PERIOD: APRIL, 2020 TO SEPTEMBER, 2020)

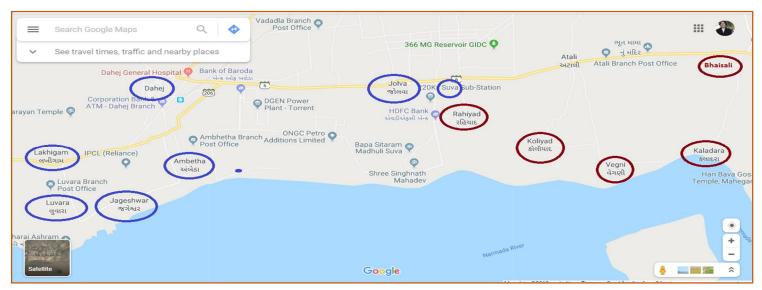






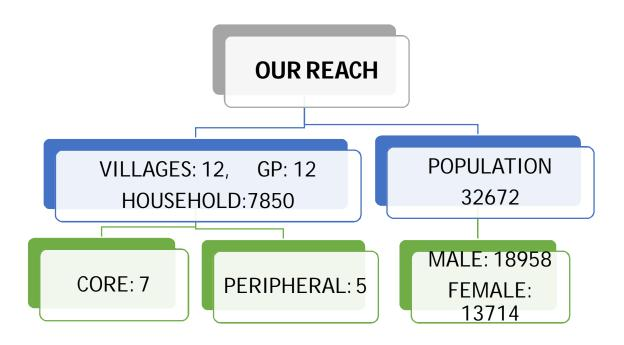
ADANI FOUNDATION, DAHEJ

OUR REACH



		COF	RE VILLAGES		
S.N	Village	Household	Population	Male	Female
1	Lakhigam	1217	4938	3144	1794
2	Luvara	385	1663	873	790
3	Suva	413	1920	973	947
4	Jageshwar	383	1571	818	753
5	Dahej	3426	13495	8345	5150
6	Jolwa	338	1442	807	635
7	Ambheta	347	1552	807	745
	Total	6509	26581	15767	10814

	PERIPHERAL VILLAGES											
S.N	Village	Village Household Populati		Male	Female							
1	Rahiad	355	1694	862	832							
2	Kaladara	393	1663	934	729							
3	Vengani	202	908	462	446							
4	Koliad	152	676	321	355							
5	Atali	239	1150	612	538							
	Total	1341	6091	3191	2900							



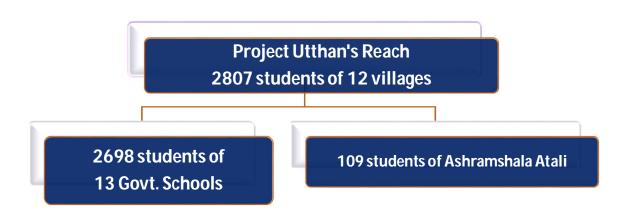
Thematic Areas

- 1. Education
- 2. Community Health
- 3. Sustainable Livelihood Development
- 4. Community Infrastructure Development



EDUCATION

PROJECT UTTHAN



An MOU signed with District Education, Bharuch for implementation of Project Utthan in 13 Govt. Schools of project villages and the other MOU signed with Ashramshala Atali. Total 2807 students of 12 villages would get benefitted with this education initiative.





MOU with District Education Department

MOU with Ashramshala Atali

Project Utthan's School Details

S. No	Village	Name of the School	Standard	No. of Students
1	Lakhigam	Primary School	Std: 1 to 8	476
2	Luvara	Primary School	Std: 1 to 8	232
3	Jageshwar	Primary School	Std: 1 to 8	115
4		Primary School Nava Vadia	Std: 1 to 5	37
5	Dahej	Primary School Kanyashala	Std: 1 to 8	364
6		Primary School Kumarshala	Std: 1 to 8	390
7	Ambheta	Primary School	Std: 1 to 8	155
8	Jolva	Primary School	Std: 1 to 8	134
9	Suva	Primary School	Std: 1 to 8	217
10	Vengni	Primary School	Std: 1 to 8	112
11	Rahiyad	Primary School	Std: 1 to 8	222
12	Koliyad	Primary School	Std: 1 to 7	71
13	Kaladra	Primary School	Std: 1 to 8	173
14	Ashramshala Atali	Primary School	Std: 1 to 8	109
Total Streng	jth:			2807



COMMUNITY HEALTH

Activities	Highlights	Up to September 2020
Awareness Drive	On 16 th July, 2020 AF team, Multi-Purpose Health Worker Abhesang Bhal and ASHA Vandanaben conducted door to door COVID – 19 awareness program at Rathod Faliya of Ambheta village. People were asked to wear masks, handwashing for 20 seconds and keep social distancing. IEC materials were also distributed among the people.	13 beneficiaries
Meeting with Govt. officials	A meeting with Taluka Health Officer, Vagra; Medical Officer, Dahej Primary Health Centre was held for AF's new initiative support in screening of hypertension & diabetic patients turn at Dahej PHC.	Equipment installation in progress





Project SuPoshan

S.N	Month	Village	Event	Participation
1	May	Dahej	Menstrual hygiene	Adolescent girls & RPA women Total: 27
2	May	Jolva	Health & hygiene	RPA Women Total-15
3	May	Jolva	No Tobacco Day celebration	RPA women Total-12
8	August	Lakhigam	Breast feeding week	RPA women Total-4
9	August	Lakhigam & Luvara	Breast feeding week	Pregnant women & Lactating Mothers Total-25
10	August	Lakhigam, Suva & Jolva	National De-worming Day	Children -143, Adolescent Girls- 40 Total-183
11	September	Lakhigam, Luvara & Jolva	National Nutrition Month	Adolescent girls - 49, RPA- women & Pregnant women & Lactating Mothers – 43 TOTAL: 92
12	September		Webinar with support of Krishi Vigyan Kendra, Chasvad	Total: 17



Sanginis: 6 Children (0 -5 yrs): 1001 Adolescents : 996 Women: 2676





SUSTAINABLE LIVELIHOOD DEVELOPMENT

PASHUDHAN PROGRAM: This program is implemented in 12 villages with support of BAIF since 2017. 1st phase is completed on 31st March 2020. For 2nd phase an MOU is signed with BAIF for a period of 3 years.

Cattle Survey

Cattle survey is going on in project villages. Status of the survey is given table

			Year	2017		Year 2020			
S.N	Village name	Animal Holding Family	Cow	Buffalo	Total	Animal Holding Family	Cow	Buffalo	Total
1	Lakhigam	37	25	53	78	36	28	80	108
2	Luvara	41	40	81	121	54	75	319	394
3	Jageshwar	27	34	38	72	32	6	79	85
4	Dahej	31	41	258	299	25	82	199	281
5	Koliyad	29	5	113	118	23	40	102	142
	Total	165	145	543	688	170	231	779	1010

Animal vaccination

Animal vaccination is going on with support of Govt.'s animal husbandry department. Till July 2020, 600 animals covered so far.

S.N	Village Name	Beneficiaries	Vaccination Status Cow	Vaccination Status Buffalo	Total Vaccination
1	Lakhigam	22	46	105	151
2	Luvara	54	75	319	394
3	Jageshwar	4	8	47	55
	Total	80	129	471	600



	AI & PD Details April - August 2020												
S.N	S.N AI			Pregn	ancy Exam	ination		Pregnant	i		Calving		
1	Village	Cow	Buffalo	Total	Cow	Buffalo	Total	Cow	Buffalo	Total	Cow	Buffalo	Total
2	Lakhigam	2	4	6	8	25	33	7	16	23	1	5	6
3	Luvara	13	8	21	5	16	21	2	5	7	7	4	11
4	Jageshwar	2	4	6	0	10	10	0	6	6	0	0	0
5	Ambheta	0	0	0	0	1	1	0	1	1	0	0	0
6	Dahej	13	8	21	19	34	53	16	22	38	8	9	17
7	Jolva	0	0	0	0	0	0	0	0	0	0	0	0
8	Suva	0	0	0	0	0	0	0	0	0	0	1	1
9	Rahiyad	0	0	0	0	4	4	0	4	4	0	0	0
10	Koliyad	5	1	6	5	17	22	4	13	17	4	8	12
11	Atali	4	0	4	0	1	1	0	1	1	5	0	5
12	Vengni	34	0	34	45	5	50	16	4	20	20	1	21
13	Kaladra	3	7	10	2	6	8	2	5	7	17	8	25
	Total	76	32	108	84	119	203	47	77	124	62	36	98

SEX SORTED SEMEN DETAILS APRIL - AUGUST 2020

S.N	Month	Target	Cow	Buffalo Al	Total Al	Cow Exam	Buffalo Exam	Total Exam	Cow PD	Buffalo PD	Total PD	No. of Beneficiaries
1	April	0	0	0	0	0	0	0	0	0	0	0
2	May	04	2	2	4	1	4	5	2	0	2	4
3	June	04	5	0	5	2	6	8	0	1	1	5
4	July	04	2	0	2	2	3	5	4	1	5	2
5	August	04	1	0	1	2	2	4	2	0	2	1
Total		16	10	02	12	07	15	22	80	02	10	12





Ahir Dineshbhai Bhavanbhai Village: Dahej Female calf: Murrah

Yogendrasinh Anopsinh Chauhan Village: Atali Female calf: Gir

INFERTILITY CAMP & GENERAL HEALTH CAMP REPORT

Infertility Camp and General Health Camp on 7th September 2020 in Luvara village. In this camp 36 animals of 24 beneficiaries were treated. Camps were held at 2 locations of village: Ahir Phalia and near Mahadev Mandir. Animals were treated by Dr. Amol Vagh of BAIF Institute Sustainable Livelihood Developments.

TREATMENT SUMMARY

S.N	Animal	Anoestrus	Repeat Breeding syndrome	Lameness	Mastitis	Diarrhoea	Total
1	Cow	1	2	2	1	2	8
2	Buffalo	3	5	8	4	6	26
3	Goat	0	0	02	0	0	2
	Total	4	7	12	5	8	36

An interactive session was held with beneficiaries and following points were observed.

- During rainy season grass is the main feed of animals that affects digestive
- system of animals and causes diarrhoea.
- Due to poor post calved management Mastitis happens in new calved buffalos

- In cases of Goat there is problem of Lameness which happens due to poor bed arrangement at backyard side.
- Problem of abortion at advance stage of pregnancy happens due to fight in herd during grazing so advised to keep such animals at backyard only
- Overall Health condition of animals presented for treatment was good.
- Heifers having avg. age of 6 to 8 years are having problem of undeveloped uterine organs which is due to deficiency of Trace minerals.
- The buffalos have problem of anestrus. This might be two factors: lack of knowledge on minerals feed and heat detection in buffalos.
- Cattle dwellers were educated about silent heat and heat sign particularly in buffalos

 Due to unavailability of veterinary aids animals are not able to get proper treatment at initial stage of disease.

Early Pregnancy Diagnostic (EPD) kit was introduced in the session by Mr. Shambhu Bhai Desai, District Coordinator – BAIF. He explained about EPD kit in simple way. Beneficiaries' said 'it is good in taking care of pregnant animals.'

Mr. Raisungbhai Rathod, Sarpanch, Luvara Gram Panchayat was also present in the camp. He highly appreciated Adani Foundation's Pashudhan Program.





GREEN FODDER CULTIVATION GETTING MOMENTUM

Green fodder availability in project villages is a big challenge. Most of the beneficiaries purchase green fodder from Bharuch. To get acquainted with fodder cultivation farmers went on an exposure visit to Krishi Vigyan Kendra, Chasvad and BAIF's Adivasi Taleem Kendra, Lachhakadi, Netrang. Fodder stumps were distributed among the beneficiaries but very few of them cultivated in their land. AF team's continuous interaction and monitoring brought a hope among them. 3 beneficiaries – Jitubhai, Hamirsinh and Vinod Madhavsinh shared their experiences with AF team. They said they cultivated fodder stumps in available land and now they are getting good yield. Their fodder expenses are plunging.

Green fodder is an alternate source of income for beneficiaries. 2 beneficiaries Jitubhai and Rakshaben is earning continuously through green fodder. They cultivated green fodder in available land with them. Their efforts motivate others for plantation of fodder stump. Hamirsinh of Luvara village also get inspired and he earned an income of Rs.12000/- first time from green fodder.

Savings on green fodder is given in below table. Total savings: Rs.85800/

S.N	Name	Village	Land in sq, m	Quantity (ton)	Amount (in Rs.)
1	Jitubhai Raijibhai Gohil	Lakhigam	101.2	2	22800
2	Rakshaben V.Patel	Jageshwar	505.9	2	40200
3	Hamirsinh K.Parmar	Luvara	303.5	0.8	16800
4	Gema Badharbhai	Lakhigam	101.2	1	6000
		Total		5.8	85800



CASE STUDY

Pashudhan Program gave us a new life in Lockdown

Cattleman: Sudhirbhai Patel

Age: 47 years

Family members: 5 (husband, wife, 1 daughter, 1 son & mother) Resident: Village – Luvara, Taluka – Vagra, District: Bharuch

Profession: contractual worker with Shreeji Enterprises Private Limited, SEZ, Dahej

Livestock owned: 2 cows, 5 buffalos & 9 calves

Sudhirbhai is a progressive cattleman of Luvara. Although he is a contractual worker in a nearby company Shreeji Enterprises Private Limited but animal care is in their blood. As Sudhirbhai says 'before Adani Foundation's project we moved distant places for animals' treatment. We lost many animals due to lack of services on time. Now we are getting Taleem & Services at our doorsteps. Our Pashudhan graph is in upward direction and so the income graph.

Adani Foundation has given one chaff cutter machine on group basis. Sudhirbhai is using this machine happily. Now use of chaff cutter has reduced his fodder expenses by 30 per cent and chopped forage increase the utilization and digestion of animals.

Sudhirbhai shared his experiences of lock down due to COVID-19. He said "In normal days I earn Rs. 10,500/ per month from my job but in lock down it became zero. Milk selling was the only source of our bread and butter. I am very much thankful to Adani Foundation for this Animal Husbandry project. It is an alternate source of our livelihood. Now I understand the importance of cow dung too. I could never have thought that cow dung can enhance our income. My family members engage themselves not only in vermi compost production but its use in our small kitchen garden also. This project keeps me so much involved that I hardly get time to mingle with those people who have the habit of alcohol. In short, I can say Animal Husbandry Project keeps you informed, healthy and wealthy."

Sudhirbhai's family is enjoying a good socio-economic status in the village. He has his own house, motorcycle and his two children are studying in Govt. schools. His daughter is in 9th Standard and son in 7th standard.



SELF HELP GROUPS SHIV SHAKTI SAKHI MANDAL, JAGESHWAR

Activities:

• Mask stitching: Shiv Sakti Sakhi Mandal earned Rs.1,39,580/- from masks stitching. Sakhi Mandal got an order of 20000 masks from LNG Petronet Ltd, Dahej. SHG members completed this assignment by following the guidelines given by LNG Petronet Ltd – from clothe cutting to packaging. These masks were distributed among the villagers. Mask stitching is now in their regular practice. They sell masks at local level.

S.N	Particular	Unit	Required Qty.	Rate (in Rs.)	Price (in Rs.)	Total (in Rs.)
1	Cloth	Meter	667	25	16675	
2	Thread	Reel	85	3	255	
3	Elastic	Meter	1250	1.5	1875	
4	Logo print	No's	5000	2.5	12500	
5	Wash	No's	5000	0.1	500	
6	Packaging	No's	5000	0.1	500	
7	Freight charge	No's	5000	1	5000	
8	Electricity Charge	No	5000	1	5000	
9	Machine maintenance				50	
10	Labour Charges	No	5000	4	20000	80,000
11	Other(Sample)				250	
Α	Mask Cost Price	No	5000		62605	250,420
В	Selling price	No	5000		77500	310,000
A-B	Net Profit				14895	59,580
	SF	HG earning				139,580

Skill Development Training

Adani Foundation has organized a skill development training program for Shiv Shakti Shakti Mandal (SHG), Jageshwar. This skill upgradation training is of 1 month. Objective of this training is to prepare SHG as per the market needs in terms of quality, products delivery on time and record keeping.

Shiv Shakti Sakhi Mandal is formed in 2018 with support of Adani Foundation. They have chosen bag making as their income generation activity. Before this training SHG members were engaged mainly in bag making particularly school bags from synthetic materials and daily utility bags from clothes and jute. Enthusiastic members of the SHG searched different designs of bags on internet and tried to copy the products themselves but they were not satisfied with the finished products. They self-realized a different set of skill is required for quality products. Then SHG members requested Adani Foundation to organize an advanced level training for them. On their request, Adani Foundation chosen Deepak Bhai of Bharuch as the resource person. He himself runs a bag making unit named URVI BAG in Bharuch.

Deepak Bhai started training from the basics: identification of bag's different parts e.g. buckles, locks, runners, hooks & identification of materials - denim, cord, matte, water proof synthetic materials. Till date SHG women have stitched school bags, office bags, laptop bags, travel bags, ladies' purses, pouches and different types of masks also. They are also learning machine maintenance and repair. Simultaneously, women have started selling bags in their village.





Mahadev Mahila Sakhi Mandal, Luvara: This SHG formed in February 2020. Since their inception all 11 members unanimously chosen Vermi Compost production as their income generation activity. Before production all members underwent capacity building training by BAIF professionals at field level. They also visited BAIF's Lachhakadi centre of Netrang District for SHGs basic training. District Livelihood Mission (DLM), Bhaurch also organized a training on Accounting & book keeping for this SHG at Luvara. Mission provided them all essential stationaries for maintaining the records. DLM highly appreciated the efforts of Sakhi Mandal and announced that this SHG is the only SHG of Bharuch District who has chosen vermi compost production as their income generation activity. Till September 2020, members sold 4.052 ton vermi compost and earned Rs.24314.

Adani Foundation is providing all kinds of support to Sakhi Mandal – capacity building training, vermi beds and hand holding support in selling of vermi compost. At present they are selling vermi compost to ONGC Petro Additions Limited, Dahej.

Sadhdada Mahila Sakhi Mandal, Lakhigam: This SHG is also formed in February 2020. Till date they are doing monthly meetings and monthly savings. 4 members of this SHG underwent training of District Livelihood Mission, Bharuch.



WORLD ENVIRONMENT DAY

World Environment Day is celebrated on 5th June 2020 to raise global awareness and to take positive environmental action to protect nature and the planet Earth. 110 saplings planted in Adani Dahej Port. Details of saplings: Guava: 30, Been: 50 and Yellow Gulmohar: 30

Horticulture Department has taken plantation as a mission in barren areas of the port. This year one part is chosen. At community level Sanginis at Dahej, Suva and Jolva planted 15 saplings of aloe vera, tulsi and mango







World Yoga Day

celebrated on 21st June 2020 at community level in 2 project villages Lakhigam and Jageshwar whereas Sanginis of Suva and Jolva participated through virtual platform. At Lakhigam 25 women, adolescents and children did YOGASAN. Members of Shiv Shakti Sakhi Mandal, Jageshwar observed Yoga Day in their workshop.



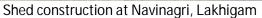




COMMUNITY INFRASTRUCTURE DEVELOPMENT

Under Community Infrastructure Development some works assigned in FY 2019-20 were completed in FY 2020-21







Pond front development, Dahej



Community Hall, Ambheta

Direct Benefit	Direct Beneficiaries	Indirect Beneficiaries	Access Beneficiaries
Ambheta Community Hall: People of all religions of the village & Narmada Parikramavasi would use this hall	1330	12000	
Navinagri Shed Construction: people of Navinagri would utilize this shed for socio-religious purpose and during flood like situation.	1000		
Increase in storage capacity of pond	1000	13495	

Support in Fight Against COVID – 19

S.N	Activities		Distribution
1.	No. of ration kits distributed	1575 kits	Lakhigam: 350 District Administration: 400 Fisherman Community, Bharuch: 100 MLA, Vagra: 500 Dahej: 100, Suva: 50, Ambheta: 50, Taluka Panchayat: 25
2.	Grocery support	In Jolva village	Rice: 375 kg, Pulse: 95 kg and Oil: 30 litres
3.	No. of masks distributed	3200	Suva: 2000, Lakhigam: 400, Jageshwar: 100, District Administration: 400, Marine Police, Dahej: 300
4.	No. of soaps distributed	1500	Distributed in Suva village
5	Door to door Awareness campaigns with Health Department	43	Jolva: 15, Suva: 15, Ambheta; 13,
6	Immunity booster distribution with Health Department	440	Jolva: 405, Suva: 35





MEDIA COVERAGE

અદાણી ફાઉન્ડેશન-દહેજ દ્વારા કોરોના વાયરસ સંક્રમણ સમયમાં રાશનની કીટનું વિતરણ



કોરોના વાયરસ સંકરમણનાં એમ એલ.એ. શ્રીને પણ રાશન કીટો મખ્યત્વે લખીગામ, દહેજ, અંબેઠા મુશ્કેલ સમયમાં અદાવી ફાઉનડેશન પહોચાડી મદદ કરવામાં આવી હતી. સુવા, જોલવા તેમજ ભરુચ જીલ્લા દહેજ દ્વારા પોર્ટની આજુબાજુનાં અદાશી ફાઉન્ડેશન – દહેજ દ્વારા માછીમાર સમાજના લોકો સુધી ગામોનાં જરુરિયાતમંદ લોકોને જીવન અત્યારસુધીમા ૧૫૫૦ જેટલી રાશન પહોંચી છે. જિલ્લા વ્યવસ્થાતંત્રનાં જરૂરીયાતની વસ્તુઓ માટે કીટો જરુરિયાતમંદ લોકો સુધી કહેવાથી ભિલીમોરા, વલસાડ તેમજ તકલીફના પડેતે માટે રાશનની કીટનું પહોચાડવામાં આવી છે. જેમાં દાંતીમાં ફસાયેલા જે માછીમારો દહેજ વિતરણ કરવામાં આવેલ મુખ્યત્વે લોટ, યોખા, દાળ, તેલ, બંદરે આવેલ હતા તેમને બસ દ્વારા હતુ.તેમજવધુ જરુરિયાતમંદ લોકો મસાલા, કાંદા-બટેટા વિગેરે ભરુચ સુધી લાવવાની વ્યવસ્થા કરી સુધી મદદ પહોચાડવા જીલ્લા વહિવટી સાધનસામગ્રી આપવામાં આવેલ છે. સરકારી તંત્ર તેમજ માછીમારોને મદદ તંગ તેમજ વાગરા તાલુકાનાં અદાશી ફાઉન્ડેશનની આ મદદ કરવામં આવી હતી.

અદાણી કાઉન્ડેશન-દહેજ દ્વારા જરૂરિયાતમંદ લોકોને ૧૫૫૦ રાશન કીટ વિતરિત કરાઇ વધુ જરુરિયાતમંદ લોકો સુધી પહોંચવા જિલ્લા વહિવટી તંત્ર તેમજ ધારાસભ્યને પણ વિતરણ માટે કીટો અપાઇ



સંકરમણનાં મશ્કેલ સમયમાં અદાણી કાઉનડેશન દહેજ દ્વારા પોર્ટની આજબાજનાં ગામોનાં જરૂરિયાતમંદ લોકોને જીવન **४३रीयातनी वस्तुओनी त**ङ्कीङ ना पडे ते माटे राशननी डीटनुं



વિતરણ કર્યું હતુ.તેમજ વધુ જરૂરિયાતમંદ લોકો સુધી મદદ પહોચાડવા જીલ્લા વહિવટી તંત્ર તેમજ વાગરા તાલુકાનાં એમ.એલ.એ. ને પણ રાશન કીટો આપવામાં આવી હતી.અદાણી ફાઉન્ડેશન-દહેજ દ્વારા અત્યાર સુધીમા ૧૫૫૦ જેટલી રાશન કીટો જરૂરિયાતમંદ લોકોને આપી સારી કામગીરી નિભાવી હતી.રાશન કિટમાં મુખ્યત્વે લોટ,ચોખા, દાળ,તેલ, મસાલા,કાંદા-બટેટા વિગેરે સાધનસામગ્રીનો સમાવેશ કરવામાં આવ્યો હતો.અદાણી ફાઉન્ડેશન દ્ધારા લખીગામ,દહેજ,અંભેટા, સુવા,જોલવા તેમજ ભરુચ જીલ્લા માછીમાર સમાજના લોકો સુધી રાહત કામગીરી કરવામાં આવી હતી.જિલ્લા વ્યવસ્થા તંત્રનાં કહેવાથી બિલીમોરા, વલસાડ તેમજ દાંતીમાં ફસાયેલા જે માછીમારો દહેજ બંદરે આવેલ હતા તેમને બસ દ્વારા ભરુચ સુધી લાવવાની વ્યવસ્થા પણ કરી હતી.

ક વોટસ-આ પર મોકલી લકો છો. લાવશે. વીટસ-અપ તંદાર - ૯૯૯૮૬૦૯૧૧૫

લડત

કોરોના વાયરસનાં સંક્રમણનાં સમયમાં ગામ લોકોની મદદે અદાણી કાઉન્ડેશન



અદાણી ફાઉનડેશન દહેજ દ્વારા નવીનગરી (લખિગામ)માં જરુરિયાત ાંદોને ૩૫૦ જેટલી રામન કીટનં વિતરણ ગ્રામ પંચાયત ના સહયોગ થી ાયજ મરિન પોલીસ સ્ટેશનનાં પી. આઇ. અને અન્ય કર્મરચારીઓનાં હયોગ થી કરવામાં આવ્યુ જેમા ડોવાય. એસપી સાહેબ પલ હાજર રહી કીટનું વિતરણ કર્યું હતુ. આ ઉપરાંત સ્વાસ્થયમુરક્ષા હેતુ ૨૫૦૦ જેટલા માસ્ક તેમજ ૧૫૦૦ જેટલા સાબુનું વિતરણગામોમાં કરવામાં આવ્યુ હતુ.

અદાણી ફાઉન્ડેશન દ્વારા 350 લોકોને રાશનની કીટનું વિતરણ કરાયું

દહેજ અદાણી ફાઉન્ડેશન દ્રારા જરૂરીયાતમંદોને ૧૫૫૦ રાશન કીટો

ભરૂચ : દહેજ અદાણી ફાઉન્ડેશન દ્રારા પોર્ટની બાસપાસનાં ગામોનાં જરૂરીયાતમંદોને જીવન જરૂરીયાતની વસ્તુઓ માટે તકલીફ ન પડે તે માટે રાશનની કીટનું વિતરણ કરાઈ રહ્યુ છે. સાથે જ જિલ્લા વહિવટી તંત્ર અને વાગરાનાં ધારાસભ્ય મારકતે પણ રાશન કીટો પહોંચાડવામાં આવી રહી છે. અદાણી ફાઉન્ડેશન દ્રારા ૧૫૫૦ જેટલી રાશન કીટોનુ જરૂરીયાતમંદોને વિતરણ કરાયુ છે. જેમા લોટ, ચોખા, દાળ, તેલ, મસાલા, ડુંગળી-બટાટા સહિતની સાધન સામગીનો સમાવેશ થાય છે. લખીગામ, દહેજ, અંભેઠા, સુવા, જોલવા તેમજ ભરૂચ જિલ્લા માછીમાર સમાજનાં લોકો સુધી પહોચાડવામાં આવી છે. બિલીમોરા, વલસાડ તેમજ દાંતીમાં ફસાયેલા માછીમારોને દહેજ બંદરેથી બસ દ્રારા ભરૂચ સુધી લાવવાની વ્યવસ્થા પણ કરવામાં આવી હતી.

Sandesh 09.05.20

સમયસર 22.09.20

અદાણી ફાઉન્ડેશન દ્વારા લુવારા ગામમા દુધાળા પ્રાણીઓ માટે જનરલ હેલ્થ અને વંધ્યત્વ નિવારણ કેમ્પનુ આયોજન



સમયસર 18.08.2020

અદાણી ફાઉન્ડેશન દહેજ દ્વારા પ્રોત્સાહિત

મહાદેવ મહિલા સખી મંડળ, લુવારા દ્વારા વર્મીકંપોશ્ટ ખાતર વેચાણ



મહાદેવ મહિલા સખીમંડળ, લુવારા માર્ગદર્શન તેમજ આ માટે જરુરી સાધનો દ્વારા તાજેતરમાં વર્મીકંપોશ્ટ ખાતર વેચી પણ પુરા પાડવામાં આવેલ હતા. આ આવકનો એક નવો સ્રોત ઉભો કરેલ છે. ઉપરાંત આસ-પાસની કંપનીઓમાં રચના ફેબ્રઆરી ૨૦૨૦માં કરવામાં લવારા ગામની ૧૧ બહેનોએ તેમના ખાતરનાં વેચાણ માટે જાહેરાત કરી હતી. ઘરમાં થતા પશુપાલન તથા ઘરનાં તેમને લુવારા ગામના સભ્યોનો સાથ લડવાખાડી આદિવાસી તાલીમ કેન્દ્રની કચરાનો ઉપયોગ કરી તેમાથી વર્મી સહકાર પણ સારો એવો મળી રહેલ છે. મુલાકાત પણ કરાવવામાં આવી હતી કંપોશ્ટ ખાતર બનાવવાની શરુઆત નજીકના ગામનાં દલસુખભાઈ કે જે કરી હતી. આ ખાતર દહેજ વિસ્તારમાં આસપાસની કંપનીઓમાં ખાતર જનરેશન માટે વર્મી કંપોશ્ટ ખાતર પંસદ આવેલ વિવિધ કંપનીઓને વેચાણ કરી પહોચાડવાનું કામ કરે છે. તેને ૩.૩ ટન કર્યું હતું. આના પહેલા તેઓ ગોબર ફેંકી તેમાથી આવક મેળવવાની શરુઆત વર્મી ખાતર વેચવામાં આવ્યું હતું અને દેતા હતા અને હવે તેઓ કંપનીઓમાં કરી હતી. અદાણી ફાઉન્ડેશન, દહેજ મંડળની બહેનોને વળતરરૂપે રૂપિયા વર્મીખાતરવેચી રહ્યા છે અને ગામની અન્ય દ્વારા આ બહેનોને જરુરી એવી તાલિમ, ૧૯૮૦૦ મળ્યા હતા.

આવી હતી. તેમણે એકવાર નવસારીના અનેમુલાકાત બાદ તેઓએ તેમના ઈન્કમ મહિલાઓ માટે પ્રેરણારુપ બન્યા છે.

લડત 22.09.20

અદાણી ફાઉન્ડેશન દ્વારા લુવારા ગામમા દુધાળા પ્રાણીઓ માટે જનરલ હેલ્થ અને વંધ્યત્વ નિવારણ કેમ્પનુ આયોજન



અદાણી ફાઉન્ડેશન દહેજ દ્વારા પ્રોત્સાહિત

લુવારા દ્વારા તાજેતરમાં વર્મીકંપોશ્ટ પરા પાડવામાં આવેલ હતા. <u>બાતરવેચી આવકનો એક નવો સ્રોત</u> આ ઉપરાંત આ સ-પાસની ઉભો કરેલ છે. લુવારા ગામની ૧૧ કંપનીઓમાં ખાતરનાં વેચાલ માટે બહેનોએ તેમના ઘરમાં થતા જાહેરાત કરી હતી. તેમને લુવારા પશુપાલન તથા ઘરનાં કચરાનો ગામના સભ્યોનો સાથ સહકાર પણ ઉપયોગ કરી તેમાથી વર્મી કંપોશ્ટ સારો એવો મળી રહેલ છે. નજીકના ખાતર બનાવવાની શરુઆત કરી ગામનાં દલસુખભાઈ કે જ હતી. આ ખાતર દહેજ વિસ્તારમાં આસપાસની કંપનીઓમાં ખાત



આવેલ વિવિધ કંપનીઓને વેચાલ પહોચાડવાનું કામ કરે છે. તેને 🔝 અદાલી ફાઇન્ડેશન દહેજના લડવાખાડી આદિવાસી તાલીમ પહેલા તેઓ ગોબર ફેંકી દેતા હત

કરી તેમાચી આવક મેળવવાની ૩.૩ ટન વર્મી ખાતર વેચવામાં સહયોગ અને પ્રોત્સાહનથી આ સેલ્ફ કેન્દ્રની મુલાકાત પણ કરાવવામાં અને હવે તેઓ કંપનીઓમાં શરુઆત કરી હતી. અદાવી આવ્યું હતું અને મંડળની બહેનોને હેલ્પ ગ્રુપની સ્થના ફેબ્રુઆરી આવીહતી અનેમુલાકાતબાદતોઓએ વર્મીખાતર વેચી રહ્યા છે અને ગામની કાઉન્ડેશન. દહેજદ્વારા આ બહેનોને, વળતર3પે રૂપિયા ૧૯૮૦૦ મળ્યા, ૨૦૨૦માં, કરવામાં આવી હતી,, તેમના ઈન્કમ જનરેશન માટે વર્મી, અન્ય મહિલાઓ માટે પ્રેરણારુપ જરુરી એવી તાલિમ, માર્ગદર્શન હતા. તેમણે એકવાર નવસારીના કંપોશ્ટખાતરપંસદ કર્યું હતું. આના બન્યા છે.



Environment Monitoring Report for the period from April-2020 to September-2020

3A. AMBIENT AIR QUALITY MONITORING: -

Table No.: 1.1 - Ambient Air Quality Monitoring Results At Near Marine Building

ICON	POLLUCON POLLUC	ON POLLUC	ON POLLUC	ON POLLUC	ON POLIL	ocation	-1: Near	r Marine	Buildin	gCON POL	LUCON POI	LUCON PO	LLUCON P
Sr. No.	Date of Sampling	PM ₁₀	PM _{2.5}	Pb	BaP	As	Ni	СО	C ₆ H ₆	NH ₃	SO ₂	NO _X	O ₃
ICON ON PC	POLLUCON POLLUCON	μg/m³	μg/m³	μg/m³	ng/m³	ng/m³	ng/m³	mg/m³	μg/m³	μg/m³	μg/m³	μg/m³	μg/m³
ICON ON PC	19/05/2020	86.33	45.32	ND*	ND*	ND*	ND*	0.66	ND*	30.28	16.60	29.49	23.45
2	22/05/2020	92.31	52.40	0.72	ND*	2.46	10.64	0.71	ND*	34.56	22.50	34.52	25.38
OB PC	26/05/2020	79.65	40.68	ND*	ND*	ND*	ND*	0.60	ND*	18.60	18.26	38.42	21.44
4 0	29/05/2020	88.49	48.38	0.66	ND*	2.64	10.48	0.55	ND*	26.47	24.52	31.58	28.23
5	02/06/2020	92.65	51.38	ND*	ND*	ND*	ND*	0.71	ND*	37.35	17.40	35.64	21.28
6	05/06/2020	79.67	30.51	ND*	ND*	ND*	ND*	0.85	ND*	30.26	22.48	42.42	23.53
7	09/06/2020	91.29	48.34	0.64	ND*	2.56	10.60	0.68	ND*	40.26	25.69	37.51	25.47
8	12/06/2020	74.33	31.28	ND*	ND*	ND*	ND*	0.77	ND*	27.33	18.69	29.44	19.79
9	16/06/2020	93.49	53.44	0.86	ND*	2.42	10.46	0.98	ND*	46.25	23.40	39.58	28.24
10	19/06/2020	82.66	37.20	ND*	ND*	ND*	ND*	0.52	ND*	23.41	20.32	36.70	22.35
111N	23/06/2020	90.37	49.32	ND*	ND*	ND*	ND*	0.42	ND*	32.32	16.80	40.26	26.20
12	26/06/2020	87.60	46.22	ND*	ND*	ND*	ND*	0.74	ND*	35.39	21.27	34.33	24.38
13	30/06/2020	72.77	29.44	ND*	ND*	ND*	ND*	0.39	ND*	39.48	15.63	30.48	27.56
14	03/07/2020	86.25	47.23	ND*	ND*	ND*	ND*	0.57	ND*	24.29	23.47	29.39	18.64
15	07/07/2020	64.39	24.30	ND*	ND*	ND*	ND*	0.54	ND*	43.67	16.55	35.37	28.37
16	10/07/2020	75.31	38.45	ND*	ND*	ND*	ND*	0.89	ND*	37.57	19.45	38.47	23.37
17	14/07/2020	94.28	53.44	0.78	ND*	2.40	10.84	0.98	ND*	40.25	25.22	42.67	14.37
18	17/07/2020	76.33	48.20	ND*	ND*	ND*	ND*	0.71	ND*	29.64	14.16	34.57	25.66
19	21/07/2020	87.29	39.68	ND*	ND*	ND*	10.34	0.87	ND*	36.37	22.47	37.31	21.51
20	24/07/2020	68.28	31.22	ND*	ND*	ND*	ND*	0.68	ND*	26.59	17.65	30.69	27.84
21	28/07/2020	90.26	49.26	0.84	ND*	2.64	ND*	0.38	ND*	42.31	20.07	46.19	22.59
22	31/07/2020	79.41	40.23	ND*	ND*	ND*	ND*	0.73	ND*	35.38	18.76	26.49	24.36
23	04/08/2020	88.31	46.29	0.83	ND*	2.42	10.44	0.92	ND*	41.22	12.52	34.32	25.27



Authorized Signatory

[●] FSSAI Approved Lab ● Recognised by MoEF, New Delhi Under Sec. 12 of Environmental (Protection) Act-1986 schedule II auditor

GPCB apprved



07/08/2020	75.69	43.54	ND*	ND*	ND*	ND*	0.66	ND*	24.27	14.52	29.31	22.31
11/08/2020	60.39	34.25	ND*	ND*	ND*	ND*	0.50	ND*	28.39	21.24	22.45	28.19
14/08/2020	78.35	37.58	ND*	ND*	ND*	ND*	0.81	ND*	31.53	17.88	32.85	24.32
18/08/2020	69.27	32.66	ND*	ND*	ND*	ND*	0.87	ND*	34.54	22.44	36.40	21.34
21/08/2020	89.34	47.23	0.68	ND*	2.56	10.34	0.73	ND*	38.41	24.52	40.29	26.27
25/08/2020	67.52	30.42	ND*	ND*	ND*	ND*	0.57	ND*	43.52	19.31	33.59	15.66
28/08/2020	85.62	42.33	ND*	ND*	ND*	ND*	0.82	ND*	36.28	16.61	37.38	27.25
01/09/2020	81.25	40.26	ND*	ND*	ND*	ND*	0.86	ND*	26.39	16.31	27.58	19.86
04/09/2020	94.39	55.29	0.62	ND*	2.46	ND*	0.73	ND*	34.34	23.23	32.45	27.56
08/09/2020	89.22	44.51	ND*	ND*	ND*	ND*	0.79	ND*	39.21	20.26	40.25	24.84
11/09/2020	76.59	41.61	ND*	ND*	ND*	ND*	0.66	ND*	36.24	12.62	24.34	28.44
15/09/2020	80.65	35.74	ND*	ND*	ND*	ND*	0.53	ND*	40.16	17.35	35.46	26.25
18/09/2020	92.42	53.56	0.76	ND*	2.62	ND*	0.56	ND*	25.24	21.32	30.14	23.51
22/09/2020	70.21	33.45	ND*	ND*	ND*	ND*	0.70	ND*	28.46	15.29	37.54	20.17
25/09/2020	82.61	39.32	ND*	ND*	ND*	ND*	0.92	ND*	41.24	24.28	34.23	25.88
29/09/2020	90.24	47.20	ND*	ND*	ND*	ND*	0.85	ND*	31.24	19.33	39.27	22.41
	11/08/2020 14/08/2020 18/08/2020 21/08/2020 25/08/2020 25/08/2020 01/09/2020 04/09/2020 08/09/2020 11/09/2020 15/09/2020 18/09/2020 22/09/2020 25/09/2020	11/08/2020 60.39 14/08/2020 78.35 18/08/2020 69.27 21/08/2020 89.34 25/08/2020 67.52 28/08/2020 85.62 01/09/2020 81.25 04/09/2020 94.39 08/09/2020 89.22 11/09/2020 76.59 15/09/2020 80.65 18/09/2020 70.21 25/09/2020 82.61	11/08/2020 60.39 34.25 14/08/2020 78.35 37.58 18/08/2020 69.27 32.66 21/08/2020 89.34 47.23 25/08/2020 67.52 30.42 28/08/2020 85.62 42.33 01/09/2020 81.25 40.26 04/09/2020 94.39 55.29 08/09/2020 89.22 44.51 11/09/2020 76.59 41.61 15/09/2020 80.65 35.74 18/09/2020 92.42 53.56 22/09/2020 70.21 33.45 25/09/2020 82.61 39.32	11/08/2020 60.39 34.25 ND* 14/08/2020 78.35 37.58 ND* 18/08/2020 69.27 32.66 ND* 21/08/2020 89.34 47.23 0.68 25/08/2020 67.52 30.42 ND* 28/08/2020 85.62 42.33 ND* 01/09/2020 81.25 40.26 ND* 04/09/2020 94.39 55.29 0.62 08/09/2020 89.22 44.51 ND* 11/09/2020 76.59 41.61 ND* 15/09/2020 80.65 35.74 ND* 18/09/2020 92.42 53.56 0.76 22/09/2020 70.21 33.45 ND* 25/09/2020 82.61 39.32 ND*	11/08/2020 60.39 34.25 ND* ND* 14/08/2020 78.35 37.58 ND* ND* 18/08/2020 69.27 32.66 ND* ND* 21/08/2020 89.34 47.23 0.68 ND* 25/08/2020 67.52 30.42 ND* ND* 28/08/2020 85.62 42.33 ND* ND* 01/09/2020 81.25 40.26 ND* ND* 04/09/2020 94.39 55.29 0.62 ND* 08/09/2020 89.22 44.51 ND* ND* 11/09/2020 76.59 41.61 ND* ND* 15/09/2020 80.65 35.74 ND* ND* 18/09/2020 92.42 53.56 0.76 ND* 22/09/2020 70.21 33.45 ND* ND* 25/09/2020 82.61 39.32 ND* ND*	11/08/2020 60.39 34.25 ND* ND* ND* 14/08/2020 78.35 37.58 ND* ND* ND* 18/08/2020 69.27 32.66 ND* ND* ND* 21/08/2020 89.34 47.23 0.68 ND* 2.56 25/08/2020 67.52 30.42 ND* ND* ND* 28/08/2020 85.62 42.33 ND* ND* ND* 01/09/2020 81.25 40.26 ND* ND* ND* 04/09/2020 94.39 55.29 0.62 ND* ND* 08/09/2020 89.22 44.51 ND* ND* ND* 11/09/2020 76.59 41.61 ND* ND* ND* 15/09/2020 80.65 35.74 ND* ND* ND* 18/09/2020 92.42 53.56 0.76 ND* ND* 22/09/2020 70.21 33.45 ND* ND* ND*	11/08/2020 60.39 34.25 ND* ND* ND* ND* 14/08/2020 78.35 37.58 ND* ND* ND* ND* 18/08/2020 69.27 32.66 ND* ND* ND* ND* 21/08/2020 89.34 47.23 0.68 ND* 2.56 10.34 25/08/2020 67.52 30.42 ND* ND* ND* ND* 28/08/2020 85.62 42.33 ND* ND* ND* ND* 01/09/2020 81.25 40.26 ND* ND* ND* ND* 04/09/2020 94.39 55.29 0.62 ND* 2.46 ND* 08/09/2020 89.22 44.51 ND* ND* ND* ND* 11/09/2020 76.59 41.61 ND* ND* ND* ND* 18/09/2020 92.42 53.56 0.76 ND* 2.62 ND* 22/09/2020 70.21 33.45	11/08/2020 60.39 34.25 ND* ND* ND* ND* 0.50 14/08/2020 78.35 37.58 ND* ND* ND* ND* 0.81 18/08/2020 69.27 32.66 ND* ND* ND* ND* 0.87 21/08/2020 89.34 47.23 0.68 ND* 2.56 10.34 0.73 25/08/2020 67.52 30.42 ND* ND* ND* ND* 0.57 28/08/2020 85.62 42.33 ND* ND* ND* ND* 0.82 01/09/2020 81.25 40.26 ND* ND* ND* ND* 0.86 04/09/2020 94.39 55.29 0.62 ND* 2.46 ND* 0.73 08/09/2020 89.22 44.51 ND* ND* ND* ND* 0.66 15/09/2020 76.59 41.61 ND* ND* ND* ND* 0.53 18/09/2020 <td< td=""><td>11/08/2020 60.39 34.25 ND* ND* ND* ND* 0.50 ND* 14/08/2020 78.35 37.58 ND* ND* ND* ND* 0.81 ND* 18/08/2020 69.27 32.66 ND* ND* ND* ND* 0.87 ND* 21/08/2020 89.34 47.23 0.68 ND* 2.56 10.34 0.73 ND* 25/08/2020 67.52 30.42 ND* ND* ND* ND* 0.57 ND* 28/08/2020 85.62 42.33 ND* ND* ND* ND* 0.82 ND* 01/09/2020 81.25 40.26 ND* ND* ND* ND* 0.86 ND* 04/09/2020 94.39 55.29 0.62 ND* ND* ND* ND* 0.73 ND* 08/09/2020 89.22 44.51 ND* ND* ND* ND* ND* 0.66 ND*</td><td>11/08/2020 60.39 34.25 ND* ND* ND* ND* 0.50 ND* 28.39 14/08/2020 78.35 37.58 ND* ND* ND* ND* 0.81 ND* 31.53 18/08/2020 69.27 32.66 ND* ND* ND* 0.87 ND* 34.54 21/08/2020 89.34 47.23 0.68 ND* 2.56 10.34 0.73 ND* 38.41 25/08/2020 67.52 30.42 ND* ND* ND* ND* 0.57 ND* 43.52 28/08/2020 85.62 42.33 ND* ND* ND* ND* 0.82 ND* 36.28 01/09/2020 81.25 40.26 ND* ND* ND* ND* 0.86 ND* 26.39 04/09/2020 94.39 55.29 0.62 ND* ND* ND* 0.73 ND* 34.34 08/09/2020 89.22 44.51 ND*</td><td>11/08/2020 60.39 34.25 ND* ND* ND* ND* 0.50 ND* 28.39 21.24 14/08/2020 78.35 37.58 ND* ND* ND* ND* 0.81 ND* 31.53 17.88 18/08/2020 69.27 32.66 ND* ND* ND* ND* 0.87 ND* 34.54 22.44 21/08/2020 89.34 47.23 0.68 ND* 2.56 10.34 0.73 ND* 38.41 24.52 25/08/2020 67.52 30.42 ND* ND* ND* ND* 0.57 ND* 43.52 19.31 28/08/2020 85.62 42.33 ND* ND* ND* ND* 0.82 ND* 36.28 16.61 01/09/2020 81.25 40.26 ND* ND* ND* ND* 0.86 ND* 26.39 16.31 04/09/2020 94.39 55.29 0.62 ND* ND* ND* <t< td=""><td>11/08/2020 60.39 34.25 ND* ND* ND* ND* 0.50 ND* 28.39 21.24 22.45 14/08/2020 78.35 37.58 ND* ND* ND* ND* 0.81 ND* 31.53 17.88 32.85 18/08/2020 69.27 32.66 ND* ND* ND* ND* 0.87 ND* 34.54 22.44 36.40 21/08/2020 89.34 47.23 0.68 ND* 2.56 10.34 0.73 ND* 38.41 24.52 40.29 25/08/2020 67.52 30.42 ND* ND* ND* ND* 0.57 ND* 43.52 19.31 33.59 28/08/2020 85.62 42.33 ND* ND* ND* ND* 0.82 ND* 36.28 16.61 37.38 01/09/2020 81.25 40.26 ND* ND* ND* ND* 0.86 ND* 26.39 16.31 27.58</td></t<></td></td<>	11/08/2020 60.39 34.25 ND* ND* ND* ND* 0.50 ND* 14/08/2020 78.35 37.58 ND* ND* ND* ND* 0.81 ND* 18/08/2020 69.27 32.66 ND* ND* ND* ND* 0.87 ND* 21/08/2020 89.34 47.23 0.68 ND* 2.56 10.34 0.73 ND* 25/08/2020 67.52 30.42 ND* ND* ND* ND* 0.57 ND* 28/08/2020 85.62 42.33 ND* ND* ND* ND* 0.82 ND* 01/09/2020 81.25 40.26 ND* ND* ND* ND* 0.86 ND* 04/09/2020 94.39 55.29 0.62 ND* ND* ND* ND* 0.73 ND* 08/09/2020 89.22 44.51 ND* ND* ND* ND* ND* 0.66 ND*	11/08/2020 60.39 34.25 ND* ND* ND* ND* 0.50 ND* 28.39 14/08/2020 78.35 37.58 ND* ND* ND* ND* 0.81 ND* 31.53 18/08/2020 69.27 32.66 ND* ND* ND* 0.87 ND* 34.54 21/08/2020 89.34 47.23 0.68 ND* 2.56 10.34 0.73 ND* 38.41 25/08/2020 67.52 30.42 ND* ND* ND* ND* 0.57 ND* 43.52 28/08/2020 85.62 42.33 ND* ND* ND* ND* 0.82 ND* 36.28 01/09/2020 81.25 40.26 ND* ND* ND* ND* 0.86 ND* 26.39 04/09/2020 94.39 55.29 0.62 ND* ND* ND* 0.73 ND* 34.34 08/09/2020 89.22 44.51 ND*	11/08/2020 60.39 34.25 ND* ND* ND* ND* 0.50 ND* 28.39 21.24 14/08/2020 78.35 37.58 ND* ND* ND* ND* 0.81 ND* 31.53 17.88 18/08/2020 69.27 32.66 ND* ND* ND* ND* 0.87 ND* 34.54 22.44 21/08/2020 89.34 47.23 0.68 ND* 2.56 10.34 0.73 ND* 38.41 24.52 25/08/2020 67.52 30.42 ND* ND* ND* ND* 0.57 ND* 43.52 19.31 28/08/2020 85.62 42.33 ND* ND* ND* ND* 0.82 ND* 36.28 16.61 01/09/2020 81.25 40.26 ND* ND* ND* ND* 0.86 ND* 26.39 16.31 04/09/2020 94.39 55.29 0.62 ND* ND* ND* <t< td=""><td>11/08/2020 60.39 34.25 ND* ND* ND* ND* 0.50 ND* 28.39 21.24 22.45 14/08/2020 78.35 37.58 ND* ND* ND* ND* 0.81 ND* 31.53 17.88 32.85 18/08/2020 69.27 32.66 ND* ND* ND* ND* 0.87 ND* 34.54 22.44 36.40 21/08/2020 89.34 47.23 0.68 ND* 2.56 10.34 0.73 ND* 38.41 24.52 40.29 25/08/2020 67.52 30.42 ND* ND* ND* ND* 0.57 ND* 43.52 19.31 33.59 28/08/2020 85.62 42.33 ND* ND* ND* ND* 0.82 ND* 36.28 16.61 37.38 01/09/2020 81.25 40.26 ND* ND* ND* ND* 0.86 ND* 26.39 16.31 27.58</td></t<>	11/08/2020 60.39 34.25 ND* ND* ND* ND* 0.50 ND* 28.39 21.24 22.45 14/08/2020 78.35 37.58 ND* ND* ND* ND* 0.81 ND* 31.53 17.88 32.85 18/08/2020 69.27 32.66 ND* ND* ND* ND* 0.87 ND* 34.54 22.44 36.40 21/08/2020 89.34 47.23 0.68 ND* 2.56 10.34 0.73 ND* 38.41 24.52 40.29 25/08/2020 67.52 30.42 ND* ND* ND* ND* 0.57 ND* 43.52 19.31 33.59 28/08/2020 85.62 42.33 ND* ND* ND* ND* 0.82 ND* 36.28 16.61 37.38 01/09/2020 81.25 40.26 ND* ND* ND* ND* 0.86 ND* 26.39 16.31 27.58

Above given Result are within the norms Specified Limit as per CPCB Notification NoB-29016/20/90/PCI-I Dt: 18/11/2009 National Ambient Air Quality Standards, New Delhi, for 24 hourly or 8 hourly or 1 hourly monitored values

Note: ND*: Not Detected, Detection Limit, Lead as Pb: 0.1 μg/m³, Carbon Monoxide as CO: 0.1 mg/m³, Benzene as C₆H₆: 2 μg/m³,

Benzo (a) Pyrene (BaP) - Particulate Phase only: 0.5 ng/m³, Arsenic as As: 2 ng/m³, Nickel as Ni: 5 ng/m³ Note: Monitoring was not done due to COVID-19 from 28th March 2020 to 18th May 2020



Authorized Signatory

● FSSAI Approved Lab ● Recognised by MoEF, New Delhi Under Sec. 12 of Environmental (Protection) Act-1986 schedule II auditor



Table No.: 1.2 - Ambient Air Quality Monitoring Results At Near PMC Building

ON PO	LLUCON POLLUCON	POLLUCON	POLLUCON	N POLLUCO	N POLLUCC	Locatio	n-2: Ne	ar PMC	Building	CON POLLU	ICON POLLI	JCON POLL	UCON PO
Sr. No.	Date of Sampling	PM ₁₀	PM _{2.5}	Pb	BaP	As	Ni	СО	C ₆ H ₆	NH ₃	SO ₂	NO _x	03
ON PO	POLLUCON POLLUCON	μg/m³	μg/m³	μg/m³	ng/m³	ng/m³	ng/m³	mg/m³	μg/m³	μg/m³	μg/m³	μg/m³	μg/m³
DN PO	19/05/2020	56.31	25.64	ND*	ND*	ND*	ND*	0.48	ND*	16.44	19.19	36.20	10.48
2	22/05/2020	78.62	40.22	0.56	ND*	ND*	ND*	0.30	ND*	13.66	10.65	21.51	13.44
3	26/05/2020	67.62	35.49	ND*	ND*	ND*	ND*	0.44	ND*	32.48	13.51	31.23	15.27
4	29/05/2020	60.21	28.66	ND*	ND*	ND*	ND*	0.37	ND*	23.30	18.48	26.49	11.30
C5N ON PO	02/06/2020	84.53	44.43	ND*	ND*	ND*	ND*	0.63	ND*	22.67	13.61	26.24	10.61
6	05/06/2020	58.35	23.32	ND*	ND*	ND*	ND*	0.55	ND*	27.57	18.64	36.54	17.21
7 PO	09/06/2020	72.63	37.81	ND*	ND*	ND*	ND*	0.56	ND*	32.48	16.36	23.45	20.24
8	12/06/2020	48.88	19.26	ND*	ND*	ND*	ND*	0.64	ND*	21.58	12.33	21.50	15.22
9	16/06/2020	88.68	48.34	0.65	ND*	ND*	ND*	0.87	ND*	31.26	19.27	24.58	24.22
10	19/06/2020	68.56	32.64	ND*	ND*	ND*	ND*	0.19	ND*	14.54	17.27	28.23	12.59
110	23/06/2020	80.30	45.56	ND*	ND*	ND*	ND*	0.46	ND*	24.63	14.20	31.61	18.25
12	26/06/2020	73.69	36.39	ND*	ND*	ND*	ND*	0.34	ND*	20.68	10.85	20.78	16.84
13	30/06/2020	67.34	24.37	ND*	ND*	ND*	ND*	0.54	ND*	17.69	6.21	27.84	23.71
14	03/07/2020	70.23	34.27	ND*	ND*	ND*	ND*	0.48	ND*	19.63	19.20	39.33	14.57
15	07/07/2020	69.20	18.29	ND*	ND*	ND*	ND*	0.40	ND*	37.31	14.25	32.54	12.25
16	10/07/2020	58.22	21.85	ND*	ND*	ND*	ND*	0.69	ND*	41.23	12.61	29.60	16.48
17	14/07/2020	72.67	46.22	ND*	ND*	ND*	ND*	0.49	ND*	23.64	20.25	37.51	11.28
18	17/07/2020	62.66	36.52	ND*	ND*	ND*	ND*	0.34	ND*	26.37	11.22	30.50	22.70
19	21/07/2020	76.26	30.56	ND*	ND*	ND*	ND*	0.81	ND*	22.47	15.68	19.53	13.67
20	24/07/2020	57.61	24.56	ND*	ND*	ND*	ND*	0.61	ND*	18.21	22.66	27.85	21.69
21	28/07/2020	78.32	43.63	ND*	ND*	ND*	ND*	0.29	ND*	35.43	17.88	38.30	20.48
22	31/07/2020	65.31	27.22	ND*	ND*	ND*	ND*	0.23	ND*	27.50	13.52	18.45	17.89
23	04/08/2020	69.31	33.43	ND*	ND*	ND*	ND*	0.54	ND*	20.83	16.39	29.58	12.33
24	07/08/2020	57.66	19.37	ND*	ND*	ND*	ND*	0.31	ND*	30.37	9.68	21.65	10.48
25	11/08/2020	66.25	25.37	ND*	ND*	ND*	ND*	0.22	ND*	15.39	18.25	25.64	19.54
26	14/08/2020	51.29	21.30	ND*	ND*	ND*	ND*	0.32	ND*	33.52	11.36	28.66	22.20
27	18/08/2020	49.31	20.22	ND*	ND*	ND*	ND*	0.71	ND*	23.55	14.65	23.56	18.68



Authorized Signatory

● FSSAI Approved Lab ● Recognised by MoEF, New Delhi Under Sec. 12 of Environmental (Protection) Act-1986 schedule II auditor



28	21/08/2020	67.21	34.53	ND*	ND*	ND*	ND*	0.47	ND*	17.60	20.26	20.17	16.24
29	25/08/2020	58.61	26.71	ND*	ND*	ND*	ND*	0.36	ND*	25.60	13.58	30.43	13.20
30	28/08/2020	65.37	28.39	ND*	ND*	ND*	ND*	0.64	ND*	31.29	7.20	17.69	23.26
31	01/09/2020	50.30	25.67	ND*	ND*	ND*	ND*	0.71	ND*	13.25	11.54	21.51	15.21
32	04/09/2020	79.59	46.20	ND*	ND*	ND*	ND*	0.24	ND*	25.47	8.80	17.57	17.21
33	08/09/2020	59.24	28.55	ND*	ND*	ND*	ND*	0.33	ND*	30.43	16.17	35.38	23.44
34	11/09/2020	69.33	38.36	ND*	ND*	ND*	ND*	0.57	ND*	19.25	18.31	30.40	20.29
35	15/09/2020	75.24	33.22	ND*	ND*	ND*	ND*	0.42	ND*	12.56	12.63	22.62	14.65
36	18/09/2020	68.26	35.66	ND*	ND*	ND*	ND*	0.30	ND*	16.39	19.49	27.31	21.81
37	22/09/2020	53.55	29.43	ND*	ND*	ND*	ND*	0.58	ND*	14.58	10.30	31.54	18.36
38	25/09/2020	70.24	30.55	ND*	ND*	ND*	ND*	0.74	ND*	27.51	15.72	29.47	22.22
39	29/09/2020	76.31	37.51	ND*	ND*	ND*	ND*	0.37	ND*	24.11	17.15	23.61	25.39

Above given Result are within the norms Specified Limit as per CPCB Notification NoB-29016/20/90/PCI-I Dt: 18/11/2009 National Ambient Air Quality Standards, New Delhi, for 24 hourly or 8 hourly or 1 hourly monitored values

Note: ND*: Not Detected, Detection Limit, Lead as Pb: 0.1 μg/m³, Carbon Monoxide as CO: 0.1 mg/m³, Benzene as C₆H₆: 2 μg/m³, Benzo (a) Pyrene (BaP) - Particulate Phase only: 0.5 ng/m³, Arsenic as As: 2 ng/m³, Nickel as Ni: 5 ng/m³

Note: Monitoring was not done due to COVID-19 from 28th March 2020 to 18th May 2020



Authorized Signatory

● FSSAI Approved Lab ● Recognised by MoEF, New Delhi Under Sec. 12 of Environmental (Protection) Act-1986 schedule II auditor



TCON		ON POLLUCON POLLUCON Location-3: Sub-Station-7B Building											
Sr. No.	Date of Sampling	PM ₁₀	PM _{2.5}	Pb	BaP	As	UCC N POL	СО	C ₆ H ₆	NH ₃	SO ₂	NO _X	O ₃
JCON ON PO	POLLUCON POLLU	μg/m³	μg/m³	μg/m³	ng/m³	ng/m³	ng/m³	mg/m³	μg/m³	μg/m³	μg/m³	μg/m³	μg/m³
ON PO	19/05/2020	63.54	30.26	ND*	ND*	ND*	ND*	0.54	ND*	26.59	10.23	16.51	12.64
2	22/05/2020	71.53	34.49	ND*	ND*	ND*	ND*	0.21	ND*	21.55	6.82	19.29	18.51
3	26/05/2020	51.51	19.69	ND*	ND*	ND*	ND*	0.34	ND*	15.23	9.59	29.21	10.81
4	29/05/2020	74.53	40.58	ND*	ND*	ND*	ND*	0.29	ND*	12.88	12.61	23.67	15.53
OIS PO	02/06/2020	76.54	40.59	ND*	ND*	ND*	ND*	0.36	ND*	18.68	8.60	15.69	17.54
6	05/06/2020	64.52	33.38	ND*	ND*	ND*	ND*	0.32	ND*	15.61	20.44	27.50	13.50
7	09/06/2020	59.26	41.30	ND*	ND*	ND*	ND*	0.50	ND*	24.36	18.46	20.68	11.64
8	12/06/2020	63.43	26.88	ND*	ND*	ND*	ND*	0.41	ND*	13.51	6.54	14.21	18.58
9	16/06/2020	70.28	39.61	ND*	ND*	ND*	ND*	0.61	ND*	35.63	14.19	17.55	21.63
10	19/06/2020	52.61	23.49	ND*	ND*	ND*	ND*	0.44	ND*	10.22	13.40	21.49	10.77
iddn	23/06/2020	65.63	38.43	ND*	ND*	ND*	ND*	0.30	ND*	17.55	11.65	35.19	12.61
12	26/06/2020	58.40	30.69	ND*	ND*	ND*	ND*	0.47	ND*	26.33	7.57	16.14	14.55
13	30/06/2020	62.93	21.59	ND*	ND*	ND*	ND*	0.66	ND*	20.54	10.31	22.24	16.60
14	03/07/2020	65.36	23.64	ND*	ND*	ND*	ND*	0.22	ND*	23.42	16.24	26.25	20.60
15	07/07/2020	46.52	15.65	ND*	ND*	ND*	ND*	0.25	ND*	10.31	12.40	20.29	18.47
16	10/07/2020	53.49	26.50	ND*	ND*	ND*	ND*	0.66	ND*	32.82	7.51	17.57	10.58
17	14/07/2020	62.64	31.55	ND*	ND*	ND*	ND*	0.39	ND*	27.84	15.19	24.61	21.23
18	17/07/2020	54.52	33.36	ND*	ND*	ND*	ND*	0.32	ND*	14.25	8.48	14.65	12.51
19	21/07/2020	70.27	37.23	ND*	ND*	ND*	ND*	0.64	ND*	33.57	11.71	25.49	19.67
20	24/07/2020	63.40	27.56	ND*	ND*	ND*	ND*	0.45	ND*	29.45	14.20	21.34	13.49
21	28/07/2020	71.55	39.27	ND*	ND*	ND*	ND*	0.18	ND*	38.21	10.61	27.65	16.56
22	31/07/2020	52.79	22.60	ND*	ND*	ND*	ND*	0.13	ND*	22.78	6.69	15.28	11.83
23	04/08/2020	50.68	20.40	ND*	ND*	ND*	ND*	0.14	ND*	28.66	6.27	14.27	19.37
24	07/08/2020	63.58	25.25	ND*	ND*	ND*	ND*	0.55	ND*	11.27	13.32	24.39	16.59
25	11/08/2020	40.31	22.31	ND*	ND*	ND*	ND*	0.42	ND*	21.26	11.12	18.52	13.45
26	14/08/2020	59.33	27.21	ND*	ND*	ND*	ND*	0.21	ND*	17.52	9.25	20.58	20.38
27	18/08/2020	44.20	15.25	ND*	ND*	ND*	ND*	0.17	ND*	20.56	17.64	33.64	14.16



Authorized Signatory

Recognised by MoEF, New Delhi Under ON PO GPCB apprved Sec. 12 of Environmental (Protection) Act-1986 Schedule II auditor ● FSSAI Approved Lab ● Recognised by MoEF, New Delhi Under



28	21/08/2020	61.32	26.24	ND*	ND*	ND*	ND*	0.34	ND*	26.25	15.33	28.37	12.40
29	25/08/2020	42.62	17.52	ND*	ND*	ND*	ND*	0.27	ND*	13.54	10.44	22.74	17.68
30	28/08/2020	57.34	35.67	ND*	ND*	ND*	ND*	0.77	ND*	10.51	12.23	30.23	21.66
31	01/09/2020	71.51	31.58	ND*	ND*	ND*	ND*	0.64	ND*	17.51	9.39	24.59	10.22
32	04/09/2020	66.15	36.35	ND*	ND*	ND*	ND*	0.41	ND*	13.12	7.37	18.33	15.49
33	08/09/2020	82.56	39.26	ND*	ND*	ND*	ND*	0.17	ND*	26.42	12.39	28.62	11.20
34	11/09/2020	56.24	30.45	ND*	ND*	ND*	ND*	0.52	ND*	23.41	8.56	15.29	14.80
35	15/09/2020	70.25	27.26	ND*	ND*	ND*	ND*	0.22	ND*	19.32	10.18	25.45	21.30
36	18/09/2020	62.47	33.77	ND*	ND*	ND*	ND*	0.47	ND*	14.66	16.44	19.68	16.25
37	22/09/2020	57.39	23.49	ND*	ND*	ND*	ND*	0.63	ND*	20.25	11.29	17.80	12.54
38	25/09/2020	65.45	26.40	ND*	ND*	ND*	ND*	0.36	ND*	24.25	13.34	23.20	20.42
39	29/09/2020	60.35	34.57	ND*	ND*	ND*	ND*	0.27	ND*	15.23	6.57	14.23	17.62

Above given Result are within the norms Specified Limit as per CPCB Notification NoB-29016/20/90/PCI-I Dt: 18/11/2009 National Ambient Air Quality Standards, New Delhi, for 24 hourly or 8 hourly or 1 hourly monitored values

Note: ND*: Not Detected, Detection Limit, Lead as Pb: 0.1 μg/m³, Carbon Monoxide as CO: 0.1 mg/m³, Benzene as C₆H₆: 2 μg/m³, Benzo (a) Pyrene (BaP) - Particulate Phase only: 0.5 ng/m³, Arsenic as As: 2 ng/m³, Nickel as Ni: 5 ng/m³

Note: Monitoring was not done due to COVID-19 from 28th March 2020 to 18th May 2020



Authorized Signatory

● FSSAI Approved Lab ● Recognised by MoEF, New Delhi Under Sec. 12 of Environmental (Protection) Act-1986 schedule II auditor



Table No.: 1.4 - Ambient Air Quality Monitoring Results At GCPTL Gate

CON P	Date of Sampling	COLLICON POLLICON POL											
Sr. No.		PM ₁₀	PM _{2.5}	Pb	BaP	As	N POLUCI	СО	C ₆ H ₆	NH ₃	SO ₂	NO _x	O ₃
CON PU	POLLUCON POLLUCO	μg/m³	μg/m³	μg/m³	ng/m³	ng/m³	ng/m³	mg/m³	μg/m³	μg/m³	μg/m³	μg/m³	μg/m³
CON P.	19/05/2020	68.31	39.45	ND*	ND*	ND*	ND*	0.41	ND*	20.64	8.55	20.30	16.27
2	22/05/2020	57.60	22.60	ND*	ND*	ND*	ND*	0.32	ND*	29.32	14.24	16.45	22.34
30	26/05/2020	63.42	26.26	ND*	ND*	ND*	ND*	0.18	ND*	12.40	6.43	23.55	19.31
4	29/05/2020	52.62	29.44	ND*	ND*	ND*	ND*	0.36	ND*	18.46	9.50	15.85	13.21
500	02/06/2020	59.66	34.39	ND*	ND*	ND*	ND*	0.14	ND*	11.26	15.28	33.51	12.34
6	05/06/2020	68.66	26.81	ND*	ND*	ND*	ND*	0.37	ND*	25.32	12.19	39.26	15.50
7	09/06/2020	78.62	33.57	ND*	ND*	ND*	ND*	0.29	ND*	20.23	8.73	16.31	18.63
8	12/06/2020	44.30	16.37	ND*	ND*	ND*	ND*	0.22	ND*	10.34	10.44	19.40	10.23
9	16/06/2020	62.52	28.29	ND*	ND*	ND*	ND*	0.26	ND*	22.39	18.30	27.52	16.79
10	19/06/2020	48.38	20.56	ND*	ND*	ND*	ND*	0.25	ND*	19.32	11.15	32.47	21.73
11	23/06/2020	54.27	25.73	ND*	ND*	ND*	ND*	0.16	ND*	12.63	9.44	22.42	17.09
12	26/06/2020	64.66	23.58	ND*	ND*	ND*	ND*	0.21	ND*	16.16	13.24	25.65	20.36
13	30/06/2020	51.68	18.50	ND*	ND*	ND*	ND*	0.57	ND*	13.45	7.24	18.27	25.25
14	03/07/2020	75.37	17.65	ND*	ND*	ND*	ND*	0.44	ND*	15.67	11.52	14.58	22.49
15	07/07/2020	52.63	22.45	ND*	ND*	ND*	ND*	0.52	ND*	34.22	8.66	13.50	24.62
16	10/07/2020	48.34	19.35	ND*	ND*	ND*	ND*	0.63	ND*	29.30	14.32	24.33	19.29
17	14/07/2020	68.67	26.25	ND*	ND*	ND*	ND*	0.78	ND*	31.27	18.24	20.28	16.64
18	17/07/2020	46.23	16.19	ND*	ND*	ND*	ND*	0.17	ND*	19.34	6.33	28.25	17.97
19	21/07/2020	61.22	25.39	ND*	ND*	ND*	ND*	0.30	ND*	27.32	13.44	23.45	14.22
20	24/07/2020	45.26	18.40	ND*	ND*	ND*	ND*	0.24	ND*	21.39	10.31	19.65	11.41
21	28/07/2020	66.76	35.47	ND*	ND*	ND*	ND*	0.33	ND*	25.23	7.24	22.68	13.24
22	31/07/2020	42.65	15.87	ND*	ND*	ND*	ND*	0.27	ND*	33.25	12.71	25.81	10.32
23	04/08/2020	77.54	38.30	ND*	ND*	ND*	ND*	0.37	ND*	25.34	10.20	17.87	21.26
24	07/08/2020	53.69	32.42	ND*	ND*	ND*	ND*	0.40	ND*	13.52	7.49	15.27	11.20
25	11/08/2020	46.37	18.57	ND*	ND*	ND*	ND*	0.33	ND*	11.32	9.59	27.26	16.36
26	14/08/2020	40.22	15.10	ND*	ND*	ND*	ND*	0.15	ND*	23.65	14.24	16.26	19.04
27	18/08/2020	63.35	35.62	ND*	ND*	ND*	ND*	0.63	ND*	17.38	12.16	20.32	10.26



Authorized Signatory

● FSSAI Approved Lab ● Recognised by MoEF, New Delhi Under Sec. 12 of Environmental (Protection) Act-1986 schedule II auditor



28	21/08/2020	56.24	22.42	ND*	ND*	ND*	ND*	0.44	ND*	14.30	8.29	30.11	15.26
29	25/08/2020	48.62	19.85	ND*	ND*	ND*	ND*	0.61	ND*	35.36	18.33	25.65	20.13
30	28/08/2020	49.20	31.24	ND*	ND*	ND*	ND*	0.41	ND*	22.34	11.56	19.49	17.25
31	01/09/2020	64.53	28.43	ND*	ND*	ND*	ND*	0.19	ND*	20.71	7.67	16.24	18.21
32	04/09/2020	51.26	25.37	ND*	ND*	ND*	ND*	0.21	ND*	30.39	11.20	25.19	10.82
33	08/09/2020	47.57	21.58	ND*	ND*	ND*	ND*	0.13	ND*	13.45	6.26	20.22	13.49
34	11/09/2020	62.54	35.47	ND*	ND*	ND*	ND*	0.32	ND*	19.54	16.69	27.48	15.36
35	15/09/2020	54.25	22.46	ND*	ND*	ND*	ND*	0.48	ND*	16.40	19.25	30.38	23.27
36	18/09/2020	81.69	48.47	ND*	ND*	ND*	ND*	0.23	ND*	10.55	10.39	26.44	12.59
37	22/09/2020	49.60	20.34	ND*	ND*	ND*	ND*	0.54	ND*	22.57	14.58	28.32	17.42
38	25/09/2020	58.49	23.28	ND*	ND*	ND*	ND*	0.29	ND*	18.46	17.61	31.25	11.39
39	29/09/2020	52.40	27.51	ND*	ND*	ND*	ND*	0.61	ND*	11.60	8.23	19.58	14.30

Above given Result are within the norms Specified Limit as per CPCB Notification NoB-29016/20/90/PCI-I Dt: 18/11/2009 National Ambient Air Quality Standards, New Delhi, for 24 hourly or 8 hourly or 1 hourly monitored values

Note: ND*: Not Detected, Detection Limit, Lead as Pb: 0.1 μg/m³, Carbon Monoxide as CO: 0.1 mg/m³, Benzene as C₆H₆: 2 μg/m³, Benzo (a) Pyrene (BaP) - Particulate Phase only: 0.5 ng/m³, Arsenic as As: 2 ng/m³, Nickel as Ni: 5 ng/m³

Note: Monitoring was not done due to COVID-19 from 28th March 2020 to 18th May 2020



Authorized Signatory

● FSSAI Approved Lab ● Recognised by MoEF, New Delhi Under Sec. 12 of Environmental (Protection) Act-1986 schedule II auditor



Table No.: 1.5 - Ambient Air Quality Monitoring Results At Near Silo Porta Cabin

CON P	Date of Sampling	Location-5: Near Silo Porta Cabin												
Sr. No.		PM ₁₀	PM _{2.5}	Pb	BaP	As	Ni	СО	C ₆ H ₆	NH ₃	SO ₂	NO _x	O ₃	
CON PO		μg/m³	μg/m³	μg/m³	ng/m³	ng/m³	ng/m³	mg/m³	μg/m³	μg/m³	μg/m³	μg/m³	μg/m³	
LULON	19/05/2020	74.86	33.90	ND*	ND*	ND*	ND*	0.17	ND*	18.22	12.30	23.48	14.27	
20	22/05/2020	64.54	28.33	ND*	ND*	ND*	ND*	0.26	ND*	15.30	8.24	26.21	11.68	
30	26/05/2020	56.31	23.44	ND*	ND*	ND*	ND*	0.22	ND*	26.35	15.51	18.46	16.41	
4	29/05/2020	65.40	36.42	ND*	ND*	ND*	ND*	0.13	ND*	31.27	13.34	20.80	19.28	
15 ON	02/06/2020	67.84	37.72	ND*	ND*	ND*	ND*	0.27	ND*	14.30	10.26	20.31	14.24	
6	05/06/2020	53.67	20.44	ND*	ND*	ND*	ND*	0.18	ND*	21.21	16.21	23.51	19.20	
7	09/06/2020	65.67	28.63	ND*	ND*	ND*	ND*	0.38	ND*	27.67	12.58	19.56	16.19	
8	12/06/2020	52.74	22.46	ND*	ND*	ND*	ND*	0.45	ND*	19.67	8.89	16.81	12.19	
9	16/06/2020	79.34	35.39	ND*	ND*	ND*	ND*	0.17	ND*	25.48	11.27	21.28	22.14	
10	19/06/2020	63.26	26.32	ND*	ND*	ND*	ND*	0.62	ND*	12.50	18.56	17.29	13.24	
11 P	23/06/2020	59.21	33.26	ND*	ND*	ND*	ND*	0.40	ND*	20.35	6.39	28.42	20.47	
12	26/06/2020	69.45	27.66	ND*	ND*	ND*	ND*	0.33	ND*	29.38	19.42	31.78	11.59	
13	30/06/2020	46.54	15.30	ND*	ND*	ND*	ND*	0.49	ND*	33.21	17.48	25.33	18.16	
14	03/07/2020	50.22	28.35	ND*	ND*	ND*	ND*	0.16	ND*	27.64	12.71	18.20	16.31	
15	07/07/2020	40.22	27.63	ND*	ND*	ND*	ND*	0.21	ND*	23.55	6.33	26.84	11.57	
16	10/07/2020	64.28	24.20	ND*	ND*	ND*	ND*	0.50	ND*	19.55	9.25	31.59	13.55	
17	14/07/2020	55.40	21.66	ND*	ND*	ND*	ND*	0.62	ND*	16.82	13.68	17.24	10.61	
18	17/07/2020	66.26	39.37	ND*	ND*	ND*	ND*	0.26	ND*	22.65	17.54	22.41	14.62	
19	21/07/2020	54.22	23.29	ND*	ND*	ND*	ND*	0.53	ND*	17.51	10.71	21.21	12.63	
20	24/07/2020	41.21	15.35	ND*	ND*	ND*	ND*	0.19	ND*	12.65	7.66	25.33	17.65	
21	28/07/2020	60.35	32.43	ND*	ND*	ND*	ND*	0.14	ND*	31.66	11.33	30.39	15.21	
22	31/07/2020	59.23	25.33	ND*	ND*	ND*	ND*	0.36	ND*	18.32	8.30	13.27	20.61	
23	04/08/2020	61.64	27.16	ND*	ND*	ND*	ND*	0.58	ND*	12.69	8.65	21.40	11.34	
24	07/08/2020	46.28	21.60	ND*	ND*	ND*	ND*	0.52	ND*	16.20	11.26	17.21	13.51	
25	11/08/2020	56.35	29.23	ND*	ND*	ND*	ND*	0.19	ND*	17.20	13.14	14.20	22.45	
26	14/08/2020	47.63	18.26	ND*	ND*	ND*	ND*	0.16	ND*	26.36	16.24	23.44	15.13	
27	18/08/2020	54.34	24.31	ND*	ND*	ND*	ND*	0.48	ND*	14.20	10.31	28.43	20.43	



Authorized Signatory

● FSSAI Approved Lab ● Recognised by MoEF, New Delhi Under Sec. 12 of Environmental (Protection) Act-1986 schedule II auditor



28	21/08/2020	49.52	19.30	ND*	ND*	ND*	ND*	0.29	ND*	23.46	12.62	15.30	19.47
29	25/08/2020	53.59	22.35	ND*	ND*	ND*	ND*	0.56	ND*	21.54	9.54	19.22	10.65
30	28/08/2020	44.28	25.68	ND*	ND*	ND*	ND*	0.49	ND*	27.58	6.33	26.10	18.27
31	01/09/2020	55.67	37.20	ND*	ND*	ND*	ND*	0.34	ND*	10.34	13.52	19.49	12.36
32	04/09/2020	60.39	33.62	ND*	ND*	ND*	ND*	0.14	ND*	15.65	16.22	22.31	20.25
33	08/09/2020	53.40	25.55	ND*	ND*	ND*	ND*	0.38	ND*	20.58	7.24	26.24	15.89
34	11/09/2020	48.64	15.88	ND*	ND*	ND*	ND*	0.44	ND*	28.27	14.24	21.32	18.61
35	15/09/2020	56.59	23.45	ND*	ND*	ND*	ND*	0.31	ND*	33.52	8.35	18.49	16.39
36	18/09/2020	76.20	39.14	ND*	ND*	ND*	ND*	0.15	ND*	19.40	15.24	23.41	25.25
37	22/09/2020	44.52	16.28	ND*	ND*	ND*	ND*	0.40	ND*	24.50	6.65	15.27	13.29
38	25/09/2020	52.45	29.31	ND*	ND*	ND*	ND*	0.25	ND*	13.78	12.12	20.31	19.21
39	29/09/2020	47.58	24.25	ND*	ND*	ND*	ND*	0.49	ND*	18.31	10.39	17.28	10.38

Above given Result are within the norms Specified Limit as per CPCB Notification NoB-29016/20/90/PCI-I Dt: 18/11/2009 National Ambient Air Quality Standards, New Delhi, for 24 hourly or 8 hourly or 1 hourly monitored values

Note: ND*: Not Detected, Detection Limit, Lead as Pb: 0.1 μg/m³, Carbon Monoxide as CO: 0.1 mg/m³, Benzene as C₆H₆: 2 μg/m³, Benzo (a) Pyrene (BaP) - Particulate Phase only: 0.5 ng/m³, Arsenic as As: 2 ng/m³, Nickel as Ni: 5 ng/m³

Note: Monitoring was not done due to COVID-19 from 28th March 2020 to 18th May 2020



Authorized Signatory

● FSSAI Approved Lab ● Recognised by MoEF, New Delhi Under Sec. 12 of Environmental (Protection) Act-1986 schedule II auditor



Table No.: 1.6 - Ambient Air Quality Monitoring Results At JS - 2 Junction

CON PO	Date of Sampling	Location-6: JS – 2 Junction CON POLLUCON												
Sr. No.		PM ₁₀	PM _{2.5}	Pb	BaP	As	N POLUC	СО	C ₆ H ₆	NH ₃	SO ₂	NO _x	O ₃	
CON PO	POLLUCON POLLUCO	μg/m³	μg/m³	μg/m³	ng/m³	ng/m³	ng/m³	mg/m³	μg/m³	μg/m³	μg/m³	μg/m³	μg/m³	
LULON	19/05/2020	79.34	42.39	ND*	ND*	ND*	ND*	0.46	ND*	23.44	14.55	25.39	18.25	
2	22/05/2020	86.35	47.32	0.62	ND*	2.20	10.50	0.63	ND*	26.23	18.67	30.27	20.29	
3	26/05/2020	73.27	30.85	ND*	ND*	ND*	ND*	0.74	ND*	35.59	20.56	33.61	24.21	
4	29/05/2020	80.32	44.52	0.56	ND*	2.36	10.38	0.42	ND*	15.67	22.33	28.41	26.50	
500	02/06/2020	88.34	48.64	ND*	ND*	ND*	ND*	0.31	ND*	28.62	20.09	38.65	25.53	
6	05/06/2020	73.29	37.61	ND*	ND*	ND*	ND*	0.80	ND*	33.48	14.64	24.62	28.49	
7	09/06/2020	86.20	45.24	0.58	ND*	2.34	10.55	0.60	ND*	38.47	23.63	35.45	23.49	
8	12/06/2020	68.69	34.28	ND*	ND*	ND*	ND*	0.82	ND*	16.85	16.51	26.59	17.90	
9	16/06/2020	84.28	45.61	0.72	ND*	2.62	10.21	0.72	ND*	39.24	21.59	34.63	14.68	
10	19/06/2020	76.37	29.60	ND*	ND*	ND*	ND*	0.78	ND*	26.22	15.16	39.67	19.34	
C11 P	23/06/2020	85.66	41.50	ND*	ND*	ND*	ND*	0.53	ND*	35.77	17.87	36.28	24.83	
12	26/06/2020	78.63	38.32	ND*	ND*	ND*	ND*	0.58	ND*	40.17	22.41	42.73	27.35	
13	30/06/2020	58.63	27.34	ND*	ND*	ND*	ND*	0.84	ND*	36.54	19.68	33.48	21.35	
14	03/07/2020	80.38	44.28	ND*	ND*	ND*	ND*	0.41	ND*	13.83	21.88	32.48	23.50	
15	07/07/2020	57.55	30.39	ND*	ND*	ND*	ND*	0.42	ND*	26.73	10.36	28.66	26.56	
16	10/07/2020	70.28	33.43	ND*	ND*	ND*	ND*	0.58	ND*	24.63	16.47	33.70	21.88	
17	14/07/2020	81.61	49.31	0.64	ND*	2.20	10.63	0.94	ND*	34.65	23.59	39.26	25.33	
18	17/07/2020	71.20	42.65	ND*	ND*	ND*	ND*	0.65	ND*	40.30	13.59	25.65	27.21	
19	21/07/2020	82.40	35.62	ND*	ND*	ND*	10.29	0.37	ND*	30.31	18.56	30.74	17.21	
20	24/07/2020	52.61	21.23	ND*	ND*	ND*	ND*	0.31	ND*	33.62	20.29	38.57	19.18	
21	28/07/2020	85.39	47.53	0.76	ND*	2.54	ND*	0.46	ND*	22.87	15.21	34.27	28.26	
22	31/07/2020	73.61	29.49	ND*	ND*	ND*	ND*	0.55	ND*	42.26	17.22	29.44	22.34	
23	04/08/2020	82.60	42.48	0.66	ND*	2.16	10.34	0.86	ND*	35.67	14.36	31.57	14.20	
24	07/08/2020	68.34	39.25	ND*	ND*	ND*	ND*	0.78	ND*	19.58	17.32	26.30	19.23	
25	11/08/2020	51.22	31.55	ND*	ND*	ND*	ND*	0.72	ND*	25.79	15.43	34.29	24.53	
26	14/08/2020	63.52	33.14	ND*	ND*	ND*	ND*	0.53	ND*	37.21	21.66	38.22	26.31	
27	18/08/2020	59.22	27.60	ND*	ND*	ND*	ND*	0.45	ND*	28.23	19.21	30.35	23.41	



Authorized Signatory

● FSSAI Approved Lab ● Recognised by MoEF, New Delhi Under Sec. 12 of Environmental (Protection) Act-1986 schedule II auditor



28	21/08/2020	78.62	40.30	0.52	ND*	2.28	10.23	0.80	ND*	33.37	22.41	25.18	21.57
29	25/08/2020	62.65	28.47	ND*	ND*	ND*	ND*	0.69	ND*	39.38	16.53	29.10	27.59
30	28/08/2020	80.36	37.62	ND*	ND*	ND*	ND*	0.88	ND*	20.60	20.08	33.47	25.62
31	01/09/2020	76.27	34.31	ND*	ND*	ND*	ND*	0.60	ND*	22.45	18.28	30.21	22.54
32	04/09/2020	83.60	42.55	0.79	ND*	2.35	ND*	0.39	ND*	17.39	20.07	38.41	21.43
33	08/09/2020	69.50	32.53	ND*	ND*	ND*	ND*	0.45	ND*	36.39	17.44	32.54	19.38
34	11/09/2020	52.44	29.28	ND*	ND*	ND*	ND*	0.62	ND*	30.56	11.00	35.26	17.75
35	15/09/2020	68.38	30.19	ND*	ND*	ND*	ND*	0.72	ND*	26.53	14.29	28.17	28.17
36	18/09/2020	86.34	43.85	0.65	ND*	2.46	ND*	0.26	ND*	23.53	12.32	33.46	25.67
37	22/09/2020	63.48	26.23	ND*	ND*	ND*	ND*	0.50	ND*	32.43	19.51	19.32	16.41
38	25/09/2020	75.67	35.33	ND*	ND*	ND*	ND*	0.78	ND*	37.55	21.19	37.80	27.65
39	29/09/2020	82.47	44.61	ND*	ND*	ND*	ND*	0.68	ND*	27.31	13.70	21.61	20.84

Above given Result are within the norms Specified Limit as per CPCB Notification NoB-29016/20/90/PCI-I Dt: 18/11/2009 National Ambient Air Quality Standards, New Delhi, for 24 hourly or 8 hourly or 1 hourly monitored values

Note: ND*: Not Detected, Detection Limit, Lead as Pb: 0.1 μg/m³, Carbon Monoxide as CO: 0.1 mg/m³, Benzene as C₆H₆: 2 μg/m³, Benzo (a) Pyrene (BaP) - Particulate Phase only: 0.5 ng/m³, Arsenic as As: 2 ng/m³, Nickel as Ni: 5 ng/m³

Note: Monitoring was not done due to COVID-19 from 28th March 2020 to 18th May 2020



Authorized Signatory

● FSSAI Approved Lab ● Recognised by MoEF, New Delhi Under Sec. 12 of Environmental (Protection) Act-1986 schedule II auditor



3B. GROUND WATER LEVEL & QUALITY ANALYSIS (PIEZOMETERS) MONITORING: -

Table- 1: Ground Water Level & Quality Analysis (Pizometer) Results for the period: April-2020 to September-2020

3B.1 Near Sub Station-7B

ON POLL	LUCON POLLUCON POLLUC	UNIT	LUCON POLLUCON	N POLLUCON POLLUCON POLLUCON POLLUCON	BSERVATIO	NOLLUCON POLLUC	ICON POLLUCON ON POLLUCON P
SR. NO.	TEST PARAMETER		May-20	June-20	July-20	Aug-20	Sep-20
ON POLL	LUCON POLLUCON POLLUC		26/05/20	15/06/20	22/07/20	22/08/20	25/09/20
ON POI	Temperature Collucon Pollucon Po	C C	31.9	31.8	31.1	30.4	30.6
2	pH POLLUCON	LUC -+ POLLU	8.03	8.20	8.40	8.25	8.48
3	Total Dissolved Solids	mg/L	1212	1316	1564	1612	1570
4	Salinity Lucon Pollucon Pollucon	ppt	0.39	0.40	0.44	0.47	0.44
01510	Chloride as Cl	mg/L	219	224	249	264	246
6	Depth of Water Level from Ground Level	meter	1.4	OLLU 1.0 OLLU	1.0	POLLUCON POLLUCO	N POLICON
7 PO	Status of Tide	LUCON POLLUCON POL	High Tide	High Tide	High Tide	Low Tide	High Tide

Note: Monitoring was not done due to COVID-19 from 28th March 2020 to 18th May 2020

3B.2 Near QHSE Office

V POLL	CON POLLUCON POLLUCON POL	POLLUCON POLL	CON POLLUCON	CON POLLUCON POLLUCON POLL OBSERVATION LUCON POLLUCON POL							
SR. NO.	TEST PARAMETER	UNIT	May-20	June-20	July-20	Aug-20	Sep-20				
POLL	CON POLLUCON POLLUCON OLLUCON	POLLUCON POLL	26/05/20	15/06/20	22/07/20	22/08/20	25/09/20				
N POLL	Temperature	POLLUC OC POLL	32.0	31.8	31.3	30.7	30.5				
200	pHon pollucon pollucon pollucon	POLLUCON POLL N POLLUCON PO	8.15	8.09	8.31	8.19	8.66				
3	Total Dissolved Solids	mg/L	1188	1074	1260	1349	1134				
4	Salinity	ppt ppt	0.36	0.35	0.39	0.27	0.41				
51	Chloride as Cl	mg/L	184	196	219	249	230				
6	Depth of Water Level from Ground Level	meter	2.4	1.5 POLI	ON POLLUCON POLICON 1.5 UCON	POLLU 1.0 POLLUC	n POLICON				
7	Status of Tide	N POLLUCON POL	High Tide	High Tide	High Tide	Low Tide	High Tide				

Note: Monitoring was not done due to COVID-19 from 28th March 2020 to 18th May 2020



Authorized Signatory

FSSAI Approved Lab • Recognised by MoEF, New Delhi Under Sec. 12 of Environmental (Protection) Act-1986 schedule II auditor



3C. SEA WATER (SURFACE & BOTTOM) QUALITY ANALYSIS MONITORING:-Table No.: 3C.1 - Sea Water (Surface & Bottom) Quality Analysis Results of sea water south side for the period: April 2020 to September 2020:-

				RESUL	TS OF SEA	WATER (QUALITY A	NALYSIS	SEA WAT	ER SOUTI	SEP-20 25/09/202 Surface Bold 8.21 8 30.7 316 3 316 3.6 5.9 5.9 30.6 3	
Sr.	TEST		MAY	/-20	JUNI	E-20	JULY	/-20	AUG	G-20	SEP	-20
NO.	PARAMETERS	UNIT	26/05	/2020	15/06	/2020	22/07	/2020	22/08/2020		25/09/2020	
			Surface	Bottom	Surface	Bottom	Surface	Bottom	Surface	Bottom	Surface	Bottom
1	pН	1	8.18	8.05	8.30	8.15	8.24	8.19	8.27	8.21	8.21	8.17
2	Temperature	°C	30.5	30.2	30.7	30.5	31.4	31.1	31.5	31.3	30.7	30.5
3	Total Suspended Solids	mg/L	298	347	308	323	329	350	374	326	316	301
4	BOD (3 Days @ 27 °C)	mg/L	3.0	Not Detected	3.9	Not Detected	4.2	Not Detected	3.1	Not Detected	2.5	Not Detected
5	Dissolved Oxygen	mg/L	5.8	5.5	5.9	5.7	5.8	5.7	5.9	5.7	5.9	5.6
6	Salinity	ppt	30.8	31.0	31.7	31.3	31.9	32.1	32.1	31.8	30.6	30.2
7	Oil & Grease	mg/L	Not Detected	Not Detected	Not Detected	Not Detected	Not Detected	Not Detected	Not Detected	Not Detected		Not Detected
8	Nitrate as NO ₃	µmol/ L	2.4	1.95	3.44	3.20	4.53	4.28	4.28	3.92	2.87	2.61
9	Nitrite as NO ₂	µmol/ L	0.98	0.80	0.58	0.83	0.89	0.62	0.72	0.56	0.43	0.36
10	AmmonicalNitroge nas NH₃	μmol/ L	2.56	2.44	2.41	2.36	2.23	2.11	2.51	2.32	2.60	2.47
11	Phosphates as PO ₄	μmol/ L	2.72	2.30	1.28	1.16	1.74	1.63	1.35	1.17	1.39	1.18
12	Total Nitrogen	μmol/ L	5.94	5.19	6.43	6.39	7.65	7.01	7.51	6.80	5.90	5.44
13	Petroleum Hydrocarbon	μg/L	Not Detected	Not Detected	Not Detected	Not Detected	Not Detected	Not Detected	Not Detected	Not Detected		Not Detected
14	Total Dissolved Solids	mg/L	33011	33412	33560	32978	33712	33928	34160	33746	32014	31635
15	COD	mg/L	10	6	25	Not Detected	26.7	Not Detected	24.2	Not Detected	21.3	Not Detected
A	Phytoplankton											
16.1	Chlorophyll	mg/m ³	3.41	2.95	3.31	2.83	3.57	2.67	3.20	2.72		2.56
16.2	Phaeophytin	mg/m ³	1.30	1.84	2.74	2.10	2.70	2.38	1.62	2.32	1.60	2.22
16.3	Cell Count	Unit x 10 ³ /L	184	78	160	110	152	92	178	106	148	90
16.4	Name of Group Number and name of group species of each group		Navicula sp. Asterion ella sp. Coscinod iscus sp. Nitzschia sp.	Nitzschia sp. Synedra sp. Cosmari um sp.	Nitzschia sp. Thallasio sira sp. Biddulphi a sp. Coscinod iscus sp.	Navicula sp. Synedra sp. Pleurosig ma sp.	Nitzschia sp. Coscinod iscus sp. Biddulphi a sp. Pleurosig ma sp.	Navicula sp. Synedra sp. Thallasio sira sp.	Scenede smus Thallasio nema sp. Thallasio nema sp. Asterion ella	Navicula sp. Nitzschia sp. Synedra sp.	sp. Biddulphi a sp. Coscinod iscus sp. Cymbella	Navicula sp. Synedra sp. Fragillar a sp.
				•					•	•		ontinue.



Authorized Signatory

● FSSAI Approved Lab ● Recognised by MoEF, New Delhi Under Sec. 12 of Environmental (Protection) Act-1986 schedule II auditor



			RESULTS	OF SEA WATER Q	UALITY ANALYSIS	SEA WATER SOL	ITH SIDE
Sr.	TEST PARAMETERS		MAY-20	JUNE-20	JULY-20	AUG-20	SEP-20
NO.	TEST PARAMETERS	UNIT	26/05/2020	15/06/2020	22/07/2020	22/08/2020	25/09/2020
			South Side	South Side	South Side	South Side	South Side
В	Zooplanktons						
17.1	Abundance (Population)	noX10 ³ / 100m ³	42	24	21	25	23
17.2	Name of Group Number and name of group species of each group	1-	Polychaetes Nauplius larvae Ostracods	Nauplius larvae Bivalves Gastropods	Nauplius larvae Polychaetes Gastropods	Polychaetes Ostracods Bivalves	Polychaetes Gastropods Decapods Mysids
17.3	Total Biomass	ml/100 m ³	1.6	3.5	3.1	3.0	2.1
С	Microbiological Paran	neters					
18.1	Total Bacterial Count	CFU/ml	1920	1980	2140	2140	1980
18.2	Total Coliform	/ml	Absent	Absent	Absent	Absent	Absent
18.3	E.coli	/ml	Absent	Absent	Absent	Absent	Absent
18.4	Enterococcus species	/ml	Absent	Absent	Absent	Absent	Absent
18.5	Salmonella species	/ml	Absent	Absent	Absent	Absent	Absent
18.6	Shigella species	/ml	Absent	Absent	Absent	Absent	Absent
18.7	Vibrio species	/ml	Absent	Absent	Absent	Absent	Absent

Observation: From the above results it is concluded that there is No Significant Changes in the Quality of Sea Water.



Authorized Signatory

◆ FSSAI Approved Lab ◆ Recognised by MoEF, New Delhi Under ◆ GPCB apprved Sec. 12 of Environmental (Protection) Act-1986 schedule II auditor



Table No.: 3C.2 - Sea Water (Surface & Bottom) Quality Analysis Results of Sea Water North Side for the period: April 2020 to September 2020:-

				MAY-20 26/05/2020		OF SEA W	ATER QUA	LITY ANA	ALYSIS NO	ORTH SID	E	
SR.	TEST	UNIT	MAY	/-20	JUN	E-20	JUL	Y-20	AUG	G-20	SEP	P-20
NO	PARAMETERS	01121	26/05	/2020	15/06/2020		22/07/2020		22/08/2020		25/09/2020	
			Surface	Bottom	Surface	Bottom	Surface	Bottom	Surface	Bottom	Surface	Bottom
1	pH		8.20	8.07	8.24	8.09	8.21	8.17	8.26	8.20	8.17	8.13
2	Temperature	°C	30.6	30.3	30.8	30.3	31.2	31.0	31.6	31.4	30.6	30.4
3	Total Suspended Solids	mg/L	356	390	319	361	348	376	369	337	302	290
4	BOD (3 Days @ 27 °C)	mg/L	4.0	Not Detected	3.5	Not Detected	4.1	Not Detected	3.5	Not Detected	2.4	Not Detected
5	Dissolved Oxygen	mg/L	6.0	5.5	6.0	5.8	5.8	5.6	5.9	5.6	6.0	5.8
6	Salinity	ppt	30.7	30.9	31.3	30.9	31.7	32.0	32.3	31.9	30.5	30.1
7	Oil & Grease	mg/L	Not Detected	Not Detected	Not Detected	Not Detected	Not Detected	Not Detected	Not Detected	Not Detected	Not Detected	Not Detecte
8	Nitrate as NO₃	μmol/L	3.10	2.90	3.68	3.46	4.6	4.31	4.11	3.92	2.94	2.58
9	Nitrite as NO ₂	μmol/L	1.60	1.40	0.35	1.20	0.76	0.52	0.38	0.41	0.20	0.15
10	AmmonicalNitroge nas NH ₃	µmol/L	2.66	2.50	2.39	2.12	3.11	3.00	2.70	2.53	1.69	1.43
11	Phosphates as PO ₄	μmol/L	2.65	2.50	1.6	1.75	1.93	1.78	1.52	1.40	0.92	0.89
12	Total Nitrogen	μmol/L	7.36	6.80	6.42	6.78	8.47	7.83	7.49	6.86	4.83	4.16
13	Petroleum Hydrocarbon	μg/L	Not Detected	Not Detected	Not Detected	Not Detected	Not Detected	Not Detected	Not Detected	Not Detected	Not Detected	Not Detected
14	Total Dissolved Solids	mg/L	32912	33117	33484	33219	33616	33876	34290	33806	31918	31540
15	COD	mg/L	15.0	14.0	19.0	Not Detected	25.4	Not Detected	22.8	Not Detected	19.6	Not Detecte
Α	Phytoplankton		-	-		-	-			-	-	
16.1	Chlorophyll	mg/m³	3.36	2.83	3.58	2.78	2.88	2.62	3.15	2.83	2.78	2.67
16.2	Phaeophytin	mg/m³	2.05	2.41	1.47	2.23	2.16	2.5	2.16	2.03	1.56	2.26
16.3	Cell Count	Unit x 10 ³ /L	180	86	150	106	144	98	174	112	152	96
16.4	Name of Group Number and name of group species of each group		Nitzschia sp. Asterion ella sp. Coscinod iscus sp. cosmariu m sp.	Navicula sp. Spirulina sp. Nitzschia sp.	Coscinod iscus sp. Scenede smus sp. Rhizosol enia sp. Pleurosi gma sp.	Nitzschia sp. Navicula sp. Synedra sp.	Nitzschia sp. Coscinod iscus sp. Rhizosol enia sp. Cyclotell a sp	Navicula sp. Synedra sp. Fragillari a sp.	Navicula sp. Coscinod iscus sp. Asterion ella sp. Thallasio nema sp.	Nitzschia sp. Synedra sp. Melosira sp.	Nitzschia sp. Biddulph ia sp. Coscinod iscus sp. Pleurosi gma sp.	Navicu sp. Synedi sp. Thallas sira sp



Authorized Signatory

Recognised by MoEF, New Delhi Under
Sec. 12 of Environmental (Protection) Act-1986

GPCB apprved
schedule II auditor ● FSSAI Approved Lab ● Recognised by MoEF, New Delhi Under



			RES	SULTS OF SEA WA	TER QUALITY AN	ALYSIS NORTH SI	DE
Sr.			MAY-20	JUNE-20	JULY-20	AUG-20	SEP-20
NO.	TEST PARAMETERS	UNIT	26/05/2020	15/06/2020	22/07/2020	22/08/2020	25/09/2020
			North Side	North Side	North Side	North Side	North Side
В	Zooplanktons					•	
17.1	Abundance (Population)	noX10³/ 100m³	47	22	26	21	24
17.2	Name of Group Number and name of group species of each group	ł	Decapods Copepods Polychaetes	Nauplius larvae Ostracods Polychaetes	Polychaetes Gastropods	Polychaetes Nauplius larvae Mysids Cyclops	Polychaetes Crustaceans Bivalves Copepods
17.3	Total Biomass	ml/100 m ³	3.60	3.25	3.40	2.90	2.90
С	Microbiological Paran	neters			-		
18.1	Total Bacterial Count	CFU/ml	1890	2120	1950	2180	2240
18.2	Total Coliform	/ml	Absent	Absent	Absent	Absent	Absent
18.3	E.coli	/ml	Absent	Absent	Absent	Absent	Absent
18.4	Enterococcus species	/ml	Absent	Absent	Absent	Absent	Absent
18.5	Salmonella species	/ml	Absent	Absent	Absent	Absent	Absent
18.6	Shigella species	/ml	Absent	Absent	Absent	Absent	Absent
18.7	Vibrio species	/ml	Absent	Absent	Absent	Absent	Absent

Note: Monitoring was not done due to COVID-19 from 28th March 2020 to 18th May 2020

Observation: From the above results it is concluded that there is No Significant Changes in the Quality of Sea Water.



Authorized Signatory

Recognised by MoEF, New Delhi Under
Sec. 12 of Environmental (Protection) Act-1986

GPCB apprved
schedule II auditor ● FSSAI Approved Lab ● Recognised by MoEF, New Delhi Under



3D. SEA SEDIMENT QUALITY ANALYSIS MONITORING: - ON POLLUCE Table -Sea Sediment Quality Analysis (South Side) Results for the period: April 2020 to September 2020

Sr.	OLLUCON POLLUCON POLLUCON POLLUCON PO	POLLUCON POL	MAY-20	JUNE-20	JULY-20	AUG-20	SEP-20
No	LUCON POLLUCON POLLUCON PO	DLLLCON POL	26/05/2020	15/06/2020	22/07/2020	22/08/2020	25/09/2020
N PC	Organic Matter	DLI UCC % POL	0.75 CON PC	0.58	0.46	0.63	0.38
2	Phosphorus as P	µg/g	698	610	693	719 POLL	570 con
3	Texture FOLLUCON POLLUCON	PCLLUCON POLI	Sandy	Sandy	Sandy	Sandy	Sandy
4	Petroleum Hydrocarbon	µg/g	Not Detected	Not Detected	Not Detected	Not Detected	Not Detected
5	Heavy Metals	POLLUCON POL	LUC N POLLUCON PO	POLLUCON P LLUCON POL	N POLLUCO	ON POLLUCON POLL N POLLUCON POLLUC	LICON POLLUCON P
5.1	Aluminum as Al	%	4.84 CON PC	4.56 CON	4.86	POLL 4.78 POLLUC	4.58
5.2	Total Chromium as Cr ⁺³	µg/g	180	133	210	POLLU210 POLLUG	ON POL 170
5.3	Manganese as Mn	µg/g	997	890	928	894	736
5.4	Iron as Fe	%	5.05	5.18	4.90	on po 4.73 n pol	4.61
5.5	Nickel as Ni	µg/g	44.7	30.2	43.6	58.0	43.0
5.6	Copper as Cu	µg/g	41.2 CON PC	53.4	65.0	42.0	38.0
5.7	Zinc as Zn	µg/g	198	216	196	176	159
5.8	Lead as Pb	µg/g	UCON P1.35 CON PC	2.98	2.34	2.34	ON PO 1.70
5.9	Mercury as Hg	µg/g	Not Detected	Not Detected	Not Detected	Not Detected	Not Detected
6	Benthic Organisms	LLUCON POLI	LUCON POLLUCON PO DLLUCON POLLUCON F	LLUCON POLLUCON POLLUCON POLLUCO	POLLUC N POLLUCO N POLLU ON POLLUC	N POLLUCON POLLUCON POLLUCON POLL	ON POLLUCON P UCON POLLUCON
6.1 N PC	Macrobenthos (No and name of groups present, No and name of species of each group present)	PCLLUCON POLICEON POL	Copepods Mysids Polychate worms Bivalves	Polychaetes Molluscans Crustaceans 	Polychaetes Bivalves Copepods	Polychaetes Echinoderms Bivalves	Amphipods Echinoderms Oligochaetes
6.2	MeioBenthos (No and name of groups present, No and name of species of each group present)	PCLLUCON POLICE PC LLUCON POLICEN POLI	Forminiferans	POLLUCON POLLUCO LLCCOLL POLLUCON POLLUCON POLLUCON POLLUCON POLLUCON POLLUCON POLLUCON LUCON POLLUCON	N POLLUCON POLL NOLLUCON POLLUC N POLLUCON POLLUC N POLLUCON POLLUC N POLLUCON POLLUC POLLUCON POLLUC	Nematodes	Nematodes
6.3	Population	no/m ²	750	441	294	353	324

Note: Monitoring was not done due to COVID-19 from 28th March 2020 to 18th May 2020

Observation: From the above results it is concluded that there is No Significant Changes in the Quality of Sea Sediment.



Authorized Signatory

● FSSAI Approved Lab ● Recognised by MoEF, New Delhi Under Sec. 12 of Environmental (Protection) Act-1986 schedule II auditor



3D. SEA SEDIMENT QUALITY ANALYSIS MONITORING: - ON POLLICON Table -Sea Sediment Quality Analysis Results (North Side) for the period: April-2020 to September-2020:-

Sr.	OLLUCON POLLUCON POLLUCO LLUCON POLLUCON POLLUCON	POLLUCON POLL	MAY-20	JUNE-20	JULY-20	AUG-20	SEP-20
No	DILLICO PARAMETERS LICO	POLLUCON POLL	26/05/2020	15/06/2020	22/07/2020	22/08/2020	25/09/2020
ON PO	Organic Matter	PC_LUC% POLL	0.82	0.56	0.50	0.65	0.35
2	Phosphorus as P	mg/kg	702	592	643	734	580
C3N	Texture	N POLLUCON POLL	Sandy	Sandy	Sandy	Sandy	Sandy
C4N	Petroleum Hydrocarbon	mg/kg	Not Detected	Not Detected	Not Detected	Not Detected	Not Detected
SPC	Heavy Metals	N POLLUCON POLL	LLL ON POLLUCON LUC N POLLUCON PO	POLLUCON P DLLUCON POL	N POLLUCO	ON POLLUCON POLLUC	UCON POLLUCON
5.1	Aluminum as Alon Pollucon	POLLUC % POLL	4.95	4.80 CON	4.92	4.70 POLLUC	4.63
5.2	Total Chromium as Cr ⁺³	mg/kg	175	149	230	209	ON POL 189 PO
5.3	Manganese as Mn	mg/kg	1024	850	940	872	754
5.4	Iron as Fe OLUCON POLLUCO	N OLLUMN PO	UCON 5.15	5.20	41.83	4.60	4.52
5.5	Nickel as Ni	mg/kg	36.4	49.8	41.9	ON POL49.0	37.0
5.6	Copper as Cu	mg/kg	40.1	56.3	63.0	38.0 N POLL	31.0 CON
5.7	Zinc as Zn	mg/kg	ZON POLUCON	LUCON 230	206	ON POLITICON POL	ON POLITICON
5.8	Lead as Pb LUCON POLLUCON	mg/kg	JCON P1.25 CON PC	LUCON 2.56	0 UC 2.19 LLUCO	POLL 2.26 POLLUC	ON POL1.530N PO
5.9	Mercury as Hg	mg/kg	Not Detected	Not Detected	Not Detected	Not Detected	Not Detected
6	Benthic Organisms	POLITICON POLL N FILLUCON PO	UCON POLLUCON PO LLUCON POLLUCON	DLLUCON POLLUCON POLLUCON POLLUCO	POLLUC N POLLUCO N POLLU ON POLLUC	N POLLUCON P	ON POLLUCON POLLUCON
6.1	Macrobenthos (No and name of groups present, No and name of species of each group present)	OLLUCON POLL N OLLUCON POLL N OLLUCON POLL N OLLUCON POLL N OLLUCON POLL	Polychaetes Crustaceans 	Polychaetes Decapods Crustaceans	Polychaetes Crustaceans Bivalves	Polychaetes Echinoderms Crustaceans	Polychaetes Oligochaetes Crustaceans
6.2	MeioBenthos (No and name of groups present, No and name of species of each group present)	PC LUCON POLL N OLLUCON POL N OLLUCON POLL N OLLUCON POLL	Nematodes	LEUCON POLLUCON OLLUCON POLLUCON OLLUCON POLLUCO LEUCON POLLUCON	POLLUCON POLLUCO POLLUCON POLLUCON POLLUCON POLLUCON POLLUCO	POLLUCON POLLUC ON POLLUCON POLLUC POLLUCON POLLUC POLLUCON POLLUC	ON POLLUCON POLLUCON ON POLLUCON POLLUCON POLLUCON ON POLLUCON POL
6.3	Population	no/m²	805 ON PO	412	324	382	ON POL353 ON PO

Note: Monitoring was not done due to COVID-19 from 28th March 2020 to 18th May 2020

Observation: From the above results it is concluded that there is No Significant Changes in the Quality of Sea Sediment.



Authorized Signatory

● FSSAI Approved Lab ● Recognised by MoEF, New Delhi Under Sec. 12 of Environmental (Protection) Act-1986 schedule II auditor



3E. DUMP POND WATER QUALITY ANALYSIS MONITORING: -

Table - Dump Pond Water Quality Analysis Results for the period: April-2020 to September-2020

CON POLLUCON	N POLLUCON POLLUCON POLLUCON POLLUCON PO POLLUCON POLLUCON	LLUCON POLLUCON PO	May-20	Aug-20
	POLLUCON POLLUCON PO Date N POLLUCON POLL N POLLUCON POLLUCON POLLUCON POLLUCON POL POLLUCON POLLUCON		26/05/2020	22/08/2020
Sr. No.	Test Parameters	ucon pol Unit	Dump Pond Discharge -	Dump Pond Discharge - J3
N POLITICON	pH on Pollucon Pollucon Polluco	GCON POLLUCON	UCON POLL 8.07 LLUCON POL	UCON POLLU 8.15 LLUCON PO
ON POLITICO	Total Dissolved Solids	mg/L	1578	UCON POLLU 1627 LLUCON PO
ON POISUCON	Total Suspended Solids	mg/L	31.4 POLLUCON POL	24.0
con 14. Luco	Turbidity OLLUCON POLLUCON POLLUC N POLLUCON POL	NTU NTU	3.14 POLLUCON POL	2.90
CON 151LUCO	BOD (3 Days @ 27 °C)	mg/L	LUCON POL 20.0 POLLUCON POL	ILLUCON POLLUCON POLL
CON POLILICO	Dissolved Oxygen	mg/L	LUCON POLLUCON POLLUCON POL	ucon pollucon pollucon po
ON POLLUCO	COD ON POLLUCON POLLU	mg/L	PULLEON POLLEÇÃON POLLUCON POL DE LON POLLUC <mark>72</mark> POLLUCON POL	UCON POLLUC 86 OLLUCON PO
8.	Salinity OLLUCON POLLUCON POLL	ppt	0.27	0.249
N PO 9. CON	Oil & Grease IN POLLUCON PC AUCON POLL	mg/L	Not Detected	Not Detected
10.00	Total Hardness as CaCO ₃	mg/L	VICON TOLLUT 614 OLLUCON POL	ucon polluc 640 elucon po
N POLILICON	Fluoride as F	mg/L	0.35 POLLUCON POL	UCON POLLUCON POLLUCON POLLUCON
12.	Chloride as Cl	mg/L	ON POLUCON POLUCON POL	LUCON POLLUCIA 138 POLLUCON PO
13.	Zinc as Zn	mg/L	DLLUCON POL 0.12 POLLUCON PO	0.16
on 14.Luco	Cadmium as Cd	mg/L	Not Detected	Not Detected
ON 15.LUCO	Lead as Pb UCO POLLUCON POLLUCON PO	mg/L	Not Detected	Not Detected
16.	Mercury as Hg	mg/L	Not Detected	Not Detected

Observation: From the above results it is concluded that there is No Significant Changes in the Quality of Dump Pond Discharge Water.



Authorized Signatory

Recognised by MoEF, New Delhi Under
Sec. 12 of Environmental (Protection) Act-1986

GPCB apprved
schedule II auditor ● FSSAI Approved Lab ● Recognised by MoEF, New Delhi Under



3F. STP TREATED WATER QUALITY ANALYSIS MONITORING: -

TABLE - STP TREATED WATER QUALITY ANALYSIS RESULTS FOR THE PERIOD: APRIL-2020 TO SEPTEMBER-2020

JCON PC	TOLLUCON POLLUCON POL	POLLUCON	POLLUCON POLLU	ICON POLLUCON POL DN POLLUCON POL					
SR. NO.	TEST PARAMETERS	UNIT	May-20	June-20	July-20	Aug-20	Sep-20	STP Treated Water	
JCON ON PC JCON	IOLLUCON POLLUCON POLLUCON DLUCON POLLUCON POLLUCON PO POLLUCON POLLUCON POLLUCON	POLLUCON CLLUCON POLLUCO	26/05/20	15/06/20	22/07/20	22/08/20	25/09/20	DN Limits	
ON PO	pH ucon pollucon pollucon	CLLUCON POLEUCO	7.25	7.17	7.44	7.35	7.82	6.5-8.5	
2.	Total Suspended Solids	mg/L	POLLUC 17 N POLLUC	UCON F21 LUCON ON POLLICON PO	28	24	4.0	30 N POL	
3.	BOD (3 Days @ 27 °C)	mg/L	12	ON POLLUCON	18	N POL 15 ON PO	12 1100	20	
ON PO	Residual Free Chlorine	mg/L	0.6	ON PCO.8	0.6	0.8	0.5	0.5 Min.	
ON PO	Oil & Grease	mg/L	POLL 2.8 N POL	ucon 3.0 ucon	5.2	CON P.7.4 CON PO	OLLUC 5.8 OLLU	Not Specified	

Note: Monitoring was not done due to COVID-19 from 28th March 2020 to 18th May 2020

Observation: From the above results it is concluded that there is No Significant Changes in the Quality of STP Treated



Authorized Signatory



3G. AMBIENT NOISE LEVEL MONITORING:

Tables - 1 - Behind QHSE Office Ambient Noise Level Monitoring Results during the Day Time and Night Time in dB(A)Leq for the period of April 2020 to September 2020

ON POLLUCON POLLUCON POLLUCO	N POLLUCON POLLUCON	POLLUCON POLLUCAN	Behind QHSE Off	fice con Pollucon Po	LLUCON POLLUCON PO
Sampling Location	N POLLUCON POLLUCON	During	g Day Time - dB(/	A)Leq [#]	LLUCON POLLUCON PO
Date of Monitoring	19/05/2020	02/06/2020	03/07/2020	04/08/2020	01/09/2020
6:00-7:00	ON POLL 47.2 POLLUC	N POLLU 57.6 POLLUCO	POLLUC 48.3	10LUC 40.9 LUCON 1	OLLUCON 45.8 UCON
7:00-8:00 ON POLICE	ON POL 61.1 POL	60.2	44.9 LLUCON	70LUCO 47.8	DLLUCON 58.1 UCON
8:00-9:00	50.7	46.5	53.9	50.0	47.5
9:00-10:00	48.1	POLLUCO58.5 LUCON	46.8 LICON P	68.1 CON PO	LUCON PG1.2CON PC
N POLL 10:00-11:00 POLLUCO	N POLLUC 51.5 OLLUC	POLLUCC 48.4 LLUCON	50.2	LLUCON 44.2 JCON PO	LUCON P.55.0 CON PO
11:00-12:00	50.2	40.6	57.6	47.9	45.8
12:00-13:00	47.3	50.2	48.5	50.7	DLLUCON 50.1 UCON
CON POL13:00-14:00 N POLLU	ON POLL 58.2 POLL D	IN POLLU 44.8 POLLUCO	PELLUC 51.0 DELUCON	POLLUCO 59.9 LUCON I	OLLUCON 44.9 LUCON
14:00-15:00	55.6	60.1	45.5	44.8	52.2
15:00-16:00	45.8	40.3	56.3	51.1 UCON PO	62.1
N POLL 16:00-17:00 POLLUCO	N POLLUC44.7 OLI CON	POLLUCO52.1DLLUCON	OLLUM N 58.6 LUCON P	DLLUCON 55.8 JCON PO	LUCON P(69.1CON PC
17:00-18:00	59.1	55.7	60.2	52.9	42.9
18:00-19:00	44.8	49.5	54.2	53.9	54.1
CON POL19:00-20:00 N POLLU	ON POLL 48.5 POLLUC	ON POLLU 53.3 POLLUCO	Luc 58.5 OLLUCON	POLLUCO 45.9 LUCON I	DLLUCON 45.9LUCON
20:00-21:00	50.4	47.8	47.3	55.6	49.8
21:00-22:00	45.6	51.1	60.8	46.6	50.3

ON POLLUCON POLLUCON POLLUCO	ON POLICON POLLUCON	POLLUCON POLLUCAN	Behind QHSE Off	ice con Pollucon Po	LLUCON POLLUCON P
Sampling Location	CON TILLUCON POLLUCON	During	Night Time - dB(A)Leq [#]	POLLUCON POLLUCON PO
Date of Monitoring	19/05/2020 & 20/05/2020	02/06/2020 & 03/06/2020	03/07/2020 & 04/07/2020	04/08/2020 & 05/08/2020	01/09/2020 & 02/09/2020
22:00-23:00	51.3	61.1	47.5	47.8	45.9
ON POL23:00-00:00 ON POL	ON POLL 60.3 POLLUC	IN POLLU 55.8 POLLUCO	POLLUC 55.7OLLUCON	PO UCO 45.9 LUCON I	DLLUCON 50.0 LICON
00:00-01:00	47.1	60.3	48.3	61.1	47.8
01:00-02:00	50.1	45.5	58.3	51.8	51.1
02:00-03:00	47.5 OLLUCON	POLLUCO 50.3 LLUCON	OLLUCON 50.3 LUCON	50.6 ICON PO	LUCON P 45.4 CON P
03:00-04:00	49.8	58.0	54.8	52.4	42.8
04:00-05:00	42.5	56.7	45.8	49.1	53.2
05:00-06:00	57.8	N POLLU 54.5 POLLUCO	40.9	OLLUCO 51.5 LUCON I	OLLUCON 51.1LUCON

Note: Monitoring was not done due to COVID-19 from 28th March 2020 to 18th May 2020



Authorized Signatory

FSSAI Approved Lab • Recognised by MoEF, New Delhi Under Sec. 12 of Environmental (Protection) Act-1986 schedule II auditor

 $^{^{*}}$ dB(A) Leq. denotes the time weighted average of the level of sound in decibels on scale A which is relatable to human hearing. Day Time shall mean from 6:00 am to 10:00 pm and Night Time shall mean from 10:00 pm to 06:00 am.



Tables -2 - PMC Office Back Side Ambient Noise Level Monitoring Results during the Day Time and Night Time in dB(A)Leq for the period of April 2020 to September 2020

ICON POLLUCON POLLUCON POLLUC	2 - PMC Office Back Side						
Sampling Location	ON POLLUCON POLLUCO	ON POLLUCON PDuring	Day Time - dB(/	A)Leq [#] N POLLUCON I	POLLUCON POLLUCON I		
Date of Monitoring	20/05/2020	03/06/2020	04/07/2020	05/08/2020	02/09/2020		
6:00-7:00	53.2	48.3	48.6	58.1	55.6		
ON POLLUC 7:00-8:00 POLLUCO	POLLUC42.5 OLLUCON	POLLUCO58.1 LLUCON	OLLUCON45.7 LUCON PO	LLUCON 41.9 ICON PO	LUCON P 45.8 ON PO		
8:00-9:00	55.3	55.4	58.4 CONP	44.8	50.6		
9:00-10:00	57.3	52.6	50.8	51.3	47.8		
10:00-11:00 N POLLUC	ON POLL 61.5 POLL	N POLLU 42.9 POLLUCO	PLLUC 60.3 OLLUCON	POLLUCO 60.1 LLUCON I	OLLUCON 55.3 UCON		
11:00-12:00	on rou 48.4	N POLLU(47.5 POLLUCO	47.6 CON	POLLUCO 50.6 LUCON	44.8 (CON		
12:00-13:00	49.5	60.4	51.4	55.6	51.1		
ON POLLU13:00-14:00 POLLUCO	POLLUC50.6 OLLUC	POLLUC 46.6 LUCON	OL LICON58.7 LUCON PO	LLUCON 50.1UCON PO	LUCON P 46.9 ON PO		
14:00-15:00	гоцис53.1 оцис	POLLUCO 61.0 LUCON	OLLICON 42.6 LICON P	58.9 CON PO	LUCON P.57.4 CON PO		
15:00-16:00	44.3	50.3	56.4	50.0	47.8		
16:00-17:00	ON POLL 51.7 POLICE	44.7	47.2 47.2	42.9 LUCONI	OLLUCON 50.1 UCON		
ICON POL17:00-18:00 N POLLUC	ON POLL 53.6 PO LUCO	N POLICE 60.5	POL C56.10LLUCON	POLLUCO 48.1 LLUCON I	OLLUCON 49.8 UCON		
18:00-19:00	56.1	60.9	55.4	56.4	54.2		
19:00-20:00	57.4	40.8	45.4 45.4 45.4 45.4 45.4 45.4 45.4 45.4	59.4	42.8		
ON POLL 20:00-21:00 POLLUCO	V POLLUC52.9 LLUCON	POLLUCO52.5 LLUCON	uco 61.0 Lucon P	JLLUCON 59.8 JCON PO	LUCON P46.9 CON PO		
21:00-22:00	42.6	55.6	55.2	54.8	50.4		

N POLLUCON POLLUCON POLLU	ON POLL CON POLLUCON					
Sampling Location	ON POLLUCON POLLUCON	During	Night Time - dB(A)Leq [#]	POLLUCON POLLUCON I	
Date of Monitoring	20/05/2020 & 21/05/2020	03/06/2020 & 04/06/2020	04/07/2020 & 05/07/2020	05/08/2020 & 06/08/2020	02/09/2020 & 03/09/2020	
22:00-23:00	52.2	42.7	52.1	55.4	53.2	
23:00-00:00	61.1	50.8	50.3	54.2	46.4	
00:00-01:00	POLLUC41.9 OLLUCON	POLLUCO47.8 LLUCON	OLLUCON47.4 LUCON PO	ICON 57.8 ICON PO	LUCON P42.8CON	
01:00-02:00	58.7	58.2	55.8	51.8	49.4	
02:00-03:00	48.9	45.3	51.8	55.1	55.8	
03:00-04:00	ON POLI 45.4 TOLLUC	N POLLU 45.7 POLLUCO	POLLUC 40.5	POLLUC 43.6 LUCON I	OLLUCON 50.0 LUCO	
04:00-05:00	50.3	52.3	54.9	52.9	44.9	
05:00-06:00	58.0	56.9	60.5	47.4	56.1	



Authorized Signatory

FSSAI Approved Lab • Recognised by MoEF, New Delhi Under Sec. 12 of Environmental (Protection) Act-1986 schedule II auditor

 $^{^{*}}$ dB(A) Leq. denotes the time weighted average of the level of sound in decibels on scale A which is relatable to human hearing. Day Time shall mean from 6:00 am to 10:00 pm and Night Time shall mean from 10:00 pm to 06:00 am.



Tables - 3 - Sub Station - 6 Back Side Ambient Noise Level Monitoring Results during the Day Time and Night Time in dB(A)Leg for the period of April 2020 to September 2020

UCON POLLUCON POLLUCON POLLUC	3 - Sub Station - 6 Back Side						
Sampling Location	ON POLLUCON POLLUCO	ON POLLUCON PDuring	Day Time - dB(A	A)Leq#N POLLUCON I	POLLUCON POLLUCON I		
Date of Monitoring	21/05/2020	04/06/2020	06/07/2020	06/08/2020	03/09/2020		
6:00-7:00	68.1	49.4	65.4	42.8	69.1		
ON POLLUC7:00-8:00 N POLLUCO	POLLUC44.4 OLLUCON	POLLUCO53.2 LLUCON	OLLUCON 58.3 LUCON PO	LLUCON 65.1UCON PO	LUCON P51.5CON PO		
8:00-9:00	47.5	44.6	50.4	55.8 con po	47.8		
9:00-10:00	57.2	42.7	49.9	48.6	55.3		
10:00-11:00 N POLLUC	ON POLL 49.8 POLL	N POLLU 47.9 POLLUCO	P LUC 56.5 OLLUCON	POLLUCO 42.9 LUCON I	OLLUCON 45.8 UCON I		
11:00-12:00	ON POLL 50.3 POLLE	N POLLU(53.1 POLLUCO)	57.1 CON	70LLICO 48.1	OLLUCON 51.6 LICON		
12:00-13:00	47.8	42.6	58.0	46.4	55.1		
ON POLLU13:00-14:00 POLLUCO	POLLUC57.6 OLLUC	POLLUCO47.7 LLUCON I	OLLICON47.8 LUCON PO	14 CON PO	LUCON P 59.2 CON PO		
14:00-15:00	гоцис50.8 опис	POLLUCO61.2)LLUCON	OL JCON43.2 LUCON PO	43.9 CON PO	LUCON P53.4 CON PO		
15:00-16:00	54.3	50.4	53.1	44.9	58.1		
16:00-17:00	46.9	44.9	68.5 68.5 68.5 G	POLLUCO 52.1	48.4		
ICON POL 17:00-18:00 N POLLUC	ON POLL 47.7 PO LUCO	N POLICE 40.7	POL VC(48.20LLUCON	POLLUCO 57.8 LUCON I	OLLUCON 54.1 LUCON I		
18:00-19:00	53.4	51.3	58.9	52.2	47.2		
19:00-20:00	54.2	48.8	60.4	50.0	54.0		
ON POLL 20:00-21:00 POLLUCO	POLLUC60.2	POLLUCO 49.9 LLUCON I	uco 43.9 Lucon Po	DLLUCON 52.3 JCON PO	LUCON P40.8CON PO		
21:00-22:00	48.9	47.4	56.7	45.6	53.2		

UCON POLLUCON POLLUCON POLLU	ON POLITION POLLUCON POLLUCON 3 - Sub Station - 6 Back Side IN POLLUCON POLLUCON POLLUCON PO						
Sampling Location	CON POLLUCON POLLUCON	During	Night Time - dB	(A)Leq [#]	POLLUCON POLLUCON PO		
Date of Monitoring	21/05/2020 & 22/05/2020	04/06/2020 & 05/06/2020	06/07/2020 &07/07/2020	06/08/2020 & 07/08/2020	03/09/2020 & 04/09/2020		
22:00-23:00	50.6	55.9	47.1	42.9	45.2		
23:00-00:00	49.5	50.5	68.2	45.4	50.1		
ON POLL 00:00-01:00 POLLUG	POLLUC58.4 OLLUCON	POLLUCO45.0 LLUCON	OLLUCON 58.2 LUCON P	DA ICON 48.9 ICON PO	LUCON P58.8 CON PO		
01:00-02:00	46.4	49.3	56.2	51.1	49.4		
02:00-03:00	44.2	42.5	55.2	59.9	57.8		
CON POL03:00-04:00	CON POLL 50.4 POLLUCO	N POLLU 45.4 POLLUCO	POLLUC 42.6	POLLUC 48.1 LUCON I	OLLUCON 51.1 LUCON		
04:00-05:00	52.4	54.3	55.0 LICON	48.9	53.9		
05:00-06:00	56.8	57.2	49.8	58.7	43.4		



Authorized Signatory

FSSAI Approved Lab • Recognised by MoEF, New Delhi Under Sec. 12 of Environmental (Protection) Act-1986 schedule II auditor

 $^{^{*}}$ dB(A) Leq. denotes the time weighted average of the level of sound in decibels on scale A which is relatable to human hearing. Day Time shall mean from 6:00 am to 10:00 pm and Night Time shall mean from 10:00 pm to 06:00 am.



Tables - 4 - Sub Station - 8 (Marine Building) Ambient Noise Level Monitoring Results during the Day Time and Night Time in dB(A)Leq for the period of April 2020 to September 2020

JON POLLUCON POLLUCON POLLUC	4 -Sub Station - 8 (Marine Building)						
Sampling Location	ON POLLUCON POLLUCO	ON POLLUCON PDuring	Day Time - dB(A	07/08/2020 50.9 44.2 61.1 50.5 51.8 47.9 61.1 50.0 45.8 54.0 57.1 55.1 52.2 56.4 49.2	POLLUCON POLLUCON F		
Date of Monitoring	22/05/2020	05/06/2020	07/07/2020	07/08/2020	04/09/2020		
6:00-7:00	48.2	59.1	51.8	50.9	56.1		
ON POLLUC7:00-8:00 N POLLUCO	POLLUC 50.0 OLLUCON	POLLUCO42.1 LLUCON	OLLUCON58.2 LUCON PO	LLUCON 44.2 UCON PO	LUCON P 45.9 CON PO		
8:00-9:00	FOLIUC51.3	52.9	60.7	LLUCON 61.1UCON PO	50.6 ON PO		
9:00-10:00	58.6	48.9	47.4	50.5	45.8		
10:00-11:00	ON POLL 42.4 POLL	N POLLU 50.5 POLLUCO	P LLUC 45.30LLUCON	POLLUCO 51.8 LUCON I	OLLUCON 50.1 UCON I		
11:00-12:00	ON POLL 52.3 POLL	N POLLU67.7 POLLUCO	55.6 CON	POLLUCO 47.9 LUCON I	54.2 UCON 1		
12:00-13:00	42.8	51.4	50.3	61.1	51.4		
13:00-14:00	POLLUC47.1°OLLUC	POLLUCO61.1 LLUCON	OLLICON 56.0 LUCON PO	JLLUCON 50.0 JCON PO	LUCON P55.2CON PO		
ON POLL 14:00-15:00 POLLUCO	POLLUC 54.8 OLLUC	POLLUCO 45.9 LLUCON	OL JICON 57.2 LUCON PO	LLUCON 45.8 ICON PO	LUCON P53.1CON PO		
15:00-16:00	60.6	60.0	42.9	54.0	43.9		
16:00-17:00	47.6 POLICE	42.2	49.5	POLLUCO 57.1	46.7		
ICON POL 17:00-18:00 N POLLUC	ON POLL 51.8 PO LUCO	N POLICE 40.9	rol c 54.80LLucon	POLLUCO 55.1LLUCON I	OLLUCON 56.2 LICON I		
18:00-19:00	55.5	52.3	56.9	52.2	47.8		
19:00-20:00	52.4	FOLLUCO 53.4	45.8	56.4	51.2		
ON POLLU20:00-21:00 POLLUCO	N POLLUC55.4 LLUCON	POLLUCO56.2)LLUCON	uco 41.3 Lucon Po	LLUCON 49.2UCON PO	LUCON P59.1CON PO		
21:00-22:00	50.5	47.3	65.3	46.4	58.1		

UCON POLLUCON POLLUCON POLLU	ON POLITION POLLUCON POLLUC 4 -Sub Station - 8 (Marine Building)						
Sampling Location	CON POLLUCON POLLUCON	During	Night Time - dB(A)Leq [#]	POLLUCON POLLUCON PO		
Date of Monitoring	22/05/2020 & 23/05/2020	05/06/2020 & 06/06/2020	07/07/2020 & 08/07/2020	07/08/2020 & 08/08/2020	04/09/2020 & 05/09/2020		
22:00-23:00	47.8	44.7	61.2	50.6	57.8		
23:00-00:00	58.5	57.3 EUCON	56.4	44.4	45.8		
ON POLL 00:00-01:00 POLLUG	POLLUC 50.8 OLLUCON	POLLUCO 55.6 LLUCON	OLLUCON 57.6 LUCON PO	12 (CON 59.3 (CON PO	LUCON P(55.1CON PO		
01:00-02:00	44.1	59.2	60.2	55.1	44.8		
02:00-03:00	48.7	44.4	47.6	46.4	55.8		
CON POL03:00-04:00	ON POL 42.2 TOLLUC	N POLLU 46.7 POLLUCO	POLLUC 50.5	POLLUC 50.3 LUCON I	OLLUCON 43.8 LUCON		
04:00-05:00	44.5	51.2	47.3	54.6	48.9		
05:00-06:00	54.2	42.6	40.3	60.1	44.6		



Authorized Signatory

FSSAI Approved Lab • Recognised by MoEF, New Delhi Under

 $^{^{*}}$ dB(A) Leq. denotes the time weighted average of the level of sound in decibels on scale A which is relatable to human hearing. Day Time shall mean from 6:00 am to 10:00 pm and Night Time shall mean from 10:00 pm to 06:00 am.



Tables - 5 - Near Sub Station-7BAmbient Noise Level Monitoring Results during the Day Time and Night Time in dB(A)Leq for the period of April 2020 to September 2020

LUCON POLLUCON POLLUCON POLLUC	During Day Time - dB(A)Leq*	POLLUCON POLLUCON POLLUCON POL						
Sampling Location	ON POLLUCON POLLUCON POLLUCON During Day Time - dB(A)Leq# N POLLUCON POLLUCON POLLUCON P							
Date of Monitoring	23/05/2020	06/06/2020	08/07/2020	08/08/2020	05/09/2020			
6:00-7:00	58.1	68.1	48.9	42.6	42.8			
ON POLLUC7:00-8:00	POLLUC 51.4 OLLUCON	POLLUCO 48.2 LLUCON	OLLUCON 45.6 LUCON P	MLUCON 53.4 JCON PO	LUCON P47.6CON POL			
8:00-9:00	55.1 OLLUC	50.0	57.5 LICON P	50.9 CON PO	LUCON P51.1 CON POL			
9:00-10:00	47.9	51.2	56.2	58.4	54.2			
10:00-11:00	ON FOLL 44.6	N POLLU 58.6 OLLUCO	68.10LUCON	POLLUCO 47.9 LUCON I	OLLUCON 47.8 UCON PO			
ICON POL 11:00-12:00 N POLLUC	ON POLL 55.8 POLL	N POLLU 42.5 POLLUCO	50.0	оцисо 60.2 <u>писом</u>	OLLUCON 50.9 UCON PO			
12:00-13:00	52.6	52.2	57.9	50.0	43.2			
13:00-14:00	48.7	POLLUCO 42.8 LUCON	OL LICON44.5 LUCON P	45.4 ICON PO	LUCON P59.1CON POL			
ON POLL 14:00-15:00 POLLUCO	тоши 42.9 опис	POLLUCC 47.2 LLUCON	OLLICON 47.9 LUCON P	DLLUCON 51.8 JCON PO	LUCON P.53.1 CON POL			
15:00-16:00	45.9	54.8	51.2	52.9	50.2			
16:00-17:00	47.4	60.6	55.7	49.4	52.0			
ICON POL17:00-18:00 N POLLUC	ON POLL 60.0, PO LUCO	N POLICE 47.6	POL VC 58.10LLUCON	POLLUCOIS1.5 LLUCON I	OLLUCON 49.3 LICON PO			
18:00-19:00	50.1	51.8	42.7	47.8	44.9			
19:00-20:00	48.8	POLLUCO _{55.1} LLUCON	49.8	48.1	LUCON P51.0 CON POL			
ON POLL 20:00-21:00 POLLUCO	POLLUC 44.2 LLUCON	POLLUCO52.4)LLUCON	UCON 52.8 LUCON P	DLLUCON 55.1UCON PO	LUCON P53.2 CON POL			
21:00-22:00	POLLUC 51.2	50.1	54.1	50.0 CON PO	58.1 ON POL			

UCON POLLUCON POLLUCON POLLU	ON POLITION POLLUCON POLLUCON POLLOCON POLLUCON						
Sampling Location	CON POLLUCON POLLUCON	During	Night Time - dB(A)Leq [#]	POLLUCON POLLUCON PO		
Date of Monitoring	23/05/2020 & 24/05/2020	06/06/2020 & 07/06/2020	08/07/2020 & 09/07/2020	08/08/2020 & 09/08/2020	05/09/2020 & 06/09/2020		
22:00-23:00	56.4	59.0	55.9	69.1	59.3		
23:00-00:00	48.3	47.4	57.1 LUCON N	50.6	47.8		
ON POLL 00:00-01:00 POLLUG	POLLUC 46.6 OLLUCON	POLLUCO 50.9 LLUCON	OLLUCON 61.6 LUCON PO	CON 55.1UCON PO	LUCON P55.8 CON PO		
01:00-02:00	51.8	46.5	OLLUCON 47.2 LUCON PO	50.2	50.1		
02:00-03:00	50.2	54.6	42.3	59.4	52.4		
03:00-04:00	CON POLIST.3 POLLUCO	N POLLU 49.8 POLLUCO	POLLUC 56.9	POLLUC 53.3 LUCON I	OLLUCON 47.9 LUCON I		
04:00-05:00	46.5	42.8	42.8 LICON	50.2	49.2		
05:00-06:00	42.6	56.1	50.1	41.5	50.1		



Authorized Signatory

FSSAI Approved Lab • Recognised by MoEF, New Delhi Under Sec. 12 of Environmental (Protection) Act-1986 schedule II auditor

- GPCB apprved

 $^{^{*}}$ dB(A) Leq. denotes the time weighted average of the level of sound in decibels on scale A which is relatable to human hearing. Day Time shall mean from 6:00 am to 10:00 pm and Night Time shall mean from 10:00 pm to 06:00 am.



Tables -6 - JS - 1 (Nr. Lakhigam) Ambient Noise Level Monitoring Results during the Day Time and Night Time in dB(A)Leq for the period of April 2020 to September 2020

Sampling Location	6 - JS - 1 (Nr. Lakhigam) During Day Time - dB(A)Leq#						
on Pollucon Pollucon Polluc							
Date of Monitoring	23/05/2020	08/06/2020	09/07/2020	10/08/2020	07/09/2020		
6:00-7:00	54.1	47.1	58.9	69.1	51.1		
POLLUC7:00-8:00 N POLLUCO	POLLUC 61.2 OLLUCON	POLLUCO 61.1 LLUCON	OLLUCON47.6 LUCON PO	LLUCON 45.8 ICON PO	LUCON P47.2CON I		
8:00-9:00	42.7	50.7	44.8	44.6	51.2		
9:00-10:00	68.2	48.1	58.5	47.6	49.8		
10:00-11:00	46.7	N POLLU 51.6 OLLUCO	LUC 47.50LLUCON	POLLUCO 60.1 LUCON I	OLLUCON 45.9 UCO		
N POL11:00-12:00	ON POLL 52.3 POLL	N POLLU 50.2 POLLUCO	55.9 CON	POLLUCO 55.1 LLUCON I	OLLUCON 57.8 UCO		
12:00-13:00	56.4	58.1	58.4	44.4	52.8		
13:00-14:00	POLLUC 67.2 OLLUC	POLLUCO 55.5 LLUCON I	OL JCON65.6LUCON PO	ILLUCON 45.9 ICON PO	LUCON P44.9 CON		
роци 14:00-15:00 рошисо	POLLUC 43.4 OLLUC	POLLUCO 45.8 LLUCON	OL JCON44.3 LUCON PO	LLUCON 50.6 ICON PO	LUCON P(45.8 CON		
15:00-16:00	47.6	44.8	49.9	52.9	50.1		
16:00-17:00	44.2	59.1	50.3 LUCON	49.4	51.0		
ON POL17:00-18:00 N POLLU	ON POLL 53.8 PO LUCO	N POLICE 42.1	POL VC(53.40LLUCON	POLLUCO 51.5 LUCON I	DLLUCON 53.9 LUCO		
18:00-19:00	46.6	48.7	57.3	59.9	42.6		
19:00-20:00	40.5	50.3	46.3	47.2	59.1		
POLL 20:00-21:00 POLLUCO	POLLUC 61.4 LLUCON	POLLUCO 45.7 LLUCON I	UCON51.1LUCON PO	LLUCON 51.2UCON PO	LUCON P46.9CON		
21:00-22:00	50.0	46.6	57.6	59.9	42.8		

N POLLUCON POLLUCON POLLU	ON POLIZON POLLUCON POLLUCON POL 6 - JS - 1 (Nr. Lakhigam) CON POLLUCON POL					
Sampling Location	ON POLLUCON POLLUCON	During	Night Time - dB(A)Leq [#]	OLLUCON POLLUCON	
Date of Monitoring	23/05/2020 & 24/05/2020	08/06/2020 & 09/06/2020	09/07/2020 & 10/07/2020	10/08/2020 & 11/08/2020	07/09/2020 & 08/09/2020	
22:00-23:00	46.9	55.2	57.2	POLLUCO 51.1	54.2	
23:00-00:00	44.8	48.1	61.1 LUCON 1	45.8	57.8	
00:00-01:00	POLLUC57.1°OLLUCON	POLLUCO 50.7 LLUCON	OLLUCON49.1 LUCON PO	LICON 44.6UCON POL	LUCON P(59.1CON	
01:00-02:00	55.6	57.5 LUCON	42.9	53.1	46.8	
02:00-03:00	67.5	45.9	54.3	57.8	47.8	
03:00-04:00	ON POLITICAL	N POLLU(51.4POLLUCO)	POLLUC 50.2	POLLUCON P	DLLUCON 52.1LUCO	
04:00-05:00	45.3	58.1	60.3	46.3	49.8	
05:00-06:00	40.2	56.3	45.5	45.4	51.1	



Authorized Signatory

FSSAI Approved Lab • Recognised by MoEF, New Delhi Under Sec. 12 of Environmental (Protection) Act-1986 schedule II auditor

GPCB apprved

"Pollucon House", Plot No.5/6, Opp.Balaji Industrial Society, Old Shantinath Silk Mill Lane, Near Gaytri Farsan Mart, Navjivan Circle, Udhana Magdalla Road, Surat-395007, Gujarat, India.

 $^{^{*}}$ dB(A) Leq. denotes the time weighted average of the level of sound in decibels on scale A which is relatable to human hearing. Day Time shall mean from 6:00 am to 10:00 pm and Night Time shall mean from 10:00 pm to 06:00 am.



Tables -7 - Behind S.S. - 11 (Silo) Ambient Noise Level Monitoring Results during the Day Time and Night Time in dB(A)Leg for the period of April 2020 to September 2020

ICON POLLUCON POLLUCON POLLUC	7 - Behind S.S 11 (Silo)						
Sampling Location	ON POLLUCON POLLUCO	ON POLLUCON PDuring	Day Time - dB(A	A)Leq [#] N POLLUCON F	POLLUCON POLLUCON I		
Date of Monitoring	25/05/2020	09/06/2020	10/07/2020	11/08/2020	08/09/2020		
6:00-7:00	56.8	48.3	50.8	55.6	59.1		
ON POLLUC7:00-8:00 N POLLUCO	POLLUC 41.5 OLLUCON	POLLUCO 50.0 LLUCON	OLLUCON 58.7 LUCON PO	LLUCON 56.4 ICON PO	LUCON P 52.2 CON PO		
8:00-9:00	51.5	51.2	61.3 LCON PO	58.9	56.4		
9:00-10:00	47.3	58.6	62.1	44.4	44.9		
10:00-11:00 N POLLUC	ON POLL 61.5 POLL	N POLLU(42.7POLLUCO)	PLLUC 68.20LLUCON	POLLUCO 50.9 LUCON I	OLLUCON 45.8 UCON		
11:00-12:00	48.9	N POLLU(52.5 POLLUCO)	55.2 CON	46.2 UCON	48.9 con		
12:00-13:00	51.8	42.8	47.7	45.9	50.7		
ON POLLUI3:00-14:00 POLLUCO	POLLUC 66.1 OLLUC	POLLUCO 47.6 LLUCON	OL LICON48.9 LICON PO	LLUCON 51.2UCON PO	LUCON P52.1CON PO		
ON POLI 14:00-15:00 POLIUCO	гоцис 47.2 опис	POLLUCO 54.8 LLUCON	OL JCON 57.4 LUCON PO	LLUCON 56.4 ICON PO	LUCON P.53.4 CON PO		
15:00-16:00	45.8	60.6	55.6	55.2	58.1		
16:00-17:00	50.2	47.7	46.6	50.6 LUCONI	OLLUCON 50.1 UCON		
ICON POL 17:00-18:00 N POLLUC	ON POLL 44.1 PO LUCO	N POLICE 51.8	POL C.48.80LLUCON	POLLUCO 48.2 LUCON I	DLLUCON 56.3 UCON		
18:00-19:00	45.7	55.1	68.1	52.4	55.0		
19:00-20:00	58.1	52.1 LUCON	51.6	50.9	52.1 CON PO		
ON POLLU20:00-21:00 POLLUCO	POLLUC 60.0 LLUCON	POLLUCO 55.4 LLUCON 1	ucon 54.1 Lucon Po	LLUCON 50.1UCON PO	LUCON P.59.8CON PO		
21:00-22:00	44.3	50.4	57.2	55.2	51.6		

ICON POLLUCON POLLUCON POLLU	DN POLIZON POLLUCON POLLUCON POLT - Behind S.S 11 (Silo) CON POLLUCON POLLUCON POLLUCON PO						
Sampling Location	ON POLLUCON POLLUCON	During	Night Time - dB((A)Leq [#]	CLUCON POLLUCON PO POLLUCON POLLUCON		
Date of Monitoring	25/05/2020 & 26/05/2020	09/06/2020 & 10/06/2020	10/07/2020& 11/07/2020	11/08/2020 & 12/08/2020	08/09/2020 & 09/09/2020		
22:00-23:00	59.9	61.4	61.8	57.8	51.1 UCON		
23:00-00:00	47.4	59.7	55.5 LICON N	48.2	49.4		
ON POLL 00:00-01:00 POLLUG	POLLUC 50.9 OLLUCON	POLLUCO 42.9 LLUCON I	OLLUCON 56.1 LUCON P	CON 47.2 ICON PO	LUCON P47.1CON PO		
01:00-02:00	46.8	44.9	OLLUCON 55.3 UCON P	59.8	55.8		
02:00-03:00	57.2	45.8	50.0	68.1	47.9		
03:00-04:00	ON POLL 54.6 POLLUCO	N POLLU(50.1POLLUCON	POLLUC 48.5	POLLUC 151.8 LUCON F	OLLUCON 51.3 .UCON		
04:00-05:00	49.6	51.6 OLUCO	FOLLUC 51.0	47.5	44.9		
05:00-06:00	41.3	49.2	43.7	46.8	42.8		



Authorized Signatory

FSSAI Approved Lab • Recognised by MoEF, New Delhi Under

 $^{^{*}}$ dB(A) Leq. denotes the time weighted average of the level of sound in decibels on scale A which is relatable to human hearing. Day Time shall mean from 6:00 am to 10:00 pm and Night Time shall mean from 10:00 pm to 06:00 am.



Tables - 8 -Nr. S&S Entry Gate (Dahej Road) & Silo Loading Point Ambient Noise Level Monitoring Results during the Day Time and Night Time in dB(A)Leg for the period of April 2020 to September 2020

JCON POLLUCON POLLUCON POLLUC	8 - Silo Loading Point						
Sampling Location	ON POLLUCON POLLUCO	ON POLLUCON During	Day Time - dB(A) Leq [#] N POLLUCON I	POLLUCON POLLUCON I		
Date of Monitoring	25/05/2020	10/06/2020	11/07/2020	12/08/2020 52.9 50.0 48.9 52.1 50.2 59.4 50.7 44.8 51.8 46.4 54.6 51.1 48.9 45.4	09/09/2020		
6:00-7:00	48.6	56.8	61.9	52.9	57.1		
ON POLLUC7:00-8:00 N POLLUCO	POLLUC 55.8 OLLUCON	POLLUCC 40.8 LUCON	OLLUCON47.2 LUCON PO	LLUCON 50.0 ICON PO	LUCON P 45.8 CON PO		
8:00-9:00	51.3	51.5	45.5 LUCON PO	48.9 con po	50.8 ON PO		
9:00-10:00	45.5	47.3	55.8	52.1	44.9		
10:00-11:00	ON POLL 64.3 POLL	N POLLU 61.0 POLLUCO	LUC48.70LLUCON	POLLUCO 50.2 LUCON I	OLLUCON 59.1 UCON I		
11:00-12:00 N POLICE	ON POLL 54.2 POLLE	48.9	56.9	POLLUCO 59.4 LUCON	OLLUCON 57.1LUCON		
12:00-13:00	47.5	51.3	49.8	50.7	47.9		
13:00-14:00	POLLUC57.1°OLLUC	POLLUCO 66.1 LLUCON	OL LICON53.1 LUCON PO	ILLUCON 44.8 ICON PO	LUCON P 46.8 ON PO		
ON POLLU14:00-15:00 POLLUCO	гоцис 46.9 опис	POLLUCO47.2 LLUCON	OL JCON 58.8 LUCON PO	LLUCON 51.8 ICON PO	LUCON P.50.1CON PO		
15:00-16:00	45.6	46.0	46.8	46.4	51.2		
16:00-17:00	48.0	50.5	47.0	54.6	58.1		
ICON POL17:00-18:00 N POLLUC	ON POLL 50.4 PO LUCO	N POLIG 44.1	POL C50.90LLUCON	POLLUCO 51:1LLUCON I	OLLUCON 59.9LUCON I		
18:00-19:00	51.1	45.2	53.8	48.9	42.8		
19:00-20:00	49.2	60.0 LUCON	47.4 UCON PO	45.4 CON PO	47.4 CON PO		
ON POLL 20:00-21:00 POLLUCO	POLLUC 47.9 LLUCON	POLLUCC 44.6 LLUCON	ucon51.7 Lucon Po	ILLUCON 42.1UCON PO	LUCON P51.2CON PO		
21:00-22:00	48.5	40.6	55.0	40.6	50.8		

UCON POLLUCON POLLUCON POLLU	DN POLI ZON POLLUCON						
Sampling Location	ON POLLUCON POLLUCON	During	Night Time - dB(A) Leq [#]	POLLUCON POLLUCON PO		
Date of Monitoring	25/05/2020& 26/05/2020	10/06/2020 & 11/06/2020	11/07/2020 & 12/07/2020	12/08/2020 & 13/08/2020	09/09/2020 & 10/09/2020		
22:00-23:00	55.1	56.2	60.7	49.8	50.0		
23:00-00:00	48.1	48.3	52.3 LUCON	44.6	51.1 CON PC		
ON POLL 00:00-01:00 POLLUG	POLLUC 50.7 OLLUCON	POLLUCO 46.6 LLUCON	OLLUCON 50.8 LUCON PO	48.4 CON PO	LUCON P48.450N PO		
01:00-02:00	63.2	51.8	48.2	59.1	42.9		
02:00-03:00	44.7	50.2	51.9	50.7	49.1		
CON POL03:00-04:00	ON POLLIS	N POLLU 57.4 POLLUCO	POLLUC 42.4	POLLUC 67.8 LUCON I	OLLUCON 52.2 JUCON		
04:00-05:00	57.5	46.2	58.4	53.1	59.2		
05:00-06:00	56.2	47.9	60.1	41.1	47.8		



Authorized Signatory

FSSAI Approved Lab • Recognised by MoEF, New Delhi Under Sec. 12 of Environmental (Protection) Act-1986 schedule II auditor

 $^{^{*}}$ dB(A) Leq. denotes the time weighted average of the level of sound in decibels on scale A which is relatable to human hearing. Day Time shall mean from 6:00 am to 10:00 pm and Night Time shall mean from 10:00 pm to 06:00 am.



Tables -9 - GCPTL Gate Ambient Noise Level Monitoring Results during the Day Time and Night Time in dB(A)Leq for the period of April 2020 to September 2020

ICON POLLUCON POLLUCON POLLUC	DN POLLUCON POLLUCON POLLUCON POLLUCON 9 - GCPTL Gate POLLUCON POL						
Sampling Location	ON POLLUCON POLLUCO	ON POLLUCON PDuring	Day Time - dB(A	A)Leq [#] N POLLUCON F	OLLUCON POLLUCON		
Date of Monitoring	26/05/2020	11/06/2020	13/07/2020	13/08/2020	10/09/2020		
6:00-7:00	52.2	52.2	51.5	40.6	60.0		
ON POLLUC7:00-8:00 POLLUCO	POLLUC 55.3 OLLUCON	POLLUCO 55.3 LLUCON	OLLUCON 58.6 UCON PO	LLUCON 45.2 CON PO	LUCON P50.1CON PC		
8:00-9:00	47.8	47.8	45.7 LCON PC	LLUCON 61.1UCON PO	54.8		
9:00-10:00	48.4	48.4	48.5	66.2	51.2		
CON POL 10:00-11:00 N POLLUC	ON POLL 50.7 POLL	N POLLU 50.6 OLLUCO	60.8	POLLUCO 67.8 LUCON I	OLLUCON 44.9 UCON		
11:00-12:00	ON POLL 51.4 POLL	N POLLUCS1.1 POLLUCO	50.4	POLLUCO 50.6 LUCON I	DLLUCON 59.1 UCON		
12:00-13:00	48.2	48.5	44.9	47.8	46.2		
13:00-14:00	49.8	POLLUCO 49.8 LLUCON	OL LICON54.8 LUCON PO	LLUCON 50.1UCON PO	LUCON P(56.1CON PC		
14:00-15:00	FOLLUC 68.1 OLLUC	POLLUCO 68.0	01 (CO) 47.8 (CO) PC	LLUCON 57.9 CON PO	LUCON P(54.2 CON PC		
15:00-16:00	58.3	58.4	58.3	45.8	51.1		
16:00-17:00	ON POLL 45.4	46.1	PO UC 53.2 LUCON	46.9	47.9		
CON POL17:00-18:00 N POLLUC	ON POLL 44.9 PO LUCO	N POLITE 44.9	POL VC 69.3 DELUCON	POLLUCO 43.1LLUCON F	DLLUCON 57.2LUCON		
18:00-19:00	47.1	48.0	61.0	44.9	48.9		
19:00-20:00	46.5	46.8	42.8	42.4 CON PO	45.9		
N POLL 20:00-21:00 POLLUCO	POLLUC47.0 LLUCON	POLLUCO 55.7 LLUCON	UCON 52.4 LUCON PO	ILLICON 69.8 ICON PO	LUCON P(56.4CON PC		
21:00-22:00	46.8	52.3	57.1	67.1	57.8		

JCON POLLUCON POLLUCON POLLUC	DN POLIZION POLLUCON POLLUCON POLLUCON 9 - GCPTL Gate POLLUCON POL						
Sampling Location	ON POLLUCON POLLUCON	During	Night Time - dB((A)Leq [#]	POLLUCON POLLUCON PO		
Date of Monitoring	26/05/2020& 27/05/2020	11/06/2020 & 12/06/2020	13/07/2020 & 14/07/2020	13/08/2020 & 14/08/2020	10/09/2020 & 11/09/2020		
22:00-23:00	61.4	46.9	59.5	45.8	50.6		
23:00-00:00	65.3	44.8	67.2	50.8	47.9		
ON POLLU 00:00-01:00 POLLU	POLLUC 42.9 OLLUCON	POLLUCO 57:1 LLUCON	OLLUCON 51.2 LUCON PO	12 (CON 68.9 (CON PO	LUCON P49.8 CON PO		
01:00-02:00	44.6	55.7 Solution	48.9	54.8	51.4		
02:00-03:00	45.8	59.1	64.1	42.9	48.1		
CON POL03:00-04:00 N PLLU	ON POLITICAL	N POLLU(44.3 POLLUCO)	POLLUC 68.1	POLLUC 51.2 LUCON F	DLLUCON 55.2 UCON		
04:00-05:00	50.0	46.8	55.4 LUCON	52.3	50.4		
05:00-06:00	51.6	51.1	40.8	44.9	54.1		



Authorized Signatory

FSSAI Approved Lab • Recognised by MoEF, New Delhi Under Sec. 12 of Environmental (Protection) Act-1986 schedule II auditor

 $^{^{*}}$ dB(A) Leq. denotes the time weighted average of the level of sound in decibels on scale A which is relatable to human hearing. Day Time shall mean from 6:00 am to 10:00 pm and Night Time shall mean from 10:00 pm to 06:00 am.



Tables - 10 - Lakhi Village (Primary School) Ambient Noise Level Monitoring Results during the Day Time and Night Time in dB(A)Leg for the period of April 2020 to September 2020

ON POLLUCON POLLUCON POLLUC	10 - Lakhi Village (Primary School)							
Sampling Location	ON POLLUCON POLLUCON During Day Time - dB(A)Leq#IN POLLUCON POLLUCON							
Date of Monitoring	26/05/2020	12/06/2020	14/07/2020	14/08/2020	11/09/2020			
6:00-7:00	45.9	45.9	56.1	60.1	46.8			
N POLLUC7:00-8:00 N POLLUCO	POLLUC 51.2 OLLUCON	POLLUCO 61.3 LLUCON I	OLLUCON 57.9 LUCON PO	LLUCON 47.2 ICON PO	LUCON P54.2CON PC			
8:00-9:00	54.3	50.1	55.5 UCON PO	55.8 CON PO	59.1			
9:00-10:00	50.1	46.3	60.2	56.4	50.1			
10:00-11:00 N POLLUC	ON POLL 44.5 POLL	N POLLU 53.4 OLLUCO	LLUC(57.50LLUCON	POLLUCO 62.2 LUCON I	OLLUCON 48.9 UCON			
11:00-12:00	ON POLL 44.6 POLLE	N POLLU 59.6 POLLUCO	54.3 CON	POLLUCO 47.8 LUCON I	46.8 LCON			
12:00-13:00	54.8	56.2	47.9	48.1	50.0			
13:00-14:00	69.2	POLLUCO 53.5 LLUCON I	OL JCON44.2 LUCON PO	ILLUCON 56.4 ICON PO	UCON 757.9 ON PO			
14:00-15:00	гоцис 46.3 опис	POLLUCO 49.4 LUCON	OL JCON 51.9 LUCON PO	LLUCON 50.2 ICON PO	LUCON P.57.8 CON P.C			
15:00-16:00	46.4	48.8	45.8	49.1	58.2			
16:00-17:00	ON POLL 59.6	53.2	61.2 LUCON	POLLUCO 55.8 LUCON I	52.4 UCON			
ON POL17:00-18:00 N POLLUC	ON POLL 53.1 PO LUCO	N 7011 48.2	POLIC 65.90LLUCON	POLLUCO 58.4 LUCON I	DILUCON 44.9 LICON			
18:00-19:00	56.2	68.1	43.7	55.6	49.2			
19:00-20:00	48.7	58.3	48.3	46.9	56.9			
N POLLU20:00-21:00 POLLUCO	POLLUC 49.4 LLUCON	POLLUCO 55.6 LLUCON I	UCON 50.1 LUCON PO	ILLUCON 47.2UCON PO	LUCON PC53.1CON PC			
21:00-22:00	53.4	40.9	58.2	60.9	54.6			

ON POLLUCON POLLUCON POLLUC	DN POLIZON POLLUCON POLLUC 10 - Lakhi Village (Primary School) DLUCON POLLUCON POLLUCON P						
Sampling Location	ON POLLUCON POLLUCON	During	Night Time - dB(A)Leq [#]	POLLUCON POLLUCON P		
Date of Monitoring	26/05/2020& 27/05/2020	12/06/2020 & 13/06/2020	14/07/2020 & 15/07/2020	14/08/2020 & 15/08/2020	11/09/2020 & 12/09/2020		
22:00-23:00	49.2	50.6	41.9	45.9	58.1		
23:00-00:00	49.1	49.4	58.1	60.0	56.2		
POLLUO:00:00-01:00 POLLUG	POLLUC43.4 OLLUCON	POLLUCO 55.1 LLUCON	OLLUCON 55.1 LUCON PO	12 (CON 48.4 (CON PO	LUCON P47.5CON P		
01:00-02:00	47.9	49.9	49.5	42.9	41.9		
02:00-03:00	52.3	45.6	59.2	50.8	46.8		
03:00-04:00	ON POLISA.4 POLLUCO	N POLLU(50.0 POLLUCO)	POLLUC 54.2	POLLUC 45.8 LUCON F	OLLUCON 57.2LUCON		
04:00-05:00	59.2	52.4	43.8	54.3	55.1		
05:00-06:00	48.8	56.8	65.1	48.3	50.6		



Authorized Signatory

FSSAI Approved Lab • Recognised by MoEF, New Delhi Under Sec. 12 of Environmental (Protection) Act-1986 schedule II auditor

 $^{^{*}}$ dB(A) Leq. denotes the time weighted average of the level of sound in decibels on scale A which is relatable to human hearing. Day Time shall mean from 6:00 am to 10:00 pm and Night Time shall mean from 10:00 pm to 06:00 am.



Tables -11 - ERMS Workshop Ambient Noise Level Monitoring Results during the Day Time and Night Time in dB(A)Leq for the period of April 2020 to September 2020

JCON POLLUCON POLLUCON POLLUC	11 - ERMS Workshop						
Sampling Location	ON POLLUCON POLLUCO	ON POLLUCON PDuring	Day Time - dB(A	A)Leq [#] N POLLUCON F	OLLUCON POLLUCON I		
Date of Monitoring	27/05/2020	13/06/2020	15/07/2020	15/08/2020	12/09/2020		
6:00-7:00	58.1	40.9	67.1	58.1	59.1		
ON POLLUC7:00-8:00 N POLLUCO	POLLUC 40.7 OLLUCON	POLLUCO 47.7 LLUCON	OLLUCON 49.8 LUCON PO	LLUCON 40.9 ICON PO	LUCON P 48.9 ON PO		
8:00-9:00	ГОСТИС 55.5	50.8	54.5 UCON PO	44.8 con po	LUCON P 50.0 CON PO		
9:00-10:00	47.4	68.1	51.5	51.3	58.1		
10:00-11:00	ON POLL 50.2 POLL	N POLLU 44.2 OLLUCO	47.8	POLLUCO 60.1 LUCON I	OLLUCON 44.9 UCON		
ICON POL 11:00-12:00 N POLLUC	ON POLL 61.4 POLL	N POLLU(47.9 POLLUCO)	61.1	POLLUCO 50.6 LUCON I	DLLUCON 54.2 UCON		
12:00-13:00	50.9	50.2	55.8	55.6	60.1		
13:00-14:00	POLLUC41.9	POLLUCO 59.9 LUCON	OL LICON50.7 LUCON PO	LLUCON 56.1UCON PO	LUCON P 65.2CON PO		
ON POLLU14:00-15:00 POLLUCO	POLLUC 50.0 OLLUC	POLLUCO 44.7 LLUCON	OL JCON 44.2 LUCON PO	LLUCON 58.9 CON PO	LUCON P42.9 CON PO		
15:00-16:00	47.6	51.3	50.1	42.9	68.1		
16:00-17:00	68.2	55.9	47.5 47.5	48.1	54.2		
ICON POL17:00-18:00 N POLLUC	ON POLL 49.4 PO LUCO	N POLITE 52.8	POL VC 60.8 DELUCON	POLLUCO 56.4 LUCON I	DLLUCON 57.1LUCON		
18:00-19:00	44.7	53.9	44.5	59.8	47.9		
19:00-20:00	47.9	45.9	51.4 51.4 51.4 51.4 51.4 51.4 51.4 51.4	54.8	65.1 65.1 65.1 65.1 65.1 65.1 65.1 65.1		
ON POLLU20:00-21:00 POLLUCO	POLLUC 50.7 LLUCON	POLLUCO 55.4 LLUCON	UCON 54.6 LUCON PO	ILLUCON 56.4UCON PO	LUCON P49.2CON PO		
21:00-22:00	51.7	46.6	59.4 CON PO	42.9	53.2		

UCON POLLUCON POLLUCON POLLU	ON POLL CON POLLUCON						
Sampling Location	ON POLLUCON POLLUCON	During	Night Time - dB(A)Leq [#]	CLUCON POLLUCON PO POLLUCON POLLUCON		
Date of Monitoring	27/05/2020 & 28/05/2020	13/06/2020 & 14/06/2020	15/07/2020 & 16/07/2020	15/08/2020 & 16/08/2020	12/09/2020 & 13/09/2020		
22:00-23:00	40.6	45.3	49.5	50.6	56.2		
23:00-00:00	44.3	52.3	52.8	49.6	47.9		
ON POLL 00:00-01:00 POLLUG	POLLUC 60.2 OLLUCON	POLLUCO 54.1 LLUCON	OLLUCON 53.4 LUCON PO	LICON 58.1UCON PO	LUCON P48.8 CON PO		
01:00-02:00	55.2	48.5	45.2	46.8	50.3		
02:00-03:00	54.7	50.5	59.6	45.6	51.2		
CON POL03:00-04:00	ON POL 42.6 TOLLUC	N POLLU(42.8 OLLUCO)	POLLUC 58.4	POLLUC 50.0 LUCON F	DLLUCON 61.1 LUCON		
04:00-05:00	45.3	50.8	42.9	52.4	49.4		
05:00-06:00	46.5	45.7	45.7	56.8	56.0		

Observation: Above given Results are within the specified norms as per The Noise Pollution (Regulation and Control) Rules 2000.



Authorized Signatory

FSSAI Approved Lab • Recognised by MoEF, New Delhi Under Sec. 12 of Environmental (Protection) Act-1986 schedule II auditor

[#]dB(A) Leq. denotes the time weighted average of the level of sound in decibels on scale A which is relatable to human hearing. Day Time shall mean from 6:00 am to 10:00 pm and Night Time shall mean from 10:00 pm to 06:00 am.



Tables - 12 - Behind Pump House Ambient Noise Level Monitoring Results during the Day Time and Night Time in dB(A)Leq for the period of April 2020 to September 2020

ON POLLUCON POLLUCON POLLUC	12 - Behind Pump House							
Sampling Location	ON POLLUCON POLLUCON During Day Time - dB(A)Leq#IN POLLUCON POLLUCON							
Date of Monitoring	27/05/2020	15/06/2020	16/07/2020	17/08/2020	14/09/2020			
6:00-7:00	51.4	60.2	46.5	45.9	48.9			
7:00-8:00 POLLUCO	POLLUC 67.1 OLLUCON	POLLUCO 47.3 LUCON	OLLUCON 48.9 LICON PO	LLUCON 51.3 ICON PO	LUCON P50.4CON PC			
8:00-9:00	55.7	55.5	51.9 CON PO	50.1 CON PO	57.2			
9:00-10:00	52.9	58.7	60.5	40.3	49.4			
10:00-11:00	ON POLL 44.8 POLL	N POLLU 62.2 OLLUCOI	56.4 SON	POLLUCO 50.2 LUCON I	OLLUCON 60.1 UCON			
11:00-12:00	ON POLLISTIA POLLI	N POLLU 47.8 OLLUCO	60.2	POLLUCO 51.1 LLUCON I	67.2 UCON			
12:00-13:00	60.4	50.4	48.6	48.2	44.9			
13:00-14:00	POLLUC48.5	POLLUCO 56.6 LUCON I	OL JCON 52.8 JUCON PO	49.8 CON PO	LUCON P(50.3CON PC			
14:00-15:00	гоцис 55.3 оцис	49.2	OLLICON 48.3 LICON PO	LLUCON 68.1 ICON PO	LUCON P(58.2 CON PC			
15:00-16:00	60.5	55.8	56.5	58.3	59.1			
16:00-17:00	ON POLL 53.4 POL	58.4	FO UC 50.9 LUCON	45.9 LUCONI	49.4			
ON POL17:00-18:00 N POLLUC	ON POLL 47.5 PO LUCO	55.7	POLIC 48.70LLUCON	POLLUCO 44.9 LUCON I	DILUCON 65.1 LICON			
18:00-19:00	49.5	46.7	65.9	47.9	42.9			
19:00-20:00	53.2	47.2	55.2	46.8	61.3			
N POLLU20:00-21:00 POLLUCO	POLLUC 44.5 LLUCON	POLLUCO 60.1) LLUCON I	UCON 51.8 LUCON PO	ILLUCON 55.6UCON PO	LUCON P(47.8CON PC			
21:00-22:00	59.4	50.3	46.7	52.3	42.9			

ON POLLUCON POLLUCON POLLU	ON POLL CON POLLUCON						
Sampling Location	ON POLLUCON POLLUCON	During	Night Time - dB(A)Leq [#]	CLUCON POLLUCON P		
Date of Monitoring	27/05/2020 & 28/05/2020	15/06/2020 & 16/06/2020	16/07/2020 & 17/07/2020	17/08/2020 & 18/08/2020	14/09/2020 & 15/09/2020		
22:00-23:00	45.7	45.6	48.5	46.9	68.1		
23:00-00:00	60.0	60.6	55.6	44.8	50.3		
00:00-01:00	POLLUC 54.2 OLLUCON	POLLUCO 69.2 LLUCON	OLLUCON44.2 LUCON PO	CON 57.1UCON POL	LUCON P49.4CON P		
01:00-02:00	48.7	54.8	52.6 CON PO	55.6	42.9		
02:00-03:00	65.1	42.7	51.5	59.1	58.1		
03:00-04:00	ON POL. 42.9 TOLLUC	N POLLU(51.2POLLUCO)	POLLUC 60.3	POLLUC 44.3 LUCON P	DLLUCON 56.0 LUCON		
04:00-05:00	47.3	51.3 OLUCO	46.2	46.8	54.2		
05:00-06:00	51.0	44.9	48.4	51.1	44.8		



Authorized Signatory

FSSAI Approved Lab • Recognised by MoEF, New Delhi Under Sec. 12 of Environmental (Protection) Act-1986 schedule II auditor

 $^{^{*}}$ dB(A) Leq. denotes the time weighted average of the level of sound in decibels on scale A which is relatable to human hearing. Day Time shall mean from 6:00 am to 10:00 pm and Night Time shall mean from 10:00 pm to 06:00 am.



Tables - 13 - Rock Bond Approach (Jetty) Ambient Noise Level Monitoring Results during the Day Time and Night Time in dB(A)Leg for the period of April 2020 to September 2020

ICON POLLUCON POLLUCON POLLUC	13 - Rock Bond Approach (Jetty)						
Sampling Location	ON POLLUCON POLLUCO	ON POLLUCON PDuring	Day Time - dB(A	A)Leq [#] N POLLUCON F	OLLUCON POLLUCON		
Date of Monitoring	28/05/2020	16/06/2020	17/07/2020	18/08/2020	15/09/2020		
6:00-7:00	61.2	40.5	58.4	56.8	60.2		
ON POLLUC7:00-8:00 N POLLUCO	POLLUC51.6 OLLUCON	POLLUCO 45.6 LLUCON	OLLUCON52.2 LUCON PO	LLUCON 40.8 ICON PO	UCON 148.9 ON 10		
8:00-9:00	42.8	61.1	51.6	VLUCON 51.5 ICON PO	50.3		
9:00-10:00	47.3	66.2	46.9	47.3	55.4		
10:00-11:00 N POLLUC	ON POLL 53.8 POLL	N POLLU 67.8 OLLUCO	60.90LLUCON	POLLUCO 61.1LLUCON I	OLLUCON 59.2 UCON		
11:00-12:00	ON POLL 44.3 POLLER	50.6	48.5 CON	48.9 LICON	01111CON 49.4 11CON		
12:00-13:00	65.1	57.8	51.7	51.1	51.0		
ON POLL 13:00-14:00 POLL CO	V POLLUC55.8 OLLUC	POLLUCO 50.1 LLUCON	OL LICON 50.3 LUCON PO	LLUCON 66.1UCON PO	LUCON P57.3CON PO		
ON POLL 14:00-15:00 POLLUCO	48.6	POLLUCO 57.4 LLUCON	OLLICON 46.2 LUCON PO	LLUCON 47.2 ICON PO	LUCON P 65.1 CON PO		
15:00-16:00	42.9	45.7	47.6	45.9	44.9		
16:00-17:00	ON POLL 61.3	46.5	57.6 LUCON	50.1 LUCON I	0LLUCON 48.8 UCON		
ICON POL17:00-18:00 N POLLUC	ON POLL 66.2 TO LUCC	N POLICE 43.9	POL C65.40LLUCON	POLLUCO 44.1LLUCON F	DLLUCON 53.9 LUCON		
18:00-19:00	50.5	44.5	56.2	45.9	58.1		
19:00-20:00	46.8	42.4	49.5	60.6	64.2		
ON POLL 20:00-21:00 POLLUCO	N POLLUC55.6 /LLUCON	POLLUCO 69.1) LLUCON	ucon 52.5 Lucon Po	ILLUCON 40.9 JCON PO	LUCON P59.1CON PO		
21:00-22:00	45.4	69.6	50.0	44.8	54.9		

CON POLLUCON POLLUCON POLLUC	ON POLLUCON						
Sampling Location	ON POLLUCON POLLUCON	During	Night Time - dB((A)Leq [#]	POLLUCON POLLUCON PO		
Date of Monitoring	28/05/2020 & 29/05/2020	16/06/2020 & 17/06/2020	17/07/2020 & 18/07/2020	18/08/2020 & 19/08/2020	15/09/2020 & 16/09/2020		
22:00-23:00	52.3	46.9	52.7	56.2	51.2		
23:00-00:00	64.5	44.7	48.8	48.3	55.3		
ON POLL 00:00-01:00 POLLUG	POLLUC 54.8 OLLUCON	POLLUCO 48.4 LLUCON	OLLUCON47.5 LUCON PO	CON 51.8 CON PO	LUCON P61.1CON PO		
01:00-02:00	47.2	44.5	54.2	50.2	49.2		
02:00-03:00	50.8	67.7	60.5	57.1	42.9		
CON POL03:00-04:00	ON POLI 42.5 POLLUCO	N POLLU 50.2 POLLUCO	POLLUC 48.7	POLLUC 46.8 LUCON I	OLLUCON 56.2 UCON		
04:00-05:00	51.2 DOLLAR	55.3 OLUCO	44.3	47.9	50.1		
05:00-06:00	59.9	53.2	50.6	48.3	68.1		

Observation: Above given Results are within the specified norms as per The Noise Pollution (Regulation and Control) Rules 2000.



Authorized Signatory

FSSAI Approved Lab • Recognised by MoEF, New Delhi Under Sec. 12 of Environmental (Protection) Act-1986 schedule II auditor

 $^{^{\}sharp}$ dB(A) Leq. denotes the time weighted average of the level of sound in decibels on scale A which is relatable to human hearing. Day Time shall mean from 6:00 am to 10:00 pm and Night Time shall mean from 10:00 pm to 06:00 am.



Tables -14 - New Gate Ambient Noise Level Monitoring Results during the Day Time and Night Time in dB(A)Leg for the period of April 2020 to September 2020

CON POLLUCON POLLUCON POLLUC	ON POLLUCON POLLUCON POLLUCON POLLUCON 14 - New Gate POLLUCON POLL							
Sampling Location	ON POLLUCON POLLUCON During Day Time - dB(A)Leq#ON POLLUCON POLLUCON							
Date of Monitoring	28/05/2020	17/06/2020	18/07/2020	19/08/2020	16/09/2020			
6:00-7:00	54.1	52.9	49.9	48.2	57.1			
7:00-8:00 N POLLUC	N POLLUC44.2 OLLUCON	POLLUCC51.0 LLUCON	OLLUCON 51.3 LUCON P	DLLUCON 50.0 ICON PO	LUCON P60.2CON PC			
8:00-9:00	48.2	48.8	55.4	51.2	55.3			
9:00-10:00	61.1	52.1	68.9	58.6	59.2			
10:00-11:00	CON POLL55.4 POLL	DN POLLU50.0 POLLUCO	49.7 LUC49	POLLUCO 42.8 LUCON I	OLLUCON 48.9 UCON			
11:00-12:00	47.8	м роци 59.4 роцисо	50.8	POLLUCO 52.3 LUCON F	50.4 ICON			
12:00-13:00	53.1	50.7	52.6	42.3	48.5			
13:00-14:00 POLLUC	50.6	POLLUC 44.8 LLUCON	OLLICON48.4 LUCON P	JULICON 47.6 ICON PO	LUCON P 68.1 CON PC			
14:00-15:00	м годи 51.8 одис	POLLUC(51.8) LLUCON	OL JCON 51.2 LUCON P	JULICON 56.8 ICON PO	LUCON P(49.4CON PC			
15:00-16:00	45.9	46.4	60.3	60.6	57.2			
16:00-17:00	42.5	54.6	44.7 44.7	47.6 47.6	OLLUCON 53.1 LUCON			
on to 17:00-18:00 n roll	TON POL 67.8 1 PO /UC	N POLICE 51.5	POL C53.1OLLUCON	POLLUCO 51.8 LUCON F	DLLUCON 59.1LUCON			
18:00-19:00	49.1	48.9	47.2	55.1	70.1			
19:00-20:00	51.2	45.4	46.4	52.4	44.9			
20:00-21:00 POLLUC	N POLLUC46.6 LLUCON	POLLUCC42.10LLUCON	UCON 56.1 LUCON P	DLLUCON 55.4 JCON PO	LUCON P(54.0CON P			
21:00-22:00	52.2	40.6	42.8	50.1	42.8			

CON POLLUCON POLLUCON POLL	UCON POLL CON POLLUC	ON POLLUCON POLLUCO	14 - New Gate	POLLUCON POLLUCON I	POLLUCON POLLUCON			
Sampling Location	UTON POLICE ON POLLUCOR	During Night Time - dB(A)Leq#						
Date of Monitoring	28/05/2020 & 29/05/2020	17/06/2020 & 18/06/2020	18/07/2020 & 19/07/2020	19/08/2020 & 20/08/2020	16/09/2020 & 17/09/2020			
22:00-23:00	46.7	69.0	51.4	61.4	67.1			
23:00-00:00	51.4	58.7	45.4 LUCON 1	69.2	55.2			
00:00-01:00	N POLLU(64.6 OLLUCON	POLLUCC53.5DLLUCON	POLLUCON 62.8 LUCON P	CON 42.9 CON PO	LUCON P(47.9CON PC			
01:00-02:00	57.2	57.2 LUCON	45.8	44.9	45.8			
02:00-03:00	54.3	59.8	55.9	45.5	61.1			
03:00-04:00	CON POU 41.9 TOLLUC	DN POLLU69.3 POLLUCO	V POLLUC 44.8	POLLUCON I	DLLUCON 58.1LUCON			
04:00-05:00	45.6	51.4 POLLUCO	45.3	51.6	53.1			
05:00-06:00	48.5	47.6	48.3	49.2	50.4			



Authorized Signatory

FSSAI Approved Lab • Recognised by MoEF, New Delhi Under Sec. 12 of Environmental (Protection) Act-1986 schedule II auditor

 $^{^{*}}$ dB(A) Leq. denotes the time weighted average of the level of sound in decibels on scale A which is relatable to human hearing. Day Time shall mean from 6:00 am to 10:00 pm and Night Time shall mean from 10:00 pm to 06:00 am.



Tables - 15 - Security Barrier Gate Ambient Noise Level Monitoring Results during the Day Time and Night Time in dB(A)Leq for the period of April 2020 to September 2020

CON POLLUCON POLLUCON POLLUC	15 - Security Barrier Gate						
Sampling Location	ON POLLUCON POLLUCO	ON POLLUCON PDuring	Day Time - dB(/	THEOREGISTIC DIVISOR	OLLUCON POLLUCON		
Date of Monitoring	29/05/2020	18/06/2020	20/07/2020	20/08/2020	17/09/2020		
6:00-7:00	60.1	55.1	65.1	47.2	61.1		
ON POLLUC7:00-8:00 POLLUCO	POLLUC47.2 OLLUCON	POLLUCO 56.4 LUCON	OLLUCON 44.3 LUCON PO	LLUCON 61.3 ICON PO	LUCON P 58.2 ON PC		
8:00-9:00	48.4	58.9	55.3 LCON PO	50.7	54.3 on po		
9:00-10:00	57.2	44.9	60.1	48.1	59.2		
10:00-11:00 N POLLUC	ON POLL 68.1	N POLLU(50.5 POLLUCO)	PLLUC 49.20LLUCON	POLLUCO 51.5 LLUCON I	OLLUCON 60.1 UCON		
11:00-12:00	on rou 48.7	46.9	50.2 CON	POLLUCO 50.1 LLUCON F	48.8 (CON		
12:00-13:00	50.1	45.8	52.3	58.1	55.3		
N POLL 13:00-14:00 POLLUCO	V POLLUC 51.5 OLLUC	POLLUCO51.1 LLUCON	OL LICON44.4 LUCON PO	LLUCON 55.6 ICON PO	LUCON P'47.4 CON PC		
14:00-15:00	POLLUC 57.4 OLLUC	POLLUCO 55.6 LUCON	OLLICON 48.2 LICON PO	LLUCON 45.6 CON PO	LUCON P 50.3 CON PO		
15:00-16:00	46.5	55.2	55.1	44.9	57.4		
16:00-17:00	50.8	51.2	42.6	59.1 LUCON I	OLLUCON 44.9 UCON		
ICON POL17:00-18:00 N POLLUC	ON POLL 44.9 PO LUCO	N POLICE 48.4	POL C.46.80LLUCON	POLLUCO 42.1LLUCON F	DLLUCON 58.3 LICON		
18:00-19:00	58.9	52.4	57.2	48.8	48.9		
19:00-20:00	45.7	50.9	61.3	50.0	62.3		
ON POLL 20:00-21:00 POLLUCO	POLLUC 56.4 LLUCON	POLLUCO51.6 LLUCON	uco 45.6 Lucon Po	LLUCON 45.9 JCON PO	LUCON P56.2 CON PC		
21:00-22:00	49.2	55.3	53.2	46.6	47.9		

JCON POLLUCON POLLUCON POLLU	During Night Time - dB(A)Leq#						
Sampling Location							
Date of Monitoring	29/05/2020 & 30/05/2020	18/06/2020 & 19/06/2020	20/07/2020 & 21/07/2020	20/08/2020 & 21/08/2020	17/09/2020 & 18/09/2020		
22:00-23:00	45.8	51.6	47.4	POLLUCO 55.1	48.2		
23:00-00:00	44.6	45.8	53.8	48.1	51.2		
ON POLL 00:00-01:00 POLLUG	POLLUC 61.9 OLLUCON	POLLUCO 44.6 LLUCON	OLLUCON 64.5 LUCON PO	LON 50.7LICON PO	LUCON P 60.2 CON PO		
01:00-02:00	59.8	53.3	52.1 LICON PO	67.1	58.8		
02:00-03:00	44.2	57.9	50.8	45.9	46.9		
CON POL03:00-04:00	ON POLL 46.9 TOLLUC	N POLLU 59.2 POLLUCO	POLLUC 56.8	POLLUC 51.4LLUCON F	DLLUCON 48.9LUCON I		
04:00-05:00	59.4	46.4	41.9 LICON	58.1	60.1		
05:00-06:00	58.1	45.2	49.1	56.2	54.1		



Authorized Signatory

● FSSAI Approved Lab ● Recognised by MoEF, New Delhi Under Sec. 12 of Environmental (Protection) Act-1986 schedule II auditor

 $^{^{*}}$ dB(A) Leq. denotes the time weighted average of the level of sound in decibels on scale A which is relatable to human hearing. Day Time shall mean from 6:00 am to 10:00 pm and Night Time shall mean from 10:00 pm to 06:00 am.



Tables - 16 - JS-2Ambient Noise Level Monitoring Results during the Day Time and Night Time in dB(A)Leq for the period of April 2020 to September 2020

CON POLLUCON POLLUCON POLLUCO	DN POLLUCON						
Sampling Location							
Date of Monitoring	29/05/2020	19/06/2020	21/07/2020	21/08/2020	18/09/2020		
6:00-7:00	51.2	69.1	48.4	68.1	55.1		
N POLLUC7:00-8:00 N POLLUCO	POLLUC 55.8 OLLUCON	POLLUCO 45.4 LLUCON	OLLUCON51.8 LUCON PO	LLUCON 48.2 ICON PO	LUCON P61.2CON P		
8:00-9:00	41.3	44.6	62.6	50.0	47.9		
9:00-10:00	60.8	47.6	44.5	51.2	58.4		
ON POL10:00-11:00 N POLLUC	ON POLL 67.5 POLL	N POLLU 60.3 OLLUCO	LUC 53.6 OLLUCON	POLLUCO 58.6 LUCON I	OLLUCON 60.1 UCON		
11:00-12:00	on rou 50.2 rough	N POLLU 55.9 POLLUCO	49.8	POLIUCO 42.8 LUCON F	01111CON 44.9 (ICON		
12:00-13:00	57.4	44.4	45.2	52.2	57.1		
13:00-14:00	46.5 OLLUC	POLLUCO 45.9 LUCON	OL JCON48.7 LUCON PO	ILLUCON 42.8 ICON PO	LUCON P 68.0 ON P		
14:00-15:00	гонца 43.4 оппа	POLLUCO 50.7 LLUCON	OL JCON51.5 LUCON PO	LLUCON 47.6 ICON PO	LUCON P.54.2 CON P		
15:00-16:00	50.8	52.8	48.6	54.8	47.8		
16:00-17:00	53.2	49.9	54.2	60.6 LUCON	59.1		
ON POL17:00-18:00 N POLLUC	ON POLL 48.5 TO LUCC	N POLICE 51.9	POLIC 46.50LLUCON	POLLUCO 47.6 LUCON F	DILUCON 50.3 LICON		
18:00-19:00	50.3	59.9	54.0	51.8	51.4		
19:00-20:00	42.9	47.2	44.6	55.1 CON PO	46.9		
20:00-21:00 POLLUCO	POLLUC 46.4 LLUCON	POLLUCO 51.2 LLUCON I	UCON 49.7 LUCON PO	ILLUCON 52.4UCON POI	LUCON P(42.8CON P		
21:00-22:00	48.7	59.6	53.4	50.1	54.1		

N POLLUCON POLLUCON POLLUC	ON POLL CON POLLUCO	ON POLLUCON POLLUCO	16 - JS-2	POLLUCON POLLUCON P	OLLUCON POLLUCON		
Sampling Location	During Night Time - dB(A)Leq#						
Date of Monitoring 22:00-23:00 23:00-00:00 00:00-01:00	29/05/2020 & 30/05/2020	19/06/2020 & 20/06/2020	21/07/2020 & 22/07/2020	21/08/2020 & 22/08/2020	18/09/2020 & 19/09/2020		
22:00-23:00	50.5	69.1	60.9	59.6	53.1 _{UCO}		
23:00-00:00	48.4	50.4	59.1	47.4 CON PO	49.2		
POLL 00:00-01:00 POLLUG	POLLUC 67.1 OLLUCON	POLLUCO 55.4 LLUCON	OLLUCON44.1 LUCON PO	LON 50.9 ICON POL	LUCON P48.3CON		
01:00-02:00	49.8	50.7	50.3 CON PO	46.8	55.1 _{CON}		
02:00-03:00	40.9	59.4	58.2	54.6	58.9		
03:00-04:00	ON POLISZ.1 POLLUCO	N POLLU(53.1POLLUCO)	POLLUC 48.9	POLLUC 49.8 LUCON P	DLLUCON 60.1LUCO		
04:00-05:00	53.1 POLLUC	50.3	50.1 ₀₀₀	42.8	44.9		
05:00-06:00	58.9	47.3	53.2	56.2	49.4		



Authorized Signatory

◆FSSAI Approved Lab ◆ Recognised by MoEF, New Delhi Under Sec. 12 of Environmental (Protection) Act-1986 schedule II auditor

 $^{^{*}}$ dB(A) Leq. denotes the time weighted average of the level of sound in decibels on scale A which is relatable to human hearing. Day Time shall mean from 6:00 am to 10:00 pm and Night Time shall mean from 10:00 pm to 06:00 am.



Tables - 17 - Railway Dead End Ambient Noise Level Monitoring Results during the Day Time and Night Time in dB(A)Leg for the period of April 2020 to September 2020

Sampling Location	17 - Railway Dead End							
Sampling Location	DN POLLUCON POLLUCON POLLUCON POLLUCON POLLUCON POLLUCON							
Date of Monitoring	30/05/2020	20/06/2020	22/07/2020	22/08/2020	19/09/2020			
6:00-7:00	59.2	42.6	51.9	59.1	52.1			
ON POLLUC7:00-8:00 N POLLUCO	POLLUC 58.3 OLLUCON	POLLUCO 53.4 LLUCON I	OLLUCON55.3 LUCON PO	LLUCON 42.1UCON PO	LUCON P47.9 CON PC			
8:00-9:00	51.9	50.1	47.5 LCON PC	52.9 con po	LUCON P 61.1 CON PC			
9:00-10:00	62.2	58.4	50.4	48.9	59.2			
10:00-11:00 N POLLUC	ON POLL 60.5 POLL	N POLLU 47.9 POLLUCO	P LLUC48.10LLUCON	POLLUCO 50.1LLUCON I	OLLUCON 58.1 UCON			
11:00-12:00	on rou 48.3	60.2	61.2	POLLUCO 67.7 LUCON I	OLLUCON 44.9 UCON			
12:00-13:00	59.3	50.5	52.4	51.2	50.1			
ON POLLU13:00-14:00 POLLUCO	POLLUC51.1OLLUC	POLLUCO 48.4 LLUCON I	OL LICON 58.3 LUCON PO	LLUCON 61.1UCON PO	LUCON P'53.4CON PC			
14:00-15:00	FOLLUC 58.4 OLLUC	POLLUCO 51.7 LLUCON I	OLLICON 60.2 LICON PO	45.9 CON PO	47.9 ON PO			
15:00-16:00	44.3	52.9	54.1	60.0	60.0			
16:00-17:00	ON POLL 45.3	49.4	45.6	42.8 LUCONI	OLLUCON 42.9 UCON			
ICON TO 17:00-18:00 N TO LUC	ON POLL 50.4 PO LUCO	N POLITE 51.5	POL C.49.20LLUCON	POLLUCO 40.9 LUCON I	DLLUCON 48.9 LICON			
18:00-19:00	68.4	47.8	43.8	52.3	51.2			
19:00-20:00	48.1	48.2	45.3	53.4	50.1 CON PC			
ON POLLU20:00-21:00 POLLUCO	POLLUC43.9 LLUCON	POLLUCO 55.3 LLUCON I	uco 56.3 Lucon Po	LLUCON 56.2 ICON PO	LUCON P49.9 CON PC			
21:00-22:00	56.4	50.6	68.6	47.9	50.0			

ON POLLUCON POLLUCON POLLUC	on Poll Con Pollucon					
Sampling Location	ON POLLUCON POLLUCON	During	Night Time - dB(A)Leq [#]	EUCON POLLUCON P	
Date of Monitoring	30/05/2020 & 31/05/2020	20/06/2020 & 21/06/2020	22/07/2020 & 23/07/2020	22/08/2020 & 23/08/2020	19/09/2020 & 20/09/2020	
22:00-23:00	67.5	50.9	50.2	44.8	56.1	
23:00-00:00	43.2	44.4	40.9	57.1 CON PO	47.4	
00:00-01:00	POLLUC55.4 OLLUCON	POLLUCO 59.3 LLUCON	OLLUCON 65.4 LUCON PO	IL ICON 55.6UCON POL	LUCON P(58.1CON P	
01:00-02:00	50.7	55.2 CON	42.8	69.1	56.2	
02:00-03:00	44.8	46.4	60.8	44.3	49.2	
03:00-04:00	ON POLI 64.2 TOLLUCO	N POLLU(50.4POLLUCO)	POLLUC 45.9	POLLUC 46.8 LUCON P	DLLUCON 45.0 LUCON	
04:00-05:00	57.8	54.6	54.8	51.1 LUCON I	54.0	
05:00-06:00	42.8	60.1	44.0	42.8	69.1	



Authorized Signatory

● FSSAI Approved Lab ● Recognised by MoEF, New Delhi Under Sec. 12 of Environmental (Protection) Act-1986 schedule II auditor

 $^{^{*}}$ dB(A) Leq. denotes the time weighted average of the level of sound in decibels on scale A which is relatable to human hearing. Day Time shall mean from 6:00 am to 10:00 pm and Night Time shall mean from 10:00 pm to 06:00 am.



Tables -18 - S and S Yard (South)and Open Storage Yard - 1 Ambient Noise Level Monitoring Results during the Day Time and Night Time in dB(A)Leg for the period of April 2020 to September 2020

POLLUCON POLLUCON POLLUCOI	During Day Time - dB(A) Leq#							
Sampling Location								
Date of Monitoring	30/05/2020	22/06/2020	23/07/2020	24/08/2020	21/09/2020			
N POLL 6:00-7:00 ON POLLUC	ON POLL 46.2 POLLUCC	N POLLUC50.9 OLLUCON	POLLUCC51.40LLUCON	POLLUCO 49.4 LUCON I	OLLUCON 51.5 UCO			
7:00-8:00	56.1 politico	44.2 OLUCO	48.2 LCON	53.4 UCON	58.1			
8:00-9:00	51.3	61.3	50.1	44.9	46.9			
9:00-10:00	70LUC 46.9	58.5	UCON45.1LUCON PC	LLUCON 42.8 CON PO	LUCON P(58.5CON			
10:00-11:00	50.5	51.8	52.3 CON PO	41.9	48.8			
11:00-12:00	51.4	44.5	42.6	52.4	51.0			
12:00-13:00	ON POLLU55.5 POLLU	N POLLUC61.1POLLUCON	47.3 CON	POLLUCO 42.8 LUCON I	011UCON 47.9			
13:00-14:00	ON POLL 58.8 POLL C	N POLLUC50.2POLLUCON	53.2 LUCON	POLLUCO 47.9 LUCON I	OLLUCON 65.1 UCC			
14:00-15:00	45.5	45.8	52.8	61.1	61.2			
15:00-16:00	POLLUC 47.4 OLLUC	POLLUCO 54.4 LUCON I	56.8 CON PC	50.0 CON PO	50.0			
16:00-17:00 РОШСО	POLLUC 44.8 OLLUG N	POLLUCO 57.2LLUCON I	OL CON 51.6 LUCON PO	LLUCON 44.9UCON PO	LUCON P(55.1CON			
17:00-18:00	69.9	55.1	47.2	40.9	50.0			
18:00-19:00	46.8	52.2	46.9	OLLUCO 51.3 LUCON I	44.9			
19:00-20:00 N POLLUC	ON POLL 48.6 PALUCO	N POLLUC 56.6 POLLUCON	POLLE (44.3) LLUCON	POLLUCO 48.9 LUCON I	OLLUCON 59.1 LUCC			
20:00-21:00	44.9	49.2	42.8	49.9	48.9			
21:00-22:00	54.8 54.8	46.7 LUCON I	45.7 LICON PC	47.6 CON PO	42.8			

CON POLLUCON POLLUCON POLLUC IN POLLUCON POLLUCON POLLUCO	18 – Open Storage Yard – 1						
Sampling Location	ON POLL CON POLLUCO	During	During Night Time - dB(A) Leq#				
Date of Monitoring	30/05/2020 & 31/05/2020	22/06/2020 & 23/06/2020	23/07/2020 & 24/07/2020	24/08/2020 & 25/08/2020	21/09/2020 & 22/09/2020		
22:00-23:00	51.1 POLLUC	42.9	52.9	61.8	61.1		
ON POL 23:00-00:00 N POLLU	POLL 47.6 POLLUCO	N POLLUC45.4 OLLUCON	POLLUC(48.10LLUC)	POLLUCO 50.7LLUCON I	OLLUCON 58.2 LUCON		
00:00-01:00	60.4	48.9	51.8	44.8	47.4		
01:00-02:00	59.3	POLLUCO 51.1	47.6	49.2	50.1		
02:00-03:00 POLICE	POLLUC(51.6) LLUCON	POLLUCO 59.9 LLUCON I	OLLUCON 50.4 LUCON PO	LLU DN 42.9JCON PO	LUCON P(45.9CON PC		
03:00-04:00	42.1	48.1	52.2	45.4	54.4		
04:00-05:00	50.3	58.1	54.3	54.6	65.2		
05:00-06:00	DN POLL 54.6 POLLUCO	N POLLUCS8.9 POLLUCON	POLLUC(42.40LLUCON	POLLUC 57.1LLUCON I	OLLUCON 57.1LUCON		

Note: Monitoring was not done due to COVID-19 from 28th March 2020 to 18th May 2020

Observation: Above given Results are within the specified norms as per The Noise Pollution (Regulation and Control) Rules 2000.



Authorized Signatory

 FSSAI Approved Lab
 Recognised by MoEF, New Delhi Under Sec. 12 of Environmental (Protection) Act-1986 schedule II auditor

[#]dB(A) Leq. denotes the time weighted average of the level of sound in decibels on scale A which is relatable to human hearing. Day Time shall mean from 6:00 am to 10:00 pm and Night Time shall mean from 10:00 pm to 06:00 am.



Tables -19 -S & S Yard (North) Boundary Wall Loco Shed Ambient Noise Level Monitoring Results during the Day Time and Night Time in dB(A)Leg for the period of April 2020 to September 2020

CON POLLUCON POLLUCON POLLUC	IN POLLUCON							
Sampling Location	IN POLLUCON POLLUCON POLLUCON During Day Time - dB(A) Leq# POLLUCON POLLUCON POLLUCON							
Date of Monitoring	31/05/2020	23/06/2020	24/07/2020	25/08/2020	22/09/2020			
6:00-7:00	56.2	40.8	50.6	48.2	59.2			
7:00-8:00 POLLUCO	POLLUC 47.6 LLUCON	POLLUCO 65.1LLUCON I	OLLUCON 50.8 UCON PO	LLUCON 58.1 JCON POL	LUCON PC54.1CON PC			
8:00-9:00	60.4	55.8	60.9	55.4 con pol	69.1			
9:00-10:00	48.2	48.6	68.1	52.6	46.9			
10:00-11:00 N POLLUC	ON POLL 55.4 POLL	N POLLUC42.8 OLLUCON	P LLUC 45.90LLUCON	OLLUCO 42.9 LUCON P	DLLUCON 52.8 UCON			
11:00-12:00	ON POLI 50.7 POLI C	м роци 48.3 описов	56.5	описо 47.9 исом в	14.9 CON			
12:00-13:00	54.3	46.4	40.6	60.0	58.1			
13:00-14:00	POLLUC 53.9 OLLUC	POLLUCO 56.5 LUCON I	OL LICON 55.2LUCON PO	LLUCON 46.6 CON POL	LUCON P(62.1CON P			
14:00-15:00	POLLUC 57.3 OLLUC	POLLUCO 43.9 LUCON I	OLLICON 46.8 LICON PO	LLUCON 62.1LICON POL	LUCON PC50.1CON PC			
15:00-16:00	60.2	44.9	50.0	50.0	50.0			
16:00-17:00	54.9	57.4	54.6	44.9	55.6 LCON			
TON POL 17:00-18:00 N POLLUC	ON POLLU47.5 PO JUCC	N POLICE 57.1	POL CC58.40LLUCON	POLLUCO 60.0 LUCON P	DLLUCON 48.8 UCON			
18:00-19:00	68.1	52.1	47.8	40.9	54.2			
19:00-20:00	45.4	50.3	52.6	40.9	60.0			
N POLL 20:00-21:00 POLLUCO	POLLUC 57.5 LLUCON	POLLUCO 52.3 LLUCON I	UCON 44.4 LUCON PO	LLUCON 152.3 JCON POL	LUCON P(52.8CON P			
21:00-22:00	52.9	45.6	56.9	55.6	45.9			

N POLLUCON POLLUCON POLLUC	ON POLL CON POLLUCON POLLUCON POLLUCON 19 - Loco Shed POLLUCON POLLUCON POLLUCON POLLUCON						
Sampling Location	ON POLICION POLLUCON	During	Night Time - dB((A) Leq# 25/08/2020 & 26/08/2020 45.4 42.9 50.7 47.8 58.1 45.6	LUCON POLLUCON P		
Date of Monitoring	31/05/2020 & 01/06/2020	23/06/2020 & 24/06/2020	24/07/2020 & 25/07/2020	25/08/2020 &	22/09/2020 & 23/09/2020		
22:00-23:00	47.8	55.9	56.1	45.4	52.1		
23:00-00:00	48.1	54.2	48.6	42.9	47.9		
00:00-01:00	POLLUC(61.1OLLUCON	POLLUCO 57.8 LUCON I	OLLUCON 44.6 LUCON PO	CON 50.7 CON POL	LUCON P(58.2CON		
01:00-02:00	POLLUC 55.1	51.7 LUCON	60.1	47.8	42.9		
02:00-03:00	43.6	55.1 ST.1	62.3	58.1	68.1		
03:00-04:00	ON POLL 50.6 TOLLUCO	N POLLUC43.6 OLLUCON	POLLUC 45.6	POLLUCON 45.6 LUCON P	DLLUCON 57.1.UCON		
04:00-05:00	47.4	52.9	40.2	45.7	44.9		
05:00-06:00	60.1	47.4	63.1	52.4	52.8		



Authorized Signatory

◆FSSAI Approved Lab ◆ Recognised by MoEF, New Delhi Under Sec. 12 of Environmental (Protection) Act-1986 schedule II auditor

 $^{^{*}}$ dB(A) Leq. denotes the time weighted average of the level of sound in decibels on scale A which is relatable to human hearing. Day Time shall mean from 6:00 am to 10:00 pm and Night Time shall mean from 10:00 pm to 06:00 am.



Tables - 20 - Lakhi Village (Below Conveyer Belt) Ambient Noise Level Monitoring Results during the Day Time and Night Time in dB(A)Leg for the period of April 2020 to September 2020

UCON POLLUCON POLLUCON POLLUC	20 - Lakhi Village (Below Conveyer Belt)							
Sampling Location	ON POLLUCON POLLUCON During Day Time - dB(A)Leq#)N POLLUCON POLLUCON POLLUCON P							
Date of Monitoring	31/05/2020 24/06/2020 25/07/3		25/07/2020	26/08/2020	23/09/2020			
6:00-7:00	50.1	58.1	50.2	52.6	46.5			
ON POLLUC 7:00-8:00 POLLUCO	POLLUC47.9 OLLUCON	POLLUCO 40.9	OLLUCON 45.5 LUCON PO	ILLUCON 60.0 ICON PO	LUCON P 54.8 CON PC			
8:00-9:00	50.9	44.8	58.2	46.6	58.1 ON PC			
9:00-10:00	52.8	51.3	47.6	58.5	42.9			
10:00-11:00 N POLLUC	ON POLL 59.4 POLL	N POLLU 60.1 POLLUCON	P LUC 60.1 DLUCON	POLLUCO 48.4 LUCON I	OLLUCON 55.2 UCON			
11:00-12:00	ON POL 52.3	N POLL 50.8	55.1 CON	POLLUCO 40.6 LUCON I	49.3 LCON			
12:00-13:00	53.4	55.6	45.8	50.0	59.1			
ON POLL 13:00-14:00 POLLUCO	45.6°LLUC	70LUC 50.4	0 47.4 UCON PC	ALLICON 44.9 ICON PO	LUCON P(53.9CON PC			
14:00-15:00	РОЦИС 47.8 ОЦИС	58.9	66.1	LLUCON 60.0 CON PO	60.1			
15:00-16:00	50.0	50.0	65.1	40.9	40.9			
16:00-17:00	ON POLL 55.6	42.9	42.9	52.3 LUCON I	49.1 UCON			
17:00-18:00 POLICE	ON POLL 57.2 PO LUCO	48.1	70L C 56.70LLICON	POLLUCO 55.6 LUCON I	DLLUCON 56.1 LUCON			
18:00-19:00	44.2	56.8	44.8	49.4	47.9			
19:00-20:00	47.2	59.8	58.1	53.4	57.1			
ON POLL 20:00-21:00 POLLUCO	POLLUC48.4	POLLUCO 54.8 LLUCON I	UCON 50.3 LUCON PO	DLLUCON 47.9UCON PO	LUCON P(48.9CON PC			
21:00-22:00	57.1	56.4	41.8	S1.1 LCON PO	50.4			

ICON POLLUCON POLLUCON POLLU	ON POLITION POLICION						
Sampling Location	During Night Time - dB(A)Leq#						
Date of Monitoring	31/05/2020 & 01/06/2020	24/06/2020 & 25/06/2020	25/07/2020& 26/07/2020	26/08/2020 & 27/08/2020	23/09/2020 & 24/09/2020		
22:00-23:00	45.9	47.8	47.8	51.3	49.2		
23:00-00:00	48.3	45.9	51.2	61.1	58.3		
00:00-01:00	POLLUC51.8 OLLUCON	POLLUCO 58.2 LLUCON I	OLLUCON40.8 LUCON P	LICON 45.0 ICON POL	LUCON P(45.4CON PC		
01:00-02:00	55.3	51.8	52.3 JCON P	62.1	55.3		
02:00-03:00	42.4	50.6	60.2	45.6	42.9		
03:00-04:00	ON POLISE.9 POLLUCO	N POLLU(52.4POLLUCON	POLLUC 49.2	POLLUC 50.3 LUCON P	DLLUCON 53.9 LUCON		
04:00-05:00	49.4	49.3	POLLUC 51.3	58.3	45.9		
05:00-06:00	51.5	51.5	56.2	56.8	50.4		



Authorized Signatory

● FSSAI Approved Lab ● Recognised by MoEF, New Delhi Under Sec. 12 of Environmental (Protection) Act-1986 schedule II auditor

[#]dB(A) Leq. denotes the time weighted average of the level of sound in decibels on scale A which is relatable to human hearing. Day Time shall mean from 6:00 am to 10:00 pm and Night Time shall mean from 10:00 pm to 06:00 am.



3H. DG SETS STACK EMISSION AND NOISE LEVEL MONITORING: - POLICE

Table No.: 3H.1 - DG Sets Stack Emission Monitoring Results for the period: April-2020 to September-2020

Sr.	l Parameters i linit			DG Set # 1 MRSS (SS5)		DG Set # 2 (SS7B)		DG Set # 3 Marine (SS8)		DG Set # 4 Silo (SS11)	
No.		Unit	26/05/ 2020	22/08/ 2020	26/05/ 2020	22/08/ 2020	26/05/ 2020	22/08/ 2020	26/05/ 2020	22/08/ 2020	
1	Particulate Matter	mg/Nm³	24.37	20.44	16.84	12.51	26.74	23.42	19.42	16.64	
2	Sulphur Dioxide	ppm	4.53	5.49	6.96	4.81	8.70	6.21	5.28	4.37	
3	Oxide of Nitrogen	ppm	26.42	31.23	29.36	26.60	33.73	30.45	35.81	28.37	
4	Non Methyl Hydro Carbon (NMHC)	mg/m³	Not Detected	Not Detected	Not Detected	Not Detected	Not Detected	Not Detected	Not Detected	Not Detected	
5	Carbon Monoxide (CO)	mg/m³	5.82	8.59	8.29	6.25	6.13	8.44	9.32	6.36	

Table No.: 3H.2 - DG Sets Noise Level Monitoring Results for the period: April-2020 to September-2020

C N	DG Set Average Noise Level In Leq. dB(A)				
Sr. No.	Sampling Location	At 1 m from the	enclose outside		
	Sampling Date	26/05/2020	22/08/ 2020		
1.	DG Set # 1MRSS (SS5)	73.6	72.9		
2.	DG Set # 2 SS7B	72.5	73.5		
3.	DG Set # 3Marine (SS8)	71.8	72.6		
4.	DG Set # 4Silo (SS11)	72.6	71.8		



Authorized Signatory

● FSSAI Approved Lab ● Recognised by MoEF, New Delhi Under Sec. 12 of Environmental (Protection) Act-1986 schedule II auditor

<u>Annexure-4</u>: Compliance Status of EMP as mentioned in the EIA study For Phase-III Expansion of Adani Petronet (Dahej) Port Pvt. Ltd., September' 2020

S. No.	EMP Conditions	Compliance Status
A.	ENVIRONMENTAL MANAGEMENT PLAN (CON	ISTRUCTION PHASE)
1.1	Air Quality Management Plan	
	Dust suppression systems will be installed for	Complying with
	fugitive dust emission control while undertaking	Water sprinkler and mist canon is being used to
	civil works.	suppress the fugitive dust during construction
	Describer containing of goods will be undertaken on	activity.
	Regular wetting of roads will be undertaken on	Complying with.
	the paved and unpaved artillery roads.	Regular wetting of roads is undertaken on the paved and unpaved arterial roads.
	Vehicle tyre washing facilities will be provided at	Complied
	the entrance to prevent spillover of dust sticking on tyre outside the facility.	Vehicle tyre washing system has been provided.
	Construction materials kept in open area will be	Complying with.
	provided with barrier in order to prevent wind	Construction material is being kept in a secure
	carryover of dust.	area.
	Construction materials transportation in and	Complying with.
	outside the port will be appropriately covered to prevent fugitive dust emissions.	Material transportation is being done through trucks covered with tarpaulin.
	Civil and Mechanical fabrication works will be	Complying with.
	carried out within the port facility at an	
	appropriate location to avoid impact on the local air quality at project construction site.	·
	All construction equipment's at site will be	
	subjected to regular maintenance to minimize	
	the vehicle exhaust.	minimize the vehicle exhaust.
	All trucks deployed at site will be a provided with	Complying with.
	fitness and pollution under control certificate.	All vehicles are being checked for PUC.
	DG set with appropriate stack height as per	
	CPCB guidelines for effective dispersion of	
	pollutants shall be provided.	stack height in compliance to the CPCB standards.
1.2	Noise Quality Management Plan	Staridards.
	DG set with acoustic enclosure will be installed	Complying with.
	for power supply to construction activities.	All DG sets (standby source) are provided with
	1 11 3	acoustic enclosures.
	All high decibel noise generating equipment's	Complying with.
	should be repaired to meet the compliance noise	
	level.	with acoustic enclosures.
	No activity involving with high intensity and	Complying with.
	magnitude of operation should be deployed.	All construction and operation activities
	Silencers will be provided in Vehicle exhaust.	are in compliance with the Noise level
		Norms.
		Monitoring of noise level is being done by
		M/s Pollucon Laboratories, NABL
		accredited and MoEF&CC recognized
		laboratory.
		Monitoring reports are presented in the Approximation 2C
		Annexure 3G.

S. No.	EMP Conditions	Compliance Status
3.140.	Onsite fabrication activities will be undertaken at	
	a designated location, which should be located	Separate designated fabrication yard has been
	away from the office buildings and any other	provided.
	working areas.	
	In case noise emissions from the fabrication	Complying with.
	activities exceed a level of 85 dB(A) at the fence-	There is no occasion till date for exceeding
	line of the fabrication yard, temporary noise	the noise level at the port boundary.
	barrier will be installed.	Persons working in the fabrication yard are
		provided with PPEs.
	Portable diesel engine generators and diesel	•
	engine driven compressors, if any, will be	All noise generating equipment's are provided
	covered with acoustic enclosures.	with acoustic enclosures.
1.3	Sewage Management Plan	
	Sewage generated from the construction site	Complying with.
	will be treated in existing STP of 27 m ³ capacity.	Domestic effluent is being treated in STPs. The
	Treated water will be used for green belt	treated water confirming to the norms is being
	development / landscaping after achieving GPCB	used for horticulture purpose. The monitoring
	prescribed standards.	results of the treated wastewater from STP for
	•	the period from April' 2020 to September' 2020
		are enclosed as Annexure –3F .
1.4	Solid and Hazardous Waste Management Plan	
	Solid waste generated will be segregated at	Complying with.
	source for biodegradable and non-	All solid waste is being segregated for
	biodegradable with an option of reuse or recycle	biodegradable and non-biodegradable.
	before disposal	Biodegradable waste is being decomposed
		in Bioneer and other waste is being
		disposed in compliance to the Solid Waste
		Management Rules - 2016.
	All hazardous waste generated will be	. , ,
	·	Hazardous waste is being managed in
	Management Rules, 2008.	compliance to the Hazardous Waste
		Management Rules 2016.
	Recycle/Reuse waste will be sold to authorized	
	recyclers	Recyclable waste such as used oil, Discarded
		dram etc. is being sold to authorize recyclers
		only.
1.5	Construction Phase Storm Water Runoff	
	Existing storm water drainage network will be	
	further strengthened and developed near the	9 9
	project site to prevent surface runoff to the sea.	provided and regular maintenance is being
		done.
B.	ENVIRONMENTAL MANAGEMENT PLAN (OPE	
2.1	Air Quality Management Plan - Coal Handling a	
	Appropriate stack height will be provided to DG	
	sets to disperse the gases into the atmosphere as	
	per the guidelines suggested by Central Pollution	
	Control Board.	standards.
	Existing Port has installed robust dry fog dust	
	suppression system (DFDS) at the Jetty,	I
	conveyor belt, transfer tower, and discharge	operating wen.
	point at coal stack yard area. Various types of	
	water spray nozzles have been installed and the	

S. No.	EMP Conditions	Compliance Status
J. 14U.	water spray is carried out through atomized	compilation oralias
	water spray over the sources using compressors	
	thereby controlling the fugitive dust effectively.	
	Total number of nozzles installed in the port is	
	350 nos. It is recommended to maintain the same	
	systems for the proposed project activities	
	At coal stack yard, 100 sprinklers have been	Complying with.
	installed to control fugitive coal dust emissions. At a time 4 sprinklers will be operated and consumes water around 3600 LPM. Similarly, for the proposed expansion of port from 11.7 to 23 MMTPA such a robust DFDS and Sprinklers will be installed and maintained with maximum efficiency.	 At coal stack yard, 130 sprinklers are maintained and operating well. Pavement of the additional storage area is completed. Installation of water sprinklers and other DSS measures will be complete before storage of coal.
	To prevent wind carryover of dust from coal stack yard, wind barrier have been erected around the coal stock pile area at a height of 14m from the ground level. The wind barrier is of galvanized sheet with perforated holes to withstand high velocity wind has been fitted in the structural beams and erected in solid foundation thereby effectively control the wind carryover of dust from the stock piles.	Wind breaker of the same specification shall be
	Road sweeping of dust is being undertaken using	Complying with.
,	mobile van thereby preventing settled dust gets airborne due to movement of vehicles and high wind velocity and the same is recommended High capacity vacuum cleaning machine installed at mobile truck is deployed for removal of dust settled on roads and the same practices will be implemented in the proposed project.	Two dust sweeping machines (mobile van) & one tractor weeping machine are working at site.
	Regular wetting of the roads is undertaken	Sprinkling of water is being done on the roads
2.2	Noise Control Management Plan	
	High speed rotating equipments such as gantry cranes motors, hydraulic systems will be installed within-built acoustic systems to maintain the noise decibel as per the manufacturer specifications	Mechanization of the south jetty is yet to be done.
	DG sets installed in open area will be provided with acoustic enclosure	Complying with. DG sets installed in open area will be provided with acoustic enclosure
	Compressors and Diesel generators and pump house will be installed in separate building provided with noise absorbing materials on the walls	Complying with. Compressor and DG sets & Pump house are installed in separate building and provided with acoustic enclosures.
	Movement of vehicles within the port will be restricted with speed control measures	Complying with.Speed is limited within the port premises.

S. No.	EMP Conditions	Compliance Status
		Proper signage also provided within the
		premises.
	Using silent exhaustion pipes for major diesel	Complying with
	engine vehicles and heavy trucks operated inside	, ,
	the port	trucks operated inside the port are with silent
	Planting trees which acts as barrier to arrest	exhaust. Complying with.
	dispersion of noise levels along the internal roads	1
	and port boundary	19.40 ha including periphery of the project
	and port bodingary	boundary.
	Using electricity powered equipment inside the	
	port instead of diesel powered ones will be	Liebherr & Gottwald Crane, Stacking &
	explored to the extent possible	Reclaiming Conveyor, BWSR equipment are
		using electricity powered instead of diesel
		powered inside the port.
		Complying with.
	implemented to modify operation to address	
	noise pollution if occurs	proper change management process in place for any kind of deviation. However, there is no
		occurrence of noise level exceeding norms.
2.3	Storm Water Management Plan	coodination of the last total exceeding the this.
	Following areas will be provided with storm water	Complying with.
	drainage systems to prevent any surface run-off	Coal stock pile and Railway siding area are
	in to the sea.	provided with storm water drainage.
	 Reclamation of 23 Ha back up area 	Reclamation of 23 Ha area is being done.
	 Coal stock pile development of 7.7 Ha area 	
	Railway siding area	
	• The drainage water will be channeled through a	
	series of sediment traps to remove the majority	Runoff from the coal storage is being routed
	of the coal sediment before discharging into the natural drains.	through dump pond where all the particles settled down.
2.4	Solid & Hazardous Waste Management Plan	Settled down.
	Port operator will prepare the robust waste	Complying with.
	management plan for the entire operations,	
	process carried out during operation. As part of	
	the plan, a scavenging boat will be anchored for	high wind into the sea.
	collection of waste due to windblown in to the	
	sea.	
	In addition to the plan, the wastes that are	
	expected to be generated will be disposed accordingly. The hazardous waste generated	
	from the port operation will be disposed as per	, · · · · · · · · · · · · · · · · · · ·
	the HWM Rules 2008.	inianagement rules as amended in 2010.
	Solid Waste generated during port operations	
	will be disposed as per Solid Waste (Management	
	& Handling) Rules 2000. Wherever possible the	
	recycle and reuse will be explored for possibilities	
	of recovery of any useful material. Option for	
	recycle/reuse if not economical, then the waste	
_	will be disposed as per the SWM Rules, 2000.	
2.5	Green Belt Development Plan:	

S. No.	EMP Conditions	Compliance Status
	It is proposed to develop nearly 6 ha. of green	•
	cover all along the boundary of the port. Green	
	Buffer Zone is being implemented at Eastern	area of 19.40 ha including periphery of the
	project site along the boundary. Saplings of	project boundary.
	Casuarina and Pedilanthus are planted along the	
	coal stacking yards and periphery of port area.	
	It is proposed to develop further three tier	
	greenbelt to increase efficiency of dust control.	
2.6	Community Development Plan	
	The proposed CSR programs are based on the	•
	needs felt and socioeconomic indicators of the	3 1
	study. The proposed CSR programs can be	by Adani Foundation. Adani Foundation is
	initially implemented in the five villages of the	· ·
	study area that is Lakhigam, Luvara, Jageshwar,	
	Ambetha and Dahej. Based on the outcome of	as Annexure – 2 .
	the CSR programs, it can be expanded to the	
	other villages apart from the study area. The	
	proposed CSR Programs can be grouped into the	
	following subheadings. Health Promotions Programs	
	✓ Health Camps and Health Awareness	
	programs on Institutional Births and	
	Immunization programs	
	✓ Mobile Clinic	
	Education Promotion Programs	
	✓ Providing sustenance funds for	
	maintaining School Infrastructure like	
	Drinking water Facilities, Sanitation	
	facilities and providing supplies etc	
	✓ Providing scholarship programs	
	✓ Sport Coaching centre	
	Economic Development Programs	
	✓ Knowledge centre regarding various	
	government schemes and latest	
	technology	
	✓ Skill Development Training Programs	
	Women Empowerment	
	✓ Sanitation Promotion Programs	
	✓ Construction and Maintenance of	
	Sanitation complex	
	 ✓ Awareness Programs Infrastructure development Programs 	
	✓ Developing internal roads of villages	
	✓ Developing trainage systems	
	✓ Solar Street Lights	
	✓ Construction / Maintenance of	
	Community Halls	
	✓ Social Forestry	
2.7	Village Specific Infrastructure Development	
	Programs:	
L	- 	

S. No.		El	MP Conditions	Compliance Status
	S.	Village	Programs	
	No.		Developing proper drainage	
	1.	Luvara	system in the village.	
	2.	Dahej	Providing Safe Drinking	
		Barroj	water Facilities in the schools	
	3.	Dahej	Developing medical facilities	
			in the PHC such as facilities	
			for storage of perishable	
			medicines,	
	4.	Jageshwar	Developing Drainage System	
	5.	Lakhigam	Developing Drainage System	
	6.	Lakhigam	Developing Solar Street	
		Luvara	Light and Internal Village	
	7.	Jageshwar Ambetha	Roads Proings	
			Developing Drainage System	
	8.	Study	Mobile Clinic providing	
		Area Villages	medical facilities in the villages of the study area by	
		villages	having periodic visits and	
			health camps.	
	9.	Study	Developing Safe Drinking	
		Area	facilities at Schools in the	
		Villages	study area.	
	10.	Jageshwar	Providing training programs	
			on latest technology of fishing, free fishing	
			equipments and providing	
			vocational training	
			programme for alternate	
			income source.	
2.8			lanagement Cell	
			dy established and maintained	
			•	APDPPL has a well structured Environment Management Cell with qualified manpower for
	level	executive	. / 11	implementation of the Environment
				Management Plan. Detail of the Environment
			tal Clearance obtained and	· ·
	GPCE			
		U	ities are being undertaken by	
	MoEF	5		
		onmental	laboratories. Environmental rts are regularly submitted to	
		•	fice, Vadodara and New Delhi.	
			ner strengthened in view of the	
			sion by augmenting resources	
	such	as manpow	ver and field equipments, for	
			nce of environmental clearance	
	condi	tions. Envir	onmental monitoring program	

S. No.	EMP Conditions	Compliance Status
	will be undertaken by MoEF recognized and	
	NABL accredited environmental laboratories as	
	part of compliance report preparation and its	
	submission to GPCB, MoEF Regional Office,	
	Vadodara and New Delhi.	
2.9	Cost Estimates for Environmental	
	Management Plan:	
	The estimated total cost of the proposed project	Complied.
	is Rs.464.32 Crores. Under the project, about	
	Rs.173.35 Crores is allocated towards pollution	Environmental Management and Socio
	control equipment, implementation of	Economic activities.
	environmental pollution control measures and	Key components of environment budget are
	environmental management programs.	environmental Monitoring, STP's (O&M),
		Closed Conveyor System Maintenance etc.
		The allocation of revenue budget for
		Environment Cell for the FY 2020-21 was
		approx. Rs. 365.24lacs. Details of the
		environmental budget and expenditure for
		the period April, 2020 to September, 2020 is
		enclosed as Annexure – 6 .

Annexure-II Adani Petronet (Dahej) Port Pvt. Ltd. Green Zone

Sr.no.	Location	Area in (Hect.)	Tree (No.)	Tree Spp.	Shrubs (Sq. Mt.)	Green Carpet (Sq.Mt.)	Palm	Remarks	FY
		0.45	500	Delonix regia/ Peltoforum /casurina (3 x3 m)			25		
	PMC office area Landscape / old pump	0.23	250	Cassia semia/peltoforum/conocarpus (3 x3 m)	1000	1500			
1	house /Road side	0.20	450	Coconut spp./ fruit trees / Dragon fruit /boganvallia (1.5 x 3 m)		1300		Implemented	2010-11
	Back side lakhibaba temple &Boundry site plantation (phase -1)	0.39	1300	Casurina Equsitifolia (1.5x 2 m)	0	0			
	Back side lakhibaba temple &Boundry site plantation (phase -1 a)	0.27	600	Casurina Equsitifolia (1.5x 3 m)	0	0	0		2011-12
	Total	1.54	3100		1000	1500	25	Implemented	
	Gcptcl boudry wall site plantation (phase	1.35	6000	Casurina Equsitifolia (1.5x 1.5 m)					
2	APPPL office area (SS-7)	0.32	400	Delonix regia /peltoforum/conocarpus/neem (2x4 m)	800	8000	200		2011-12
	Gcptcl boudry wall site plantation (phase	0.11	500	eucalyptus/ conocarpus (1.5x 1.5 m)	0	0	0		
	Total	1.78	6900		800	8000	200	Implemented	
3	LNG Site Boundry wall site plantation	Site Boundry wall site plantation 0.90	4000	Casurina Equsitifolia /conocarpus(1.5x 1.5 m)	0		500	Implemented	2012-2013
4	Stack yard	0.68	3000	Casurina Equsitifolia/Eucalyptus /conocarpus(1.5x 1.5 m)	0 0 0				2012-2013
	Total	1.58	7000		0	0	500		
	Road site Avenue tree plantation	0.68	1500	Casurina Equsitifolia/Conocarpus (1.5x 3 m)	3000	200	200		
5		1.44	1600	Conocarpus (3x3 m)				Implimented	2042 2044
		0.90	1500	Conocarpus (2x3m)]	2013-2014
	Total	3.02	4600.00		3000	200	200		
		0.24	525.00	Casurina Equsitifolia (1.5x 3 m)				Implemented	
		0.35	220.00	Conocarpus (4x4 m)				Implemented	
6	Main gate Area Deritory /FUS/Deed side	0.23	500.00	Golden Bamboo (1.5x 3 m)				Implemented	2014-15
6	Main gate Area Perifery /EHS/Road side	0.60	500	Azardirecta indica /peltoforum/ Casurina (3x 4 m)				Implemented	2015-16
		0.256	320	Conocarpus /Casurina/forest trees (2x4 m)	3450	2500		Implemented	
		0.324	810	Conocarpus /Casurina (2x 2 m)				Implemented	
	Total	2.0	2875.0		3450	2500	0		
		0.15	255	Conocarpus /Casurina (2x 3 m)	0	0			
7	Coal yard area /Railaway yard	1.13	5000	Casurina Equsitifolia/conocarpus (1.5x1.5 m)	0	0	2000	Implemented	2016-17
7	Ţ	1.13	5000	Casurina Equsitifolia/conocarpus (1.5x 1.5m)		0		Implemented	2017-18
		2.40	10255.00		0	0			
	Permenant Godown area	0.36	1380	Shrubs and forest tree plantation	1500	2100	100	Implemented	
	Coal Yard Area	1.14	2861	Conocarpus /Casurina (2x 2 m)	1200	0	0	Implemented	2018-19
	Perifery road side	0.68	3000	eucalyptus /conocarpus(1.5x 1.5 m)	0	0		Implemented	<u> </u>

	Total	2.18	7241.00		2700.00	2100.00	2000.00	
8	Near J10 Junction	0.05	120	Conocarpus /Casurina (1 x 1 m)				
	Sea side New Development	0.27	1480	eucalyptus /conocarpu/ Bouganvallia/ shrubs (1x 1 m)	500			
	Marine Police Station	0.17	250	Azardirecta indica /peltoforum/ Casurina (3x 4 m)	200			
Old pump house /silo area 0.11		0.11	480	Azardirecta indica /peltoforum/ Casurina (1.5x 1.5 m)				
	Port Yard Area	0.12	400	eucalyptus /conocarpus(0.80x 0.80m)				2019-20
	Ramji Temple Area / Lakhigam school 0.49 820		Azardirecta indica /peltoforum/ Casurina/conocarpus					
	Near ODC Gate		30	Psidium guajava (Guava) (1.5 x 1.5m)				
	Workshop area	0.02	50	azadirachta indica (1.5 x 1.5m)				
	Workshop area		30	peltophorum pterocarpum (1.5 x 1.5m)				
	Total	1.23	3660					
Trees	s Total Green Zone Area (Ha)	15.714450	45631.00		10950.00	14300.00	2925.00	
hrub/carp	et /palm Total Green Zone Area (Ha	3.695			1.095	1.43	1.17	
	Total Green Zone Area (Ha)	19.40945						

<u>Annexure – 6</u>: Environment Budget and Expenditure for the FY: 2020-21

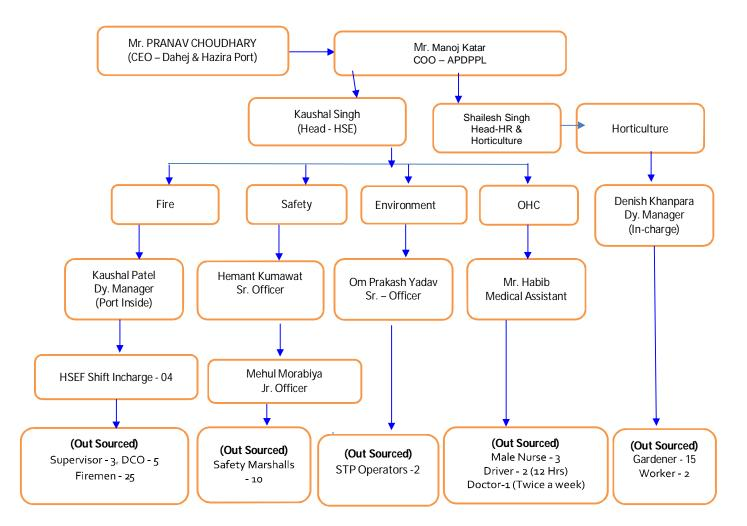
S.	ACTIVITY/ CATEGORY	BUDGET	EXPENDITURE
NO.	ACTIVITY CATEGORY	(IN LAC)	(IN LAC)
1.	EHS Manpower	7.0	3.43
2.	Legal & Statutory Expenses	5.0	4.0
3.	Environmental Monitoring Services	21.0	7.94
4.	Cost for Water Consumption and use dust suppression	104.7	31.56
5.	Hazardous Waste Management & Disposal	2.0	2.15
6.	Greenbelt Development and Plantation	43.64	17.0
7.	O&M of Sewage Treatment Plant	6.70	2.97
8.	Environment Day Celebration	0.10	0.10
9.	Treatment and Disposal of Bio-Medical Waste	2.0	0.96
10.	Operation and Maintenance of Road Cleaning equipment and manpower	56.72	27.31
11.	Operation and Maintenance of Fire staff engage in water sprinkling activity	79.38	20.30
14.	Environmental Study / Audit and Consultancy	5.0	3.07
15.	Bio Shield Project at village Malpur & Jambusar, Bharuch 1000m x 200m(1.0km)	7.0	6.78
16	EHS Display Board	5.0	0.0
	TOTAL AMOUNT (IN LACS)	345.24	127.39

	CAPITAL EXPENDITURE					
S. NO.	ACTIVITY/ CATEGORY	BUDGET (IN LAC)	EXPENDITURE (IN LAC)			
1.	Roof top rain water harvesting project	20.0	0.0			
	TOTAL AMOUNT (IN LACS)	20.0	0.0			
	TOTAL AMOUNT (IN LACS)	365.24	127 30			

Annexure - 7: Organogram of APDPPL - Environment Management Cell

ADANI PETRONET (DAHEJ) PORT PVT. LTD.

Department: QHSE Management Cell



	Details of Environment Cell							
S. No.	Name	Designation	Qualification	Work Experience				
1.	Kaushal Singh	Dy. Manager -HSE Dip-Mech, PGDFS, NEBOSH		13.5 Years				
2.	Denish Khanpara	Dy. Manager (Horticulture)	B.Sc. Horticulture, Post Diploma In Environment Technology (PDIEMT)	13.5 Years				
3.	Kaushal Patel	Dy. Manager (Fire)	B.Sc. Fire, Post Diploma In Environment Technology (PDIEMT)	15.5 Years				
4.	Hemant Kumawat Sr. Officer (Safety)		Dip – Mech, Dip. In Fire & Safety, NEBOSH	11 Years				
5.	5. Om Prakash Yadav Sr. Officer (Environment)		M.Sc. Environment Science	6.5 Years				
6.	6. Mehul Morabiya Jr. Officer		B.Sc. Fire & Safety, Advance Diploma in Industrial Safety, NEBOSH	10.5Years				

Annexure-8



GUJARAT POLLUTION CONTROL BOARD

PARYAVARAN BHAVAN

Sector-10-A, Gandhinagar-382 010

Phone: (079) 23226295

Fax : (079) 23232156

Website: www.gpcb.gov.in

By R.P.A.D.

CONSOLIDATED CONSENT AND AUTHORIZATION (CC & A) <u>CCA NO</u>: AWH- 109820

NO: GPCB/BRCH-B/CCA-06(7)/ID-31664/

DT:

In exercise of the power conferred under section-25 of the Water (Prevention and Control of Pollution) Act-1974, under section-21 of the Air (Prevention and control of pollution)-1981 and Authorization under rule 3(c) & 5(5) of the Hazardous waste (Management and Handling & Trans boundary movement) rules, 2008 framed under the Environmental (Protection) Act- 1986. This Board is empowered to Grant CC&A.

And whereas Board has received consolidated consent application letter No. 177366 dated 30.06.2020 for the Consolidated Consent and Authorization (CC & A) of this board under the provisions/ rules of the aforesaid Acts. Consents & Authorization are hereby granted as under:

CONSENTS AND AUTHORISATION

(Under the provisions/rules of the aforesaid environmental acts) To,
M/s ADANI PETRONET (DAHEJ) PORT PVT LTD
AT & PO LAKHIGAM-392130
TAL- VAGRA,
DIST- BHARUCH.

- 1. Consent Order No. AWH- 109820 date of issue 19.10.2020
- 2. The consents shall be valid up to 16/07/2025 for use of outlet for the discharge of trade effluent and emission due to operation of Port/ Jetty having facilities for storage and Distribution of Solid Cargo handling facility of 0.99 MMTPM at Adani Petronet (Dahej) Port Pvt. Ltd. Village: Lakhigam 392130, Tal: Vagra, District: Bharuch.
- 3. SUBJECT TO THE FOLLOWING SPECIFIC CONDITIONS: -
- 3.1 The applicant shall comply with the Environment Protection Act- 1986, Hazardous Waste (Management, Handling & Transboundary Movement) Rule-2008, Forest (Conservation) Act 1980 and Rule 1981. The Petroleum and Minerals Pipeline (Acquisition of Right of User land) Act 1962
- 3.2 Necessary Clearance for the adequacy of safety measures shall be obtained from concerned authorities.
- 3.3 The applicant shall obtain necessary permission for acquisition of land for infrastructure Corridors (Rail & Road) from the concerned authorities.
- 3.4 On site off site emergency plan & disaster management plan shall be prepared.

Clean Gujarat Green Gujarat

ISO - 9001 - 2008 & ISO - 14001 - 2004 Certified Organisation

- 3.5 Application shall provide all required / adequate measures for controlling water pollution, air pollution and noise pollution resulting during construction phase & operation phase.
- 3.6 The applicant shall have to comply with the Manufacture, Storage and Import of Hazardous Chemicals Rule, 1989 framed under the Environment (Protection) Act-1986.
- 3.7 Adequate provisions infrastructure facilities such as water supply, road, sanitations etc. should ensure to avoid environmental degradation in the surrounding areas. These facilities should be brought into existence during the construction phase/ and will remain in existence therefore asperof the infrastructure built up in the area for local development purpose.
- 3.8 Adequate culverts should be provided incivil structures in the intertidal area to allow for freeflow of water.
- 3.9 All details regarding the mangrove belt and other forestation work must be worked out in consultation with the state forest department and details sent to GPCB.
- 3.10 Ground water extraction will not be allowed at any stage.
- 3.11 Adequate noise control measures should be ensured in various projects—activities—and due—to increase in traffic, which is take place during construction and operation phase.
- 3.12 An organization structure should with latest R&D facilities and suitable equipment for environmental andforestry management activities through creation of environment management cell. Adequate funds should be earmarked for this cell.
- 3.13 To prevent discharge of bilge wastes sewage and other liquid wastes from the oil tankers/ships into marine environment, adequate system for collection treatment and disposal of waste must be provided as per provisions of MARPOL convention.
- 3.14 Solid waste shall be disposed of at approved landfill site.
- 3.15 All measures for control of environmental pollution shall be provided before putting the port terminal & storage facilities into operation and the responsibility tor adhering to all norms of environment& pollution control shall rest with the project developer.
- 3.16 All design, contraction & operation philosophy as specified in the comprehensive marine environmental impact assessment will be adhered to.
- 3.17 A specific Oil Spill Response Plan shall be prepared before commissioning of the Project.

4. CONDITIONS UNDER THE WATER ACT: -

- 4.1 The quantity of total water consumption shall not exceed 4500 KL/day
- 4.2 The generation and disposal of the industrial effluent from the manufacturing process and other ancillary industrial operations shall be NIL.
- 4.3 The quantity of Sewage effluent from the factory shall not exceed 80KL/Day
- 4.4 The applicant shall provide adequate sewage treatment facilities in order to achieve the quality of the treated effluent.
- 4.5 Sewage shall be treated separately to conform to the following standards and utilized on land for irrigation / plantation.

Oituatia

GUJARAT POLLUTION CONTROL BOARD



PARYAVARAN BHAVAN

Sector-10-A, Gandhinagar-382 010

Phone: (079) 23226295 Fax : (079) 23232156

Website: www.gpcb.gov.in

80 KL/Day domestic sewage shall be treated separately in sewage Treatment Plant (STP) 4.6 to conform the following standards and treated sewage shall be utilized on land for irrigation/Plantation.

BOD (5 Days at 20°C)	Less than 20 mg/l
Total Suspended Solids (TSS)	Less than 30 mg/l
Residual Chlorine	Minimum 0.5 ppm

All efforts shall be made to remove colour& unpleasant odour as far as practicable.

- The final treated effluent confirming to the above standards shall be discharged on land for 4.7 irrigation plantation purpose within the premises only.
- 5 **CONDITIONS UNDER THE AIR ACT: -**

5.1 The following shall be used as fuel in D.G. Sets.

Sr. No.	Fuel	Quantity
1.	Diesel	12500 lit/day

The flue gas emission through stack attached to D.G. sets shall conform to the following 5.2 standards.

Sr. No.	Stack attached to	Stack height (m)	АРСМ	Parameter	Permissible limit
1	DG set* 3000 KVA 4 nos. in	11m		PM	150 mg/NM3
	phases	(for		SO2	100 ppm
2	DG set* 380 KVA 1 nps. in	each		NOX	50 ppm
	phases	DG)			
3	DG set* 40 KVA 1 nos. in				=
	phases				
4	DG set* 125 KVA 4 nos. in				
	phases				

^{*}It will be used only in case of failure of power supply.

There shall be no process emission from operation of I Jetty having facilities for Storage and 5.3 Distribution of Cargo handling.

5.4 The concentration of the following parameters in the ambient air within the premises of the

unit shall not exceed the limits specified hereunder.

Sr. No.	Parameters	Permissible Limit (microgram /m ³)				
	N. A.	Annual	24 Hours Average			
1.	Particulate Matter (PM ₁₀)	60	100			
2.	Particulate Matter (PM _{2.5})	40	60			
3. 💸	Oxides of Sulphur (SO _x)	50	80			
4.	Oxides of Nitrogen (NO _x)	40	80			

Clean Gujarat Green Gujarat

- Annual arithmetic mean of minimum 104 measurements in a year at a particular site taken twice a week 24 hourly at uniform intervals.
- 24 hourly or 08 hourly or 01 hourly monitored values, as applicable, shall be complied with 98% of the time in a year. 2% of the time, they may exceed the limits but not on two consecutive days of monitoring.
- 5.5 Unit shall operate industrial plant / air pollution control equipment very efficiently and continuously so that the gaseous emission always conforms to the standards specified as above.
- 5.6 The consent to operate the industrial plant shall lapse if at any time the parameters of the gaseous emission are not within the tolerance limits specified as above.
- 5.7 Unit shall provide portholes, ladder, platform etc at chimney(s) for monitoring the air emissions and the same shall be open for inspection to/and for use of Board's staff. The chimney(s) vents attached to various sources of emission shall be designed by numbers such as S-1, S-2, etc. and these shall be painted/ displayed to facilitate identification.
- Unit shall take adequate measures for control of noise levels from its own sources within the premises so as to maintain ambient air quality standards in respect of noise to less than 75 dB(a) during day time and 70 dB (A) during night time. Daytime is reckoned in between 6a.m. and 10 p.m. and nighttime is reckoned between 10 p.m. and 6 a.m.
- 6 AUTHORISATION FOR THE MANAGEMENT & HANDLING OF HAZARDOUS WASTES Form-2 (See role 3 (c) & 5 (5))

Form for grant of authorization for occupier or operator handling hazardous waste

- 6.1 Number of authorization: AWH-109820.
- 6.2 M/s. Adani Petronet (Dahej) Port Pvt Ltd is hereby granted an authorization to operate facility for Following hazardous wastes on the premises situated at AT &PO· LAKHIGAM-392130, TAL- VAGRA, DIST-BHARUCH.

Sr. No.	Type of Waste	Quantity	Category	Mode of disposal
1.	Sludge and filters contaminated with oil	10 MT/Year	I-3.3	Collection, storage, Transportation and Disposal by sent to approved CHWIF/ co-processing facility
2.	Used /Spent Oil	20 MT/Year	5.1	Collection, storage, transportation and disposal by utilized for lubrications of machine s & remaining selling to register refiners/re-processors

OUKNOED



GUJARAT POLLUTION CONTROL BOARD

PARYAVARAN BHAVAN

Sector-10-A, Gandhinagar-382 010

Phone : (079) 23226295 Fax : (079) 23232156

Website: www.gpcb.gov.in

3.	Wastes or residues containing Oil	10 MT/Year	I-5.2	Collection, storage, Transportation and Disposal by sent to approved CHWIF/co-processing facility
4.	Process wastes, residues & sludge(paint)	10 MT/Year	I-21.1	Collection, storage, Transportation and Disposal by sent to approved CHWIF/co-processing facility
5.	Empty barrels/containers/liners /contaminated with hazardous chemical/waste	10 MT/Year	l-33.1	Collection, Storage, Decontamination Transportation & disposal by selling to approved recyclers
6.	Contaminated cotton rags or other cleaning materials	10 MT/Year	I-33.2	Collection, storage, Transportation and Disposal by sent to approved CHWIF/co-processing facility

- 6.3 The authorization is granted to operate a facility for collection, storage, within the factory premises, transportation and ultimate disposal of Hazardous wastes as per mode of disposal mention in table above.
- 6.4 The authorization shall be in force for a period up to date 16/07/2025.
- 6.5 The authorization is subject to the conditions stated below and such other conditions as may be specified in the rules from time to time under the Environment (Protection) Act-1986.

7 TERMS AND CONDITIONS OF AUTHORISATION:

- 7.1 The authorised person shall comply with the provisions of the Environment (Protection) Act, 1986, and the rules made there under.
- 7.2 The authorisation or its renewal shall be produced for inspection at the request of an officer authorised by the Gujarat Pollution Control Board.
- 7.3 The person authorised shall not rent, lend, sell, transfer or otherwise transport the hazardous and other wastes except what is permitted through this authorisation.
- 7.4 Any unauthorised change in personnel, equipment or working conditions as mentioned in the application by the person authorised shall constitute a breach of his authorisation.
- 7.5 The person authorised shall implement Emergency Response Procedure (ERP) for which this authorisation is being granted considering all site specific possible scenarios such as spillages, leakages, fire etc. and their possible impacts and also carry out mock drill in this regard at regular interval of time;
- 7.6 The person authorised shall comply with the provisions outlined in the Central Pollution Control Board guidelines on "Implementing Liabilities for Environmental Damages due to Handling and Disposal of Hazardous Waste and Penalty"
- 7.7 It is the duty of the authorised person to take prior permission of the Gujarat Pollution Control Board to close down the facility.

Clean Gujarat Green Gujarat

- 7.8 The imported hazardous and other wastes shall be fully insured for transit as well as for any accidental occurrence and its clean-up operation.
- 7.9 The record of consumption and fate of the imported hazardous and other wastes shall be maintained.
- 7.10 The hazardous and other waste which gets generated during recycling or reuse or recovery or pre-processing or utilization of imported hazardous or other wastes shall be treated and disposed of as per specific conditions of authorization.
- 7.11 The importer or exporter shall bear the cost of import or export and mitigation of damages if, any.
- 7.12 An application for the renewal of an authorization shall be made as laid down under Hazardous & Other Wastes (Management and Transboundary Movement) Rules-2016.
- 7.13 Any other conditions for compliance as per the Guidelines issued by the Ministry of Environment, Forest and Climate Change or Central Pollution Control Board from time to time.
- 7.14 Annual return shall be filed by June 30th for the period ensuring 31st March of the year.
- 7.15 Unit shall have to display the relevant information with regard to hazardous waste as indicated in the Court's order in W.P. No. 657 of 1995 dated 14th October 2003.
- 7.16 Unit shall have to display on-line data outside the main factory gate with regard to and nature of hazardous chemicals being handled in the plant, including waste water and air emission and solid hazardous waste generated within the factory premises.
- 7.17 Unit shall have to manage used or spent oil; empty or discarded barrels / containers / liners contaminated with hazardous chemicals / wastes, process waste as per Hazardous & Other Wastes (Management and Transboundary Movement) Rules-2016, framed under the E(P)Act-1986 and shall apply Authorization for all applicable waste.

For and on behalf of GUJARAT POLLUTION CONTROL BOARD

(P.B. Patel)
Dy. ENVIRONMENT ENGINEER

Emara 40. 5178 dr. 10. 1171/20



CERTIFICATE OF APPROVAL

Issued by Indian Register Quality Systems (A Division of IRCLASS Systems and Solutions Private Limited)

This is to certify that the Quality Management Systems of

Organisation: Adani Petronet (Dahei) Port Pvt. Ltd.

Address: At Post Lakhigam,

> Near Dahei. Taluka-Vagra.

Dist. Bharuch - 392 130,

Gujarat, India

has been assessed and found conforming to the following requirement

Standard: ISO 9001:2015

> Scope: Providing Port Facilities for Receipt,

Storage and Handling of Solid Cargo

Certificate No.: IRQS/200100184

Original Certification Date: 07/03/2017

Current Date of Granting : 12/02/2020

Expiry Date 05/03/2023



Head IROS

This approval is subject to continued satisfactory maintenance of the Quality Management Systems of the organization to the above standard, which will be monitored by IRQS. The use of the Accreditation Mark Indicates accreditation with respect to activities covered by the certificate with accreditation no Co71. Condition Overleaf COA/IROS/RVA/CM5/Rev 00

Head Office: 52A, Adi Shankaracharya Marg, Opp. Powai Lake, Powai, Mumbai - 400 072, India.



CERTIFICATE OF APPROVAL

Issued by Indian Register Quality Systems
(A Division of IRCLASS Systems and Solutions Private Limited)

This is to certify that the Environmental Management Systems of

Organisation: Adani Petronet (Dahej) Port Pvt. Ltd.

Address: At Post Lakhigam,

Near Dahej,

Taluka-Vagra,

Dist. Bharuch - 392 130,

Gujarat, India

has been assessed and found conforming to the following requirement

Standard: ISO 14001:2015

Scope: Providing Port Facilities for Receipt,

Storage and Handling of Solid Cargo

Certificate No.: IRQS/200300185

Original Certification Date: 07/03/2017

Current Date of Granting : 12/02/2020

Expiry Date : 05/03/2023



Shashi Nath Mishra
Head IROS

This approval is subject to continued substaction ynaintenance of the Environmental Management Systems of the organization to the above standard, which will be monitored by IRQS. The use of the Accorditation Mark indicates accordination with request to activities covered by the certificate with accordination COPI. Condition Overleaf

60.041803/804/9049/904.004

Head Office: 52A, Adi Shankaracharya Marg, Opp.Powal Lake, Powal, Mumbai 400 072, India.



CERTIFICATE OF APPROVAL

Issued by Indian Register Quality Systems
(A Division of IRCLASS Systems and Solutions Private Limited)

This is to certify that the Occupational Health & Safety Management Systems of

Organisation: Adani Petronet (Dahej) Port Pvt. Ltd.

Address: At Post Lakhigam,

Near Dahej, Taluka-Vagra,

Dist. Bharuch - 392 130,

Gujarat, India

has been assessed and found conforming to the following requirement

Standard: ISO 45001:2018

Scope: Providing Port Facilities for Receipt,

Storage and Handling of Solid Cargo

Certificate No.: IRQS/200400186

Original Certification Date: 07/03/2017

(Unaccredited)

Current Date of Granting : 12/02/2020

Expiry Date : 05/03/2023



Shashi Nath Mishra Head IRQS

This approval is subject to continued satisfactory maintenance of the Occupational Health and Safety Management Systems of the Organization to the above standard, which will be monitored by IRQS. The use of the Accreditation Mark indicates accreditation with respect to activities covered by the certificate with accreditation no.OHSMS 007. Condition Overleaf COA/IRQS/NABCB/OHSMS/Rev 00

Head Office: 52A, Adi Shankaracharya Marg, Opp. Powai Lake, Powai, Mumbai - 400 072, India.

LIBEROASSURANCE

Certificate



This is to certify that the **Energy Management System** of:

Adani Petronet (Dahej) Port Private Limited



Ports and Logistics

At Post Lakhigam, Near Dahej, Taluka-Vagra, District - Bharuch - 392130, Gujarat, India

Has been assessed and registered under the certification and inspection scheme of LiberoAssurance for the following international standards:

ISO 50001:2018

The management system is applicable to:

Providing Port Facilities for Receipt, Storage and Handling of Solid Cargo

Issued	21/11/2019	at	PIRAEUS, GREECE
	(Date of issue)		(Place of issue of certificate)
Expiry	03/11/2022		
_	(Expiration date)		

For the Issuing Organisation Efthimios Liberopoulos





This certificate is valid subject to satisfactory completion of annual audits.

Certificate ID: IN0517300919501-3

Please Check Validity of this Certificate at: https://liberoassurance.org/verification/

LiberoAssurance Contact Details

8 The Green, Suite A Dover, DE 19901 USA | Email: pr@liberoservices.org | Website: www.liberoassurance.org



भारत सरकार Government of India वाणिज्य और उद्योग मंत्रालय

Ministry of Commerce & Industry पेट्रोलियम तथा विस्फोटक सुरक्षा संगठन (पैसो) Petroleum & Explosives Safety Organisation (PESO) आंठवी मंजिल, यश कमल बिल्डींग, सयाजी गंज वडोदरा - 390020 8th Floor, Yash Kamal Building, Sayajiguni,

Vadodara - 390020

E-mail: dyccebaroda@explosives.gov.in

Phone/Fax No: 0265 - 2225159

दिनांक /Dated : **05/02/2020**

संख्या /No.: P/WC/GJ/14/3668 (P221616)

सेवा में /To,

M/s. M/S ADANI PETRONET (DAHEJ) PORT PVT LTD, B-8, GREEN PARK SOCIETY,

BEHIND POLYTECHNIC COLLEGE,

Bharuch,

District: BHARUCH, State: Gujarat PIN: 392130

विषय Plot No, SURVEY NO.580, NA, AT-LAKHIGAM, TAL-VAGRA, Taluka: Vagra, District: BHARUCH, State:

/Sub : Gujarat, PIN: 999999 में स्थित विद्यमान पेट्रोलियम वर्ग B Consumer Pump की अनुज्ञप्ति संख्या P/WC/GJ/14/3668

(P221616) - नवीकरण के संदर्भ में ।

Existing Petroleum Class B Consumer Pump at Plot No, SURVEY NO.580, NA, AT-LAKHIGAM, TAL-VAGRA, Taluka: Vagra, District: BHARUCH, State: Gujarat, PIN: 999999 - Licence No. P/WC/GJ/14/3668

(P221616) - Reg Renewal of Licence.

महोदय /Sir(s),

कृपया आपके उपर्युक्त विषय से संबंधित पत्र संख्या - दिनांक 25/11/2019 का संदर्भ ग्रहण करें।

Please refer to your letter No. - dated 25/11/2019 on the subject.

अनुज्ञप्ति सं P/WC/GJ/14/3668 (P221616) दिनांक 04/08/2017 दिनांक 31/12/2022 तक नवीनीकृत कर लौटाई जा रही हैं । Licence No. P/WC/GJ/14/3668 (P221616) dated 04/08/2017 is returned herewith duly renewed upto 31/12/2022

कृपया पेट्रोलियम नियम,2002 के अधीन बनाए गए नियम 148 में दी गई प्रक्रिया का कडाई से पालन करें। अनुज्ञप्ति के नवीकरण हेतु समस्त दस्तावेजों को दिनांक **31/12/2022** या उससे पहले इस कार्यालय में प्रस्तुत करें।

Please follow the procedure strictly as laid down in rule 148 of the Petroleum Rules, 2002 and submit complete documents for the Renewal of the licence so as to reach this office on or before **31/12/2022**.

कृपया पावती दें । Please acknowledge the receipt.

भवदीय /Yours faithfully,

(() (Mohanlal Jana))

Dy. Controller of Explosives कृते उप मुख्य विस्फोटक नियंत्रक For Dy. Chief Controller of Explosives वडोढरा/Vadodara (अधिक जानकारी जैसे आवेदन की स्थिति, शुल्क तथा अन्य विवरण के लिए हमारी वेबसाइट : http://peso.gov.in देखें) (For more information regarding status, fees and other details please visit our website: http://peso.gov.in) Note:-This is system generated document does not require signature.

Disclaimer: This page gives the latest action taken by this organization on your application. This page is made available for the information of concerned applicant/licensee only. For documentary purposes, only the original documents issued under the seal and signature of the respective offices of Petroleum & Explosives Safety Organization shall be valid. All efforts have been made to secure this information. However, PESO will not be responsible for any misuse of the information by unauthorized persons including the hackers.

Om Prakash Yadav

From: Om Prakash Yadav

Sent: Thursday, April 23, 2020 5:00 PM

To: rowz.bpl-mef@nic.in

Cc: Kaushal Singh; Harsh Yadav; bharuchgpcb@yahoo.com; brnaidu.cpcb@nic.in;

chairman-gpcb@gujarat.gov.in; gpcb-bha@gujarat.gov.in; mefcc.ia3@gmail.com;

monitoring-ec@nic.in; Manoj Katar; Shalin Shah

Subject: Letter regarding intimation of disruption of environment monitoring by NABL and

MoEFCC approved agency due to COVID-19 Pandemic

Attachments: RO_MoEFCC Letter- COVID-19.pdf

Dear Sir,

With reference to the above subject matter, we hereby inform that the monitoring of various environment attributes such as Ambient Air Quality, Ambient Noise level, Groundwater, DG stack emission, sea sediment and marine water etc. Through a NABL accredited monitoring agency got disrupted due to the pandemic situation of COVID 19 from 27rd March, 2020. The engaged agency is not able to continue the service of environment monitoring due to declaration of lock down by Government Authorities.

The environment monitoring will be resumed once the situation improves and in line to Government directives. Please find attached herewith a letter for the same

Thanks with regards

Om Prakash Yadav

Executive – EHS Adani Petronet (Dahej) Port Pvt Ltd

Mob +91 6357160022| Off Ext. - 51085 | omprakash.yadav@adani.com | www.adaniports.com

At & PO Lakhigam, Taluka Vagra, Via Dahej, Bharuch 392 130, Gujarat, India